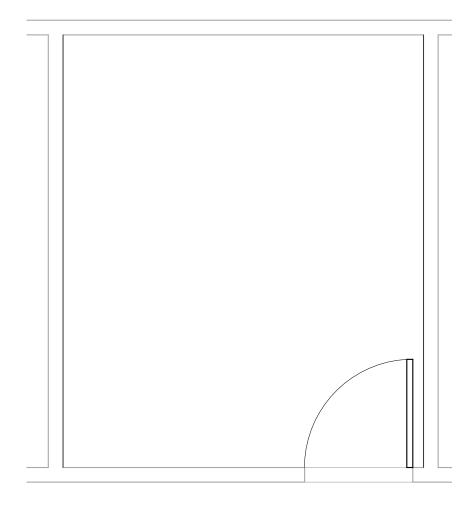
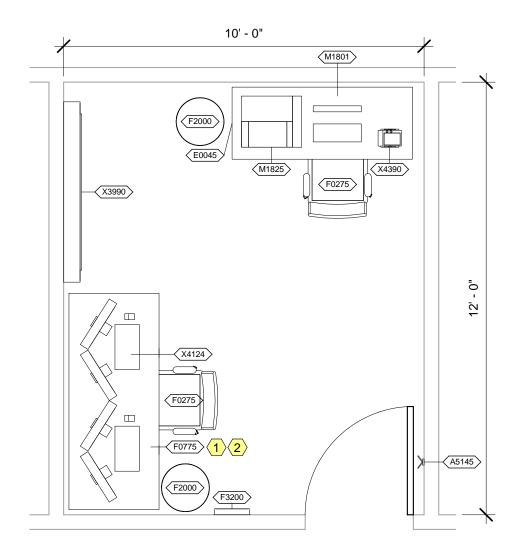


Room Description: XRAY Viewing/Consultation Area (XVC01)	NSF : 120	XVC01		
Sheet Description: Room/Equipment Isometric	Scale:	Sheet 1	of 5	



XVC01 - CEILING MOUNTED EQUIPMENT PLAN


Room Description: XRAY Viewing/Consultation Area (XVC01)	NSF : 120	XVC	'C01		
Sheet Description: Ceiling Mounted Equipment Plan	Scale: 3/8" = 1'-0"	Sheet 2	of 5		

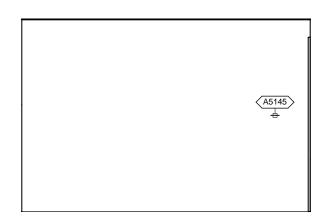


XVC01 - NOTES

- 1 For GME or main Radiology, consider more ergonomic viewing station.
- 2 If viewing is to include mammography, use 5 megapixel monitors.

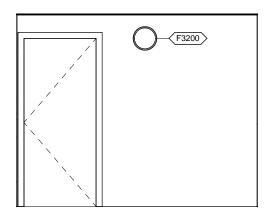
Room Description: XRAY Viewing/Consultation Area (XVC01)	NSF : 120	XVC01		
Sheet Description: Equipment Plan	Scale: 3/8" = 1'-0"	Sheet 3	of 5	



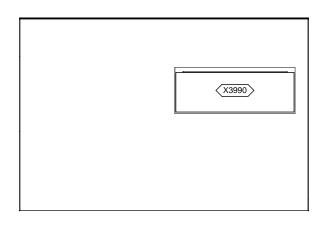


XVC01 - NORTH ELEVATION

XVC01 - EAST ELEVATION



XVC01 - SOUTH ELEVATION



XVC01 - WEST ELEVATION

Room Description: XRAY Viewing/Consultation Area (XVC01)	NSF : 120	ISF : 120 XVC01		
Sheet Description: Interior Room Elevations	Scale: 1/4" = 1'-0"	Sheet 4	of 5	

XVC01 - EQUIPMENT SCHEDULE

				Logis	tics				Utili	ties		
JSN	Nomenclature	Qty LF	AR	NA	AF	VA	1	2	3	4	5	6
A5145	Hook, Garment, Double, SS, Surface Mounted	1	Α	Α	Α	Α	-	-	-	-	-	-
E0045	Workcenter, Computer, Free Standing, 60" W	1	С	С	С	С	-	-	-	-	-	-
F0275	Chair, Swivel, High Back	2	С	С	С	С	-	-	-	-	-	-
F0775	Table, Work, 2 Drawer	1	С	С	С	С	-	-	-	-	-	-
F2000	Basket, Wastepaper, Round, Metal	2	С	С	С	С	-	-	-	-	-	-
F3200	Clock, Battery, 12" Diameter	1	С	С	С	С	-	-	-	-	-	-
M1801	Computer, Microprocessing, w/Flat Panel Monitor	1	С	С	С	С	-	Α	-	-	-	-
M1825	Printer, Computer	1	С	С	С	С	-	Α	-	-	-	-
X3990	Illuminator, Film, 4 Panels, Wall Mounted	1	С	С	С	С	-	Α	-	-	-	-
X4124	Console, PACS, Remote View, 2k X 2k, 4 Monitors	1	F	F	F	F	-	Α	_	-	-	-
X4390	Viewer, Spot, High Intensity	1	С	С	С	С	-	Α	-	-	-	-

Room Description: XRAY Viewing/Consultation Area (XVC01)	NSF : 120	XVC01		
Sheet Description: Equipment Schedule	Scale:	Sheet 5	of 5	