

Department of Defense MANUAL

NUMBER 6055.09-M, Volume 1 February 29, 2008 Administratively Reissued August 4, 2010 Incorporating Change 1, March 12, 2012

USD(AT&L)

SUBJECT: DoD Ammunition and Explosives Safety Standards: General Explosives Safety

Information and Requirements

References: See Enclosure 1

V1.1. PURPOSE

- V1.1.1. <u>Manual</u>. This Manual is composed of several volumes, each containing its own purpose, and administratively reissues DoD 6055.09-STD (Reference (a)). The purpose of the overall Manual, in accordance with the authority in DoD Directives 5134.01 and 6055.9E (References (b) and (c)), is to establish explosives safety standards (hereafter referred to as "standards") for the Department of Defense.
- V1.1.1.1. These standards are designed to manage risks associated with DoD-titled ammunition and explosives (AE) by providing protection criteria to minimize serious injury, loss of life, and damage to property.
- V1.1.1.2. Due to the size and complexity of this Manual, alternate paragraph numbering has been approved for use throughout. The initial numeric set (V#) refers to the volume number within the Manual; the second set (E#) refers to the enclosure number; and subsequent numbers refer to the section, paragraph, and subparagraph numbers. If there is no E#, the reference is to a section above the signature of the volume.
- V1.1.2. <u>Volume</u>. This Volume provides general explosives safety information and requirements.

V1.2. APPLICABILITY. This Volume:

V1.2.1. Applies to:

V1.2.1.1. OSD, the Military Departments, the Office of the Chairman of the Joint Chiefs of Staff and the Joint Staff, the Combatant Commands, the Office of the Inspector General of the

Department of Defense, the Defense Agencies, the DoD Field Activities, and all other organizational entities within the Department of Defense (hereafter referred to collectively as the "DoD Components").

- V1.2.1.2. DoD-titled AE wherever it is located.
- V1.2.1.3. DoD personnel and property when potentially endangered by known host-nation or off-installation AE hazards.
 - V1.2.1.4. DoD facilities siting and construction, except as indicated in paragraph V1.2.2.
- V1.2.1.5. The evaluation of non-DoD explosives siting submissions on DoD installations (see section V4.E5.21.).
- V1.2.2. Provided the documentation requirements of paragraph V1.E2.3.5. are met, does not apply to:
- V1.2.2.1. Existing facilities, or those approved for construction under then-current editions of these standards. This exception applies for the balance of the useful lives of such facilities provided:
 - V1.2.2.1.1. The facility continues to be used for its intended purpose.
 - V1.2.2.1.2. The explosives safety hazards are not increased.
 - V1.2.2.1.3. Redesign or modification is not practicable.
- V1.2.2.1.4. The quantity of AE cannot be reduced for reasons of operational necessity.
- V1.2.2.2. Those planned facilities that do not meet these standards, but have been certified by the Heads of the DoD Components (see section V1.E3.4.) as essential for operational or other compelling reasons.
- V1.2.2.3. Other situations that, upon analysis by the Heads of the DoD Components and the Department of Defense Explosives Safety Board (DDESB), are determined to provide the required degree of safety through use of protective construction or other specialized safety features.

V1.3. DEFINITIONS

- V1.3.1. Abbreviations and Acronyms. See Glossary.
- V1.3.2. Terms. See Volume 8 of this Manual.

- V1.4. <u>POLICY</u>. As established in Reference (c) and consistent with peacetime, contingency, or wartime operational requirements and corresponding DoD military munitions requirements from the broadest and most fundamental explosives safety management perspective, it is DoD policy to:
- V1.4.1. Provide the maximum possible protection to people and property from the potential damaging effects of DoD military munitions (explosive and chemical). Applying the standards herein provides only the minimum protection criteria for personnel and property, and greater protection should always be provided when practicable.
- V1.4.2. Minimize exposures consistent with safe and efficient operations (i.e., expose the minimum number of people for the minimum time to the minimum amount of explosives or chemical agents (CAs)).
- V1.5. RESPONSIBILITIES. See Enclosure 2.
- V1.6. <u>PROCEDURES</u>. See Enclosures 3 through 11. Criteria provided in this Manual are given in English units (e.g., foot or feet (ft), pounds (lbs), pounds per square inch (psi)), with metric equivalents shown in brackets (e.g., meters (m), kilograms (kg), kilopascals (kPa)).
- V1.7. <u>RELEASABILITY</u>. UNLIMITED. This Volume is approved for public release and is available on the Internet from the DoD Issuances Website at http://www.dtic.mil/whs/directives.
- V1.8. <u>EFFECTIVE DATE</u>. This Volume is effective upon its publication to the DoD Issuances Website.

Enclosures

- 1. References
- 2. Responsibilities
- 3. Deviations
- 4. Accident Notification and Reporting Requirements
- 5. Required Explosives Safety Submissions
- 6. Hazard Classification, Storage and Compatibility Principles, and Mixing Rules
- 7. QD, Determining NEWQD, and QD Principles, Measurements, and Calculations
- 8. Reaction Effects
- 9. Personnel Protection
- 10. Hazard Identification for Firefighting and Emergency Planning
- 11. Termination of Use of Facilities for Storing AE

Glossary

TABLE OF CONTENTS

ENCLOSURE 1: REFERENCES	7
ENCLOSURE 2: RESPONSIBILITIES	8
UNDER SECRETARY OF DEFENSE FOR ACQUISITION, TECHNOLOGY, AND	
LOGISTICS (USD(AT&L))CHAIRMAN, DDESB	
HEADS OF THE DoD COMPONENTS	8
TIEZADO OT TITE DOD COMI OTVERVIO	
ENCLOSURE 3: DEVIATIONS	9
GENERAL	
WAIVERS	
EXEMPTIONS	
SECRETARIAL EXEMPTIONS OR CERTIFICATIONS	
REPORT CONTROL SYMBOL (RCS) DD-AT&L(AR)1643	10
ENGLOCURE 4 A CORENT NOTIFICATION AND REPORTING REQUIREMENTS	7 11
ENCLOSURE 4: ACCIDENT NOTIFICATION AND REPORTING REQUIREMENTS	511
SCOPE	11
SECURITY CLASSIFICATION	
ACCIDENT NOTIFICATION REQUIREMENTS	
ACCIDENT REPORTS	
CA ACCIDENTS	
ENCLOSURE 5: REQUIRED EXPLOSIVES SAFETY SUBMISSIONS	16
SITE AND GENERAL CONSTRUCTION PLANS REVIEW	
SITE PLANS NOT REQUIRED	18
ENCLOSURE 6: HAZARD CLASSIFICATION, STORAGE AND COMPATIBILITY	
PRINCIPLES, AND MIXING RULES	20
HAZARD OLAGGIEIGATION	20
HAZARD CLASSIFICATION	
DoD HAZARD CLASSIFICATION SYSTEMSTORAGE AND COMPATIBILITY PRINCIPLES	
MIXED CG STORAGE	
MIXED COSTORAGE	4
ENCLOSURE 7: QD, DETERMINING NEWQD, AND QD PRINCIPLES,	
MEASUREMENTS, AND CALCULATIONS	2.7
GENERAL	27
DETERMINING THE QUANTITY OF EXPLOSIVES	27

QD PRINCIPLES	29
QD MEASUREMENTS	30
QD CALCULATIONS	31
ENCLOSURE 8: REACTION EFFECTS	32
INTRODUCTION	32
HD 1.1 EFFECTS	
HD 1.2 EFFECTS	
HD 1.3 EFFECTS	445
HD 1.4 EFFECTS	4 5 6
HD 1.5 EFFECTS	
HD 1.6 EFFECTS	
ENCLOSURE 9: PERSONNEL PROTECTION	4 6 8
SCOPE AND APPLICATION	4 6 8
RISK ASSESSMENT	
PERMISSIBLE EXPOSURES	
PROTECTIVE MEASURES	
QRA	
ENCLOSURE 10: HAZARD IDENTIFICATION FOR FIREFIGHTING AND EMERGENCY PLANNING	4 9 51
SCOPE AND APPLICATION	4 9 51
FIRE DIVISIONS	4 9 51
FIRE DIVISION SYMBOLS	5 0 2
CA AND CHEMICAL MUNITION HAZARD SYMBOLS	5 0 2
FIREFIGHTING MEASURES	
EMERGENCY PLANNING	58 60
ENCLOSURE 11: TERMINATION OF USE OF FACILITIES FOR STORING AE	59 61
GLOSSARY	6 <mark>02</mark>
ABBREVIATIONS AND ACRONYMS	6 <mark>02</mark>
TABLES	
	_
V1.E6.T1. Storage Compatibility Mixing Chart	26
V1.E8.T42. Expected Peak Incident Pressures from HD 1.1 Events	
V1.E8.T23. Probability of Window Breakage from Incident Pressure	
V1.E8.T34. General Blast Effects on Personnel – Eardrum Rupture	
V1.E8.T45. General Blast Effects on Personnel – Lung Damage	
V1.E8.T56. General Blast Effects on Personnel – Lethality Due to Lung Rupture V1.E10.T47. Fire Divisions	3+8 4 9 51
v 1 1/13/ 1 */ / 1 10/ 1/17/18/00/18	+7) 1

V1.E10.1 28 . Fire Division Symbols	⊃₩∠
V1.E10.T39. CG and Chemical Hazard Symbols Required for Storage of Chemical	
Ammunition and Substances	546
V1.E10.T410. Emergency Withdrawal Distances for Nonessential Personnel	5 <mark>79</mark>
FIGURES	
V1.E7.F1. Examples for Rounding of QD Calculations	31
V1.E10.F42. Fire Division Symbols	543
V1.E10.F23. Chemical Hazard Symbols	
V1.E10.F34. Supplemental Chemical Hazard Symbols	

REFERENCES

- (a) DoD 6055.09-STD, "DoD Ammunition and Explosives Safety Standards," February 29, 2008 (hereby cancelled)
- (b) DoD Directive 5134.01, Under Secretary of Defense for Acquisition, Technology, and Logistics (USD(AT&L))," December 9, 2005
- (c) DoD Directive 6055.9E, "Explosives Safety Management and the DoD Explosives Safety Board," August 19, 2005
- (d) DoD 8910.1-M, "Department of Defense Procedures for Management of Information Requirements," June 30, 1998
- (e) DoD Instruction 6055.07, "Accident Investigation, Reporting, and Record Keeping," October 3, 2000
- (f) DoD 5400.11-R, "Department of Defense Privacy Program," May 14, 2007
- (g) Unified Facilities Criteria UFC 3-340-02, "Structures to Resist the Effects of Accidental Explosions," December 5, 2008¹
- (h) Army Technical Bulletin 700-2, Naval Sea Systems Command Instruction 8020.8B, Technical Order 11A-1-47, Defense Logistics Agency Regulation 8220.1, "Department of Defense Ammunition and Explosives Hazard Classification Procedures," January 5, 1998
- (i) Parts 171-177 of title 49, Code of Federal Regulations
- (j) ST/SG/AC.10/1/Revision 16, "Recommendations on the Transport of Dangerous Goods, Model Regulations, Volumes I and II," Sixteenth Revised Edition, 2008²
- (k) Department of Defense Explosives Safety Board, Technical Paper 17, "DDESB Blast Effects Computer Version 6 User's Manual and Documentation," March 10, 2005³
- (l) Military Standard MIL-STD-398, "Shields, Operational for Ammunition Operations, Criteria for Design of and Tests for Acceptance," November 5, 1976⁴
- (m) Military Standard MIL-STD-1474D, "Noise Limits," February 12, 1997⁵
- (n) Federal Standard 595C, "Colors Used in Government Procurement," December 15, 1989⁶
- (o) Sections 11001-11022 of title 42, United States Code

.

¹ Available at http://www.wbdg.org/ccb/DOD/UFC/ufc_3_340_02.pdf.

² Available at http://www.unece.org/trans/danger/publi/unrec/mr pubdet.html.

³ Available from DDESB, Room 856C, Hoffman Building I, 2461 Eisenhower Avenue, Alexandria, VA 22331-0600; Phone: 703-325-0891; Fax: 703-325-6227; http://www.ddesb.pentagon.mil/techpapers.html.

⁴ Available at http://www.everyspec.com/MIL-STD/MIL-STD+%280300+-+0499%29/MIL-STD-398_3925/.

⁵ Available from Defense Automated Printing, 700 Robbins Avenue, Philadelphia, PA 19111; Phone: 215-697-2179; http://www.acq.osd.mil/atptf/policy/documents/MILSTD1474D.pdf.

⁶ Available at https://assist.daps.dla.mil.

RESPONSIBILITIES

- V1.E2.1. <u>UNDER SECRETARY OF DEFENSE FOR ACQUISITION, TECHNOLOGY, AND LOGISTICS (USD(AT&L))</u>. The USD(AT&L) shall provide overall policy guidance for the DoD Explosives Safety Management Program.
- V1.E2.2. <u>CHAIRMAN, DDESB</u>. The Chairman, DDESB, shall report to the Deputy Under Secretary of Defense for Installations and Environment (DUSD(I&E)) and, on behalf of the USD(AT&L) and the DUSD(I&E), shall collaborate with the Military Service-appointed voting DDESB members to maintain explosives safety standards.
- V1.E2.3. HEADS OF THE DoD COMPONENTS. The Heads of the DoD Components shall:
 - V1.E2.3.1. Implement these DoD explosives safety standards.
- V1.E2.3.2. Comply with applicable Federal and State laws and regulations. Where this Volume conflicts with such laws and regulations, ensure the safety of DoD personnel and the public while complying and notify the Chairman, DDESB, through the Component's board member, of the conflict. These standards are not intended to be so rigid as to prevent the DoD Components from accomplishing their assigned missions.
- V1.E2.3.3. Issue DoD Component guidance that implements these standards and provides DoD Component unique requirements.
- V1.E2.3.4. Send a copy of any implementing and supplementary guidance to these standards to the Chairman, DDESB.
- V1.E2.3.5. Document the exceptions described in paragraph V1.2.2. in permanent records. These records must include:
- V1.E2.3.5.1. The effective date the applicable DoD explosives safety standards were first published.
- V1.E2.3.5.2. The date the deviant facility was either approved, from an explosives safety viewpoint, for use or was first used in a manner deviating from the standard.

DEVIATIONS

- V1.E3.1. <u>GENERAL</u>. When strategic or compelling operational requirements necessitate deviation from these standards, the DoD Components shall:
 - V1.E3.1.1. Acknowledge and accept the added risk to personnel or property.
- V1.E3.1.2. Document both the risk and methods used to reduce it to an acceptable level in relation to the operational requirements. A quantitative risk assessment (QRA) (see V6.E5. of this Manual) may be used.
- V1.E3.2. <u>WAIVERS</u>. A waiver is a written authority that permits temporary deviation from these standards for strategic or compelling operational requirements. Generally, it is granted for a period not to exceed 5 years pending termination of the waiver or correction of the waived conditions. Exceptional situations may require a waiver to be reissued to allow either completion of the operation requiring the waiver or time for completion of the corrective action. In such cases, the next higher approval authority shall reissue the waiver; the exception is when the Head of the DoD Component or the responsible Combatant Commander has issued the waiver. Waivers shall be reviewed for applicability and currency at intervals not to exceed 2 years. Waivers may be granted by the official with both:
 - V1.E3.2.1. The assigned responsibilities consistent with the level of risk.
- V1.E3.2.2. The authority to control the resources required to accomplish the corrective action.
- V1.E3.3. <u>EXEMPTIONS</u>. An exemption is a written authority that permits long-term noncompliance with these standards for strategic or compelling operational requirements. Exemptions shall be reviewed for applicability and currency at intervals not to exceed 5 years. Exemptions may be granted by law, Congressional action, and the official assigned responsibilities consistent with the level of risk.
- V1.E3.4. <u>SECRETARIAL EXEMPTIONS OR CERTIFICATIONS</u>. A Secretarial Exemption or Certification is a written authority granted by a Secretary of a Military Department to deviate from the requirements of these standards to allow the construction of new potential explosion sites (PESs) or exposed sites (ESs). To validate the strategic or compelling operational requirements and ensure the identification of risks and exposures, these exemptions or certifications shall be reviewed at intervals not to exceed 5 years.

- V1.E3.5. <u>REPORT CONTROL SYMBOL (RCS) DD-AT&L(AR)1643</u>. See DoD 8910.1-M (Reference (d)). When the DDESB requests information on exemptions and waivers, the DoD Components shall provide the following, as applicable:
 - V1.E3.5.1. Identification number (DoD Component-derived).
- V1.E3.5.2. Classification (waiver or exemption), approval authority's title, and date of approval, expiration, or cancellation, as applicable.
 - V1.E3.5.3. Location.
 - V1.E3.5.4. Condition waived or exempted.
- V1.E3.5.5. Net explosive weight (NEW) or net explosive weight for quantity-distance (NEWQD) by hazard division (HD) at a PES.
- V1.E3.5.6. Distance from the PES to any ES and a brief description of the ES to include: type, estimated value of any property involved, and location of the property (e.g., on or off installation).
 - V1.E3.5.7. Estimated number of DoD and non-DoD personnel located at the ES.
- V1.E3.5.8. Calculated hazard distances (see the definition of "public access exclusion distance" in Volume 8 of this Manual), as applicable.
 - V1.E3.5.9. Planned corrective action, to include the expected completion date.
 - V1.E3.5.9.1. Estimated cost to correct.
 - V1.E3.5.9.2. Military construction project number, if assigned.

ACCIDENT NOTIFICATION AND REPORTING REQUIREMENTS

V1.E4.1. <u>SCOPE</u>

- V1.E4.1.1. Enclosure 5 to DoD Instruction 6055.07 (Reference (e)) identifies the accidents that shall be reported to the DDESB. Accident notifications and reports shall be prepared in accordance with (IAW) implementing regulations to Reference (e). This reporting requirement has been assigned RCS DD-AT&L(AR)1020 IAW Reference (d).
- V1.E4.1.2. This enclosure sets forth the minimum data that shall be included in accident notifications and reports submitted to the DDESB. Submit any missing data in subsequent reports.
- V1.E4.1.3. Accidents reported to the DDESB need not be reported separately to the Assistant Deputy Under Secretary of Defense for Environment, Safety, and Occupational Health under the special reporting requirements of Enclosure 3 to Reference (e).
- V1.E4.1.4. Regardless of format, accident notifications and reports that are prepared in compliance with DoD Component criteria may be used to satisfy these requirements when they contain similar data.
- V1.E4.1.5. All accident notifications, reports, and data submitted pursuant to this enclosure shall be reviewed by the cognizant claims officer prior to submittal to ensure the notification or report does not contain unsupported admissions or speculation that could cause harm to the Government.
- V1.E4.1.6. These notice and reporting requirements are in addition to, and not in place of, those required by applicable Federal, State, interstate, and local laws and regulations.
- V1.E4.1.7. All information accumulated pursuant to this enclosure will be collected, maintained, and utilized in compliance with DoD 5400.11-R (Reference (f)).
- V1.E4.2. <u>SECURITY CLASSIFICATION</u>. Accident notifications and reports should be unclassified when possible to ease dissemination of safety information to the DoD Components, industry, and friendly governments.
- V1.E4.3. <u>ACCIDENT NOTIFICATION REQUIREMENTS</u>. The DoD Components shall provide the following data as soon as practical:
 - V1.E4.3.1. Name and location of the reporting activity.

- V1.E4.3.2. Location of accident (activity, city, installation, building number or designation, road names, or similar information).
- V1.E4.3.3. Item nomenclature or description (e.g., mark, model, Federal supply class, national identification number, DoD identification code, Navy ammunition logistic code, or ammonium nitrate/fuel oil).
 - V1.E4.3.4. Quantity involved (number of items and NEWQD).
 - V1.E4.3.5. Day, date, and local time of initial significant event and when discovered.
 - V1.E4.3.6. Narrative of the event (include type of operation involved).
 - V1.E4.3.7. Number of fatalities (military, DoD civilian, or other civilian).
 - V1.E4.3.8. Number of persons injured (military, DoD civilian, or other civilian).
 - V1.E4.3.9. Description of material damage (Government or nongovernment).
- V1.E4.3.10. Immediate action taken or planned (corrective, investigative, or explosive ordnance disposal assistance).
 - V1.E4.3.11. Details of any CA hazard or contamination, if applicable.
 - V1.E4.3.12. Description of news media attention.
- V1.E4.4. <u>ACCIDENT REPORTS</u>. In addition to the accident notification data, when accident investigations are concluded, the following accident reporting data, as applicable, shall be provided to the DDESB. CA accidents shall also require the inclusion of the data specified in section V1.E4.5.
- V1.E4.4.1. <u>Event Circumstances</u>. Type of operation or transportation mode engaged in at time of the accident. Include reference to applicable standard operating procedure (SOP) or regulatory document.
 - V1.E4.4.1.1. Description of accident.
- V1.E4.4.1.2. Quantity, type, lot number, configuration, and packaging of AE or CAs involved in the accident.
 - V1.E4.4.1.3. Type of reaction or reactions.
- V1.E4.4.1.3.1. Single reaction, such as detonation, deflagration, fire, release, or activation.

- V1.E4.4.1.3.2. Multiple reaction, such as detonation and fire.
- V1.E4.4.1.3.3. Communication of reactions, such as fire-caused fire, fire-caused detonation, and detonation-caused detonation, and the time between events.
 - V1.E4.4.1.4. Possible or suspected causes.
- V1.E4.4.2. <u>Event Effects</u>. A copy of aerial and ground photographs taken of the accident site shall be submitted to the DDESB as soon as possible after the occurrence. When applicable, include photographs (color, whenever possible), maps, charts, and overlays, showing or listing the following data:
- V1.E4.4.2.1. Number of persons killed or injured (military, DoD civilian, or other civilian). Indicate cause of fatalities and injuries, and location of affected persons with respect to the accident origin.
 - V1.E4.4.2.2. Property damage at the accident origin (Government or nongovernment).
 - V1.E4.4.2.3. Area containing property with complete destruction.
 - V1.E4.4.2.4. Area containing property damage beyond economical repair.
 - V1.E4.4.2.5. Area containing repairable property damage.
- V1.E4.4.2.6. Radii of glass breakage. When possible, include type and dimensions of glass broken at farthest point.
 - V1.E4.4.2.7. Locations and dimensions of craters.
- V1.E4.4.2.8. When direct propagation has occurred, identify distances from the accident origin and whether propagation resulted from blast, fragments, or firebrands.
 - V1.E4.4.2.9. Approximate number, size, and location of hazardous fragments and debris.
 - V1.E4.4.2.10. Effect on production, operation, mission, or other activity.
- V1.E4.4.3. <u>Factors Contributing to or Limiting Event Effects</u>. When applicable, describe the influence of the following factors on the accident:
- V1.E4.4.3.1. Environmental and meteorological conditions (e.g., lightning, cloud cover, wind direction and velocity, temperature, relative humidity, electromagnetic radiation, and electrostatic buildup or discharge).
 - V1.E4.4.3.2. Topography (e.g., hills, forests, and lakes).

- V1.E4.4.3.3. Structural features at the accident origin (e.g., exterior and interior walls and bulkheads, roofs and overheads, doors and hatches, cells or magazines, earth cover, and barricades).
- V1.E4.4.3.4. Safety features, other than structural, at the accident origin (e.g., remote controls, sprinkler or deluge systems, detectors, alarms, blast traps, and suppressive shielding).
- V1.E4.4.4. <u>Structures</u>. When applicable, provide position, orientation, and type of construction of all structures, damaged or not, located within the maximum radius of damage or the applicable quantity-distance (QD), whichever is greater.
- V1.E4.4.5. <u>Vessels, Vehicles, and Mobile Equipment</u>. When applicable, provide their location within the maximum radius of damage, or the applicable QD requirement, whichever is greater.
- V1.E4.4.6. <u>Personnel</u>. When applicable, provide their location within the maximum radius of damage, or the applicable QD requirements, whichever is greater.
- V1.E4.4.7. <u>AE and CAs</u>. When applicable, provide the location, type, configuration, and amounts of AE and CAs in adjacent locations, and describe the protection provided by structures at adjacent locations. This information is required out to the maximum radius of damage to any AE or CAs, or the applicable intermagazine distance (IMD) or intraline distance (ILD) requirements, whichever is greater.
- V1.E4.4.8. <u>Prevention of Future Accidents</u>. Provide to the DDESB any supporting analyses, conclusions as to the cause(s) of the accident, and recommendations to prevent future accidents of a similar nature.
- V1.E4.5. <u>CA ACCIDENTS</u>. In addition to the data required by section V1.E4.4. for AE accidents, each CA accident report shall contain the following information:
 - V1.E4.5.1. Personnel
 - V1.E4.5.1.1. CA safety training received.
 - V1.E4.5.1.2. The availability, type, and use of protective equipment.
- V1.E4.5.1.3. A description of the emergency measures taken or performed at the scene of the accident.
 - V1.E4.5.1.4. A summary of applicable medical data.
- V1.E4.5.1.5. A diagram showing locations where injuries occurred and indicating the distance and direction from the agent source.

- V1.E4.5.2. <u>Accident Area</u>. In addition to the environmental and meteorological data required at the accident site by subparagraph V1.E4.4.3.1., provide the following:
 - V1.E4.5.2.1. Facility filter types and the facility ventilation and air turnover rates.
- V1.E4.5.2.2. Rate and manner of agent release and any other data used to determine the downwind hazard.
 - V1.E4.5.2.3. Status and disposition of any CAs remaining at the accident site.
 - V1.E4.5.2.4. Details of any remaining CA hazard and contamination, if applicable.

REQUIRED EXPLOSIVES SAFETY SUBMISSIONS

V1.E5.1. <u>SITE AND GENERAL CONSTRUCTION PLANS REVIEW</u>

- V1.E5.1.1. <u>Submission of Plans</u>. The following site and general construction plans shall be submitted to the DDESB for review and approval:
 - V1.E5.1.1.1. New construction of:
 - V1.E5.1.1.1.1. AE facilities. See Volume 8 for the definition of "AE facility."
 - V1.E5.1.1.1.2. Non-AE related facilities within QD arcs.
- V1.E5.1.1.2. Facility modifications, change of mission, or change of operations that increase explosive hazards (e.g., personnel exposures, NEW, change in HD, nature of operation).
- V1.E5.1.1.3. Change of use of non-AE related facilities that require application of more stringent explosives safety criteria (e.g., an airfield restricted to DoD use only, changed to joint DoD and non-DoD use).
- V1.E5.1.2. <u>Vulnerable Facility Construction</u>. Although site plans for construction of vulnerable facilities (e.g., schools, high-rise buildings, restaurants) located on a DoD installation that are outside but near QD arcs are not required, it is recommended that they be submitted to the DDESB for review and comment.

V1.E5.1.3. Site Plan Submission Requirements

- V1.E5.1.3.1. <u>Preliminary</u>. When required by the DoD Component, preliminary site plan submissions shall include, at a minimum, the information specified in subparagraphs V1.E5.1.3.3.1. to V1.E5.1.3.3.6. and V1.E5.1.3.3.12. If sufficient detail is available, the preliminary and final site plan submissions can be combined into a final site plan submission.
- V1.E5.1.3.2. <u>Final</u>. A final site plan submission shall include the information in subparagraphs V1.E5.1.3.3.1. to V1.E5.1.3.3.12.
 - V1.E5.1.3.3. Site Plan Contents. A site plan should consist of:
- V1.E5.1.3.3.1. The DoD Component's approval, in the transmittal document, of the proposal, along with any changes, modifications, or specific precautionary measures considered necessary.
- V1.E5.1.3.3.2. Drawings at a scale of 1 inch equals not more than 400 ft or metric equivalent. Smaller scale drawings may periodically be necessary to properly reflect certain

distance and structure relationships within the area surrounding a given project. When standard drawings exist for a building or group of buildings that the DDESB has reviewed and declared acceptable (the definitive drawing), the drawing does not need to be resubmitted. In such cases, the site plan must note the definitive drawings for each building or structure to be constructed.

- V1.E5.1.3.3.3. The distances between the facility to be constructed or modified and all ESs within QD arcs impacted by the project, to include on- and off-installation power transmission and utility lines, the installation's boundary, public railways, and public highways.
- V1.E5.1.3.3.4. A description of use and occupancy of each ES within inhabited building distance (IBD), or the risk-based evaluation distance for risk-based site plans, of the facility to be constructed or modified.
- V1.E5.1.3.3.5. The NEW for each AE HD that will be stored or handled in the facility to be constructed or modified or that will impact the project.
- V1.E5.1.3.3.6. Anticipated personnel limits for the new or modified facility, to include a breakdown by room or bay, when appropriate.
- V1.E5.1.3.3.7. Approved drawings or, when approved drawings are not used, general construction details to include materials used, dividing walls, vent walls, firewalls, roofs, operational shields, barricades, exits, types of floor finish, fire protection system installations, electrical systems and equipment, ventilation systems and equipment, hazardous waste disposal systems, lightning protection systems, static grounding systems, process equipment, and auxiliary support structures.
- V1.E5.1.3.3.8. A summary of the design procedures for any engineering protections that are to be used that the DDESB has not already approved. The summary shall include a statement of the design objectives in terms of protection categories to be obtained (see Unified Facilities Criteria 3-340-02 (Reference (g))), the explosives quantities involved, the design loads applied, any material properties and structural behavior assumptions made, references, and the sources of methods used. Only engineers who are experienced in the field of structural dynamics and who use design procedures accepted by professionals in that field may design explosion resistant facilities.
- V1.E5.1.3.3.9. Information on the type and arrangement of explosives operations or chemical-processing equipment.
- V1.E5.1.3.3.10. A topography map with contours (when terrain features are considered to provide natural barricading) or topography that otherwise influences the facility's layout, as in some chemical operations.
 - V1.E5.1.3.3.11. When CAs are involved, information on:
 - V1.E5.1.3.3.11.1. Personnel protective clothing and equipment to be used.

- V1.E5.1.3.3.11.2. Treatment of all effluent and waste materials and streams.
- V1.E5.1.3.3.11.3. The adequacy of medical support.
- V1.E5.1.3.3.11.4. The average wind speed and direction.
- V1.E5.1.3.3.11.5. Other support facilities pertinent to chemical safety.
- V1.E5.1.3.3.11.6. The warning and detection systems to be used.
- V1.E5.1.3.3.11.7. Any hazard analysis performed.
- V1.E5.1.3.3.12. An indication of any deviations from pertinent safety standards that local conditions cause.

V1.E5.1.3.4. Records

- V1.E5.1.3.4.1. The installation that submits the site plan shall maintain a copy of:
 - V1.E5.1.3.4.1.1. The complete site plan and the final safety submission.
 - V1.E5.1.3.4.1.2. The DDESB approval.
- V1.E5.1.3.4.2. Installations shall develop and maintain current (with the latest site plan approval) installation maps, and drawings that show QD arcs or risk-based evaluation distances, as applicable.
- V1.E5.1.3.4.3. Installations shall ensure that site plans are reconciled with the installation's master planning documents.
- V1.E5.2. <u>SITE PLANS NOT REQUIRED</u>. Site plans are not required to be submitted to the DDESB for the following specific situations (the DoD Components shall specify siting and documentation requirements for these situations):
 - V1.E5.2.1. Storage and associated handling of HD 1.4S (see paragraph V3.E3.4.3.).
 - V1.E5.2.2. Interchange yards limited to those operations described in section V4.E5.5.
- V1.E5.2.3. Inspection stations where only the operations described in section V4.E5.9. are performed.
- V1.E5.2.4. Parking of aircraft loaded with specific munitions (see paragraph V4.E3.5.2.) while in designated aircraft parking areas that meet airfield criteria, and associated handling of these munitions, provided the quantity of munitions involved in the operation is limited to a single aircraft load.

- V1.E5.2.5. The handling of HD 1.3 and HD 1.4 material (\leq 300 lbs NEW) [\leq 136.1 kg] necessary for ships' security and safety at sea (see subparagraph V4.E4.1.2.2.).
- V1.E5.2.6. Storage of, and operations involving, limited quantities of HD 1.2.2, HD 1.3, or HD 1.4 for reasons of operational necessity, as permitted by paragraph V3.E3.2.11., footnote a of Table V3.E3.T1314., and footnote g of V3.E3.T1415.
- V1.E5.2.7. Certain contingency and combat training operations as described in section V6.E3.3.
 - V1.E5.2.8. Inert storage accessed by personnel related to the explosives mission.
- V1.E5.2.9. Locations used for a demilitarization processing operation of expended .50-caliber and smaller cartridge casings that meet paragraphs V4.E5.18.1. and V4.E5.18.2. and are located outside of IBD from all PESs.
- V1.E5.2.10. Site and general construction plans or amendments to existing plans need not be submitted to the DDESB for facility modifications, mission changes, changes in operations, NEW increases, or HD additions that do not:
 - V1.E5.2.10.1. Increase explosives safety or CA risks.
- V1.E5.2.10.2. Identify requirements for additional or increased explosives or CA hazard controls.
 - V1.E5.2.10.3. Increase any QD arcs.
 - V1.E5.2.11. Roll-on/roll-off meeting the requirements of section V4.E5.11.

HAZARD CLASSIFICATION, STORAGE AND COMPATIBILITY PRINCIPLES, AND MIXING RULES

- V1.E6.1. <u>HAZARD CLASSIFICATION</u>. To ease identification of hazard characteristics for storage and transportation, the Department of Defense shall use:
- V1.E6.1.1. DoD AE hazard classification procedures as a basis for assigning hazard classifications to all AE for both storage and transportation applications. (See Army Technical Bulletin 700-2/Naval Sea Systems Command Instruction 8020.8B/Technical Order 11A-1-47/Defense Logistics Agency Regulation 8220.1 (Reference (h)).)
- V1.E6.1.2. The applicable Department of Transportation hazardous materials regulations per parts 171 to 177 of title 49, Code of Federal Regulations (Reference (i)).
- V1.E6.1.3. The United Nations' international system of classification developed for the transport of dangerous goods. (See ST/SG/AC.10/1/Revision 16 (Reference (j).)

V1.E6.2. DoD HAZARD CLASSIFICATION SYSTEM

- V1.E6.2.1. Hazard Classes and Divisions. The DoD hazard classification system consists of nine hazard classes plus a non-regulated category that applies when explosives and hazardous materials are present in an item, but not to the degree that criteria for assignment to one of the nine classes are met. AE is assigned to the class that represents an item's predominant hazard characteristic. Class 1 applies to AE where the explosive hazard predominates. The six Class 1 divisions and three division 1.2 subdivisions (subdivisions are only applicable for storage applications), which are outlined in subparagraphs V1.E6.2.1.1. through V1.E6.2.1.6., are used to indicate the character and predominance of explosive hazards. In addition to the classes, divisions, subdivisions, and the non-regulated category, 13 compatibility groups (CGs) are used for segregating AE on the basis of similarity of function, features, and accident effects potential. Furthermore, a parenthetical number is also used to indicate the minimum separation distance (in hundreds of feet) for protection from debris, fragments, and firebrands, when distance alone is relied on for such protection. This number is placed to the left of the hazard classification designators 1.1 through 1.3 (e.g., (18)1.1, (08)1.2.3, or (02)1.3). To simply express an item's hazard classification, this Manual uses the term "HD" to avoid repeatedly using the more cumbersome terminology "Subdivision X of Division Y of Class Z." The six Class 1 divisions and three hazard subdivisions are:
 - V1.E6.2.1.1. Mass explosion (HD 1.1).
 - V1.E6.2.1.2. Non-mass explosion, fragment producing (HD 1.2). (See section V3.E3.2.)

- V1.E6.2.1.2.1. <u>HD 1.2.1</u>. Those items with a NEWQD > 1.60 lbs [0.73 kg] or that exhibit fragmentation characteristics similar to or greater than (higher density, longer distance) M1 105-millimeter (mm) projectiles regardless of NEWQD.
- V1.E6.2.1.2.2. <u>HD 1.2.2</u>. Those items with an NEWQD \leq 1.60 lbs [0.73 kg] or that at most exhibit fragmentation characteristics similar to high-explosive 40-mm ammunition regardless of NEWQD.
- V1.E6.2.1.2.3. <u>HD 1.2.3</u>. AE that exhibits no reaction more severe than burning in the liquid fuel or external fire, bullet impact, and slow heating tests. Additionally, in the sympathetic reaction tests, all acceptors in packages surrounding the donor package exhibit at most an explosion reaction.
 - V1.E6.2.1.3. Mass fire, minor blast or fragment (HD 1.3).
 - V1.E6.2.1.4. Moderate fire, no significant blast or fragment (HD 1.4).
- V1.E6.2.1.5. Explosive substance, very insensitive (with mass explosion hazard) (HD 1.5).
- V1.E6.2.1.6. AE that exhibits no reaction more severe than burning in the liquid fuel or external fire, bullet impact, and slow heating tests. Additionally, in the sympathetic reaction tests, all acceptors exhibit at most an explosion reaction (HD 1.6).
- V1.E6.2.2. <u>Storage and Transportation CGs</u>. The 13 CGs assigned to AE based on similarity of function, features, and accident effects potential are:
- V1.E6.2.2.1. <u>Group A</u>. Initiating (primary) explosives. Bulk initiating explosives that have the necessary sensitivity to heat, friction, or percussion to make them suitable for use as initiating elements in an explosive train. Examples include bulk lead azide, lead styphnate, mercury fulminate, tetracene, dry cyclotrimethylenetrinitramine (also known as cyclonite, hexogen, or royal demolition explosive (RDX)), and dry pentaerythritol tetranitrate (PETN).
- V1.E6.2.2.2. <u>Group B</u>. Detonators and similar initiating devices not containing two or more effective protective features. Items containing initiating (primary) explosives that are designed to initiate or continue the functioning of an explosive train. Examples include detonators, blasting caps, small arms primers, and fuzes.
- V1.E6.2.2.3. <u>Group C</u>. Bulk propellants, propelling charges, and devices containing propellant with, or without, its own means of ignition. Examples include bulk single-, double-, or triple-base and composite propellants, rocket motors (solid propellant), and propelled AE with inert projectiles.
- V1.E6.2.2.4. <u>Group D</u>. Bulk black powder, bulk high explosives (HE) (secondary explosives), and AE without a propelling charge, but containing HE (secondary explosives) without its own means of initiation (i.e., no initiating device is present or the device has two or

- more effective protective features). Examples include bulk trinitrotoluene (also known as TNT), Composition B, and black powder; bulk wet RDX or PETN; and bombs, projectiles, cluster bomb units, depth charges, and torpedo warheads.
- V1.E6.2.2.5. <u>Group E</u>. AE containing HE (secondary explosives) without its own means of initiation and either containing, or with, a solid propelling charge. Examples include artillery AE, rockets, and guided missiles.
- V1.E6.2.2.6. <u>Group F.</u> AE containing HE (secondary explosives) with its own means of initiation, i.e., the initiating device present has less than two effective protective features, and with or without a solid propelling charge. Examples include grenades, sounding devices, and similar items having explosive trains with less than two effective protective features.
- V1.E6.2.2.7. <u>Group G</u>. Illuminating, incendiary, and smoke- (including hexachlorethane (HC)) or tear-producing AE, excluding those that are water-activated or that contain white phosphorus (WP) or a flammable liquid or gel. Examples include flares, signals, and pyrotechnic substances.
- V1.E6.2.2.8. <u>Group H</u>. AE containing WP. AE in this group contains fillers that are spontaneously flammable when exposed to the atmosphere. Examples include WP and plasticized white phosphorus (PWP).
- V1.E6.2.2.9. <u>Group J</u>. AE containing flammable liquids or gels other than those that are spontaneously flammable when exposed to water or the atmosphere. Examples include liquid- or gel-filled incendiary AE, fuel-air explosive devices, and flammable liquid-fueled missiles and torpedoes.
- V1.E6.2.2.10. <u>Group K</u>. AE containing toxic CAs. AE in this group contain chemicals specifically designed for incapacitating effects more severe than lachrymation (tear-producing). Examples include artillery or mortar AE (fuzed or unfuzed), grenades, rockets and bombs filled with a lethal or incapacitating CA. (See footnote d, Table V1.E6.T1.)
- V1.E6.2.2.11. <u>Group L</u>. AE not included in other CGs, having characteristics that present a special risk that does not permit storage with other types of AE, or other kinds of explosives, or dissimilar AE of this group. Examples include water-activated devices, pyrophorics and phosphides and devices containing these substances, prepackaged hypergolic liquid-fueled rocket engines, triethyl aluminum (TEA), thickened TEA (TPA), and damaged or suspect AE of any group. Different types of AE in CG L presenting similar hazards may be stored together.
- V1.E6.2.2.12. <u>Group N</u>. AE containing only extremely insensitive detonating substances (EIDS). An example is HD 1.6 AE.
- V1.E6.2.2.13. <u>Group S</u>. AE that presents no significant hazard, packaged or designed so that any hazardous effects from accidental functioning are limited to the extent that they do not

significantly hinder firefighting. Examples include explosive switches or valves and small arms ammunition.

V1.E6.2.3. <u>Sensitivity Groups (SGs)</u>. For the purpose of storage within a high performance magazine (HPM) (see paragraph V1.E6.3.7.) or where ARMCO, Inc. or equivalent earth-filled steel bin revetments (see paragraph V2.E5.4.5.) or substantial dividing walls are utilized to reduce maximum credible event (MCE), each HD 1.1 and HD 1.2 AE item is designated, based on its physical attributes, into one of five SGs. Directed energy weapons are further identified by assigning the suffix "D" following the SG designation (e.g., SG 2D). The SG assigned to an HD 1.1 and HD 1.2 AE item is found in the Joint Hazard Classification System (JHCS).

V1.E6.2.3.1. The five SGs in relative order from least sensitive to most sensitive, are:

V1.E6.2.3.1.1. SG 2: Non-robust military munitions (see Volume 8).

V1.E6.2.3.1.2. SG 1: Robust military munitions (see Volume 8).

V1.E6.2.3.1.3. SG 3: Fragmenting military munitions (see Volume 8).

V1.E6.2.3.1.4. SG 4: Cluster bombs/dispenser unit military munitions (see Volume 8).

V1.E6.2.3.1.5. SG 5: Sympathetic detonation sensitive military munitions (see the definition of "sensitivity group" in Volume 8).

V1.E6.2.3.2. Item-specific testing or analyses can be used to change an item's SG.

V1.E6.3. STORAGE AND COMPATIBILITY PRINCIPLES

- V1.E6.3.1. Separate storage of AE by HD and type provides the highest degree of safety. Because such storage is generally not feasible, mixed storage—subject to compliance with these standards—is normally implemented when such storage facilitates safe operation and promotes overall storage efficiency.
- V1.E6.3.2. The CG assigned to AE indicates what it can be stored with, without significantly increasing either an accident's probability or, for a given quantity, the magnitude of an accident's effects. Only compatible AE will be stored together.
- V1.E6.3.3. AE may not be stored with dissimilar substances or articles (e.g., flammable or combustible materials, acids, or corrosives) that may present additional hazards to the AE unless they have been assessed to be compatible. Nonregulated AE and AE assigned to Classes 2 through 9 may have a CG assigned. When so assigned, the AE may be stored in an explosives magazine IAW the CG. The explosive weight of nonregulated AE and AE assigned to Classes 2 through 9 is not considered for QD purposes.

- V1.E6.3.4. The DoD hazard classification system classifies articles that contain riot control substances, without explosives components, and bulk toxic CAs as HD 6.1.
- V1.E6.3.5. AE in damaged packaging, in a suspect condition, or with characteristics that increase risk in storage, are not compatible with other AE and will be stored separately (in CG L).
- V1.E6.3.6. If different types of CG N munitions are mixed together and have not been tested to ensure non-propagation, the mixed munition types are individually considered to be HD 1.2.1 D or HD 1.2.2 D based on their NEWQD or overriding fragmentation characteristics.
- V1.E6.3.7. Because of its construction (see section V2.E5.7.), each HPM storage cell is treated as a separate magazine for the purposes of meeting compatibility and mixing requirements. Within an HPM cell, all current compatibility and mixing regulations apply. The maximum allowable NEWQD is 30,000 lbs [13,608 kg] in an HPM cell and 60,000 lbs [27,215 kg] in the loading dock with the following restraints:
- V1.E6.3.7.1. When SG 1, 2, or 3 AE is present in an HPM cell, the allowable NEWQD in all cells (adjacent, across, and diagonal) and in the loading dock remains the maximum.
- V1.E6.3.7.2. When SG 4 AE is present in an HPM cell, the allowable NEWQD in each adjacent cell and in the cell directly across from it is reduced to 15,000 lbs [6,804 kg]. The allowable NEWQD in diagonal cells and in the loading dock remains the maximum.
- V1.E6.3.7.3. When SG 5 AE is present in an HPM, the NEWQD of all cells and the loading dock must be summed for QD purposes.
- V1.E6.3.7.4. When directed energy weapons are present in an HPM, they must be oriented in such a manner that if initiation were to occur, the consequences would be directed away from any other cell. Otherwise, the NEWQD of all cells and the loading dock must be summed for QD purposes.
- V1.E6.3.7.5. When HDs and SGs are mixed within an HPM cell, the most sensitive SG associated with the AE in that cell controls the allowable NEWQD in each adjacent cell. For example, when HD 1.3, HD 1.4, and HD 1.6 items are stored with HD 1.1 or HD 1.2 items, the most sensitive SG of the HD 1.1 and HD 1.2 items controls the storage requirements.
- V1.E6.4. <u>MIXED CG STORAGE</u>. AE of different CGs may only be mixed in storage as indicated in Table V1.E6.T1. The exceptions are when V6.E3. is being applied, and at specific continental United States locations that a DoD Component designates to store AE packaged and configured for rapid response (e.g., rapid deployment force) for which the DDESB has approved the site plan. Such designated locations are authorized to mix CGs, without complying with the compatibility and mixing requirements, as operationally required to achieve the optimum load needed by the intended receiving troops. The MCE allowable at any of these storage sites shall be limited to 8,818 lbs NEWQD [4,000 kg net explosive quantity (NEQ)]. When computing QD

requirements for such sites, Volumes 3, 4, and 5 apply. However, the following AE will be excluded for NEWQD determination at such storage sites:

V1.E6.4.1. Propelling charges in HD 1.2 fixed, semi-fixed, mortar, and rocket AE.

V1.E6.4.2. The NEWQD of HD 1.3 items, except at sites that contain only HD 1.3 items. At such sites, HD 1.3 QD applies. (In the application of this paragraph to separate loading AE, the explosive weight of propelling charges is generally excluded when matched pairs of projectiles and propelling charges are at the site. However, if the quantity of propelling charges at the site exceeds the maximum usable for the quantity of projectiles at the site, the explosive weights of all propelling charges and projectiles at the site must be summed for NEWQD determination.)

Table V1.E6.T1. Storage Compatibility Mixing Chart^{a, b, c, d, e, f, g, h, i, j}

		<u>1 (</u>	aut v	1.LU.1	<u>. 5101</u>	age co	mpano	iiity ivi	ixing C	<u> </u>				
	CGs													
		A	В	С	D	Е	F	G	Н	J	K	L	N	S
	A	X	Z											
	В	Z	X	Z	Z	Z	Z	Z					X	X
	С		Z	X	X	X	Z	Z					X	X
	D		Z	X	X	X	Z	Z					X	X
S	Е		Z	X	X	X	Z	Z					X	X
CGs	F		Z	Z	Z	Z	X	Z					Z	X
	G		Z	Z	Z	Z	Z	X					Z	X
	Н								X					X
	J									X				X
	K										Z			
	L													
	N		X	X	X	X	Z	Z					X	X
	S		X	X	X	X	X	X	X	X			X	X
	1													
a						the group	os may b	e combin	ied in sto	rage. Ot	herwise,	mixing i	s either	
b		bited or 1				vhen war	ranted by	v operatio	onal cons	sideration	ns or mad	razine no	n-availal	hility
	and when safety is not sacrificed, mixed storage of limited quantities of some items from different groups may be approved by the DoD Components. Such approval documentation must be kept on site. Component approval of													
	mixed storage in compliance with Z intersections does not require a waiver or exemption. Mixed storage of items													
	within groups where no X or Z exists at that pair's intersection beyond the prohibitions and limitations of footnote g,													
	however, requires an approved waiver or exemption. Examples of acceptable storage combinations are:													
	1. HD 1.1A initiating explosives with HD 1.1B fuzes not containing two or more effective protective features.													

- 1. HD 1.1A initiating explosives with HD 1.1B fuzes not containing two or more effective protective features.
 - 2. HD 1.3C bulk propellants or bagged propelling charges with HD 1.3G pyrotechnic substances.
- Equal numbers of separately packaged components of hazard-classified complete rounds of any single type of AE may be stored together. When so stored, compatibility is that of the complete round.
- CG K requires not only separate storage from other groups, but also may require separate storage within the group. The controlling DoD Component will determine which items under CG K may be stored together and those that must be stored separately. Such documentation must be kept on site.
- AE classed outside Class 1 may be assigned the same CG as Class 1 AE containing similar hazard features, but where the explosive hazard predominates. Non-Class 1 AE and Class 1 AE assigned the same CG may be stored
- The DoD Components may authorize AE-designated "Practice" or "Training" by nomenclature, regardless of the CG assigned, to be stored with the tactical AE it simulates. Such documentation must be kept on site.
- The DoD Components may authorize the mixing of CGs, except items in CG A, K, and L, in limited quantities generally of 1,000 lbs [454 kg] total NEWQD or less. Such documentation must be kept on site.
- For purposes of mixing, all AE must be packaged in its standard storage and shipping container. AE containers will not be opened for issuing items from storage locations. Outer containers may be opened in storage locations for inventorying and for magazines storing only HD 1.4 items, unpacking, inspecting, and repackaging the HD 1.4 ammunition.
- When using the Z mixing authorized by footnote b for articles of either CG B or CG F, each will be segregated in storage from articles of other CGs by means that prevent propagation of CG B or CG F articles to articles of other
- If dissimilar HD 1.6N AE are mixed together and have not been tested to ensure non-propagation, the mixed AE are individually considered to be HD 1.2.1D or HD 1.2.2D based on their NEWOD or overriding fragmentation characteristics for purposes of transportation and storage. When mixing CG N AE with CG B through CG G or with CG S, see subparagraphs V1.E7.2.3.1.1., V1.E7.2.3.4., V1.E7.2.3.10., and V1.E7.2.3.11. to determine the HD for the mixture.

QD, DETERMINING NEWQD, AND QD PRINCIPLES, MEASUREMENTS, AND CALCULATIONS

V1.E7.1. <u>GENERAL</u>. The damage or injury potential of explosions is normally determined by the separation distance between a PES and an ES; the ability of the PES to suppress blast overpressure and primary and secondary fragments; and the ability of the ES to resist explosion effects.

V1.E7.1.1. This Manual:

- V1.E7.1.1.1. Defines permissible exposures for both accidental and intentional detonations.
- V1.E7.1.1.2. Sets minimum standards for separation distances between PESs and ESs by taking into account anticipated explosion effects, suppression, and resistance.
- V1.E7.1.1.3. Establishes explosives safety siting criteria (QD relationships) for PESs and ESs based on blast, fragment, firebrand, thermal, and ground shock effects. QD is determined by the effect requiring the greatest distance.
- V1.E7.1.2. If QD requirements of this Manual cannot be met, risk-based siting may be used IAW conditions and criteria in V6.E5.

V1.E7.2. DETERMINING THE QUANTITY OF EXPLOSIVES

V1.E7.2.1. <u>General</u>. The NEWQD in an AE facility is calculated as shown in paragraphs V1.E7.2.2. and V1.E7.2.3. If DDESB-approved buffer configurations are provided, the NEWQD is the explosives weight of the largest stack plus the explosives weight of the buffer material, excluding the NEW of HD 1.4. Where the DDESB has approved an HE equivalence for a propellant or pyrotechnic, then this HE equivalence may be used in determining NEWQD. The JHCS provides explosives weights for all DoD hazard classified AE.

V1.E7.2.2. <u>Determining the NEWQD for a Single HD</u>

V1.E7.2.2.1. <u>Mass-explosion (HD 1.1)</u>. The NEWQD is the total high explosive weight (HEW) and the total net propellant weight (NPW). For HD 1.1, NEWQD equals the NEW.

V1.E7.2.2.2. <u>Non-mass Explosion, Fragment Producing (HD 1.2)</u>

V1.E7.2.2.2.1. <u>HD 1.2.1</u>. The NEWQD is the HEW plus the NPW in all HD 1.2.1 items. In certain situations, the MCE, as outlined in paragraph V3.E3.2.6., shall be used as the basis for determining applicable QD.

- V1.E7.2.2.2.2. <u>HD 1.2.2</u>. The NEWQD is the HEW plus the NPW in all HD 1.2.2 items.
- V1.E7.2.2.2.3. <u>HD 1.2.3</u>. The NEWQD is the HEW plus the NPW in all HD 1.2.3 items. This material is treated as HD 1.3; however, a minimum IBD shall apply, as outlined in paragraph V3.E3.2.13.
- V1.E7.2.2.3. <u>Mass Fire, Minor Blast, or Fragment (HD 1.3)</u>. The NEWQD is the HEW plus the NPW plus the total weight of pyrotechnics in all HD 1.3 items.
- V1.E7.2.2.4. <u>Moderate Fire, No Blast, or Fragment (HD 1.4)</u>. The NEWQD is the HEW plus the NPW plus the total weight of pyrotechnics in all HD 1.4 items.
- V1.E7.2.2.5. <u>Explosive Substance, Very Insensitive (with Mass Explosion Hazard) (HD 1.5)</u>. The NEWQD is the HEW plus the NPW in all HD 1.5 items. For HD 1.5, NEWQD equals the NEW.
- V1.E7.2.2.6. Explosive Article, Extremely Insensitive (HD 1.6). The NEWQD is the total weight of EIDSs in all HD 1.6 items. However, the weight of EIDSs in a single HD 1.6 item shall also be considered, as specified in Table V3.E3.T15., for determining QD.
- V1.E7.2.2.7. <u>Exclusions</u>. Munitions' fillers that do not contribute to explosive effects (e.g., colored and HC smoke, dyes, irritants, WP, PWP, and TPA) are excluded when determining NEWQD.
 - V1.E7.2.3. Determining the NEWQD for Mixed HDs

V1.E7.2.3.1. General

- V1.E7.2.3.1.1. The presence of HD 1.4 does not affect the NEWQD of mixed HDs. However, for QD determinations, HD 1.4 criteria shall be considered.
- V1.E7.2.3.1.2. When HD 1.1 is mixed with any other HD, treat the mixture as HD 1.1 except as noted in subparagraph V1.E7.2.3.2.
 - V1.E7.2.3.1.3. HD 1.5 is always treated as HD 1.1.
- V1.E7.2.3.1.4. When dissimilar HD 1.6 are mixed and have not been tested to ensure non-propagation, the mixed HD 1.6 AE shall be individually considered to be HD 1.2.1 or HD 1.2.2, based on their individual NEWQD or overriding fragmentation characteristics.
- V1.E7.2.3.2. <u>HD 1.1 with HD 1.2 (HD 1.2.1, HD 1.2.2, and HD 1.2.3)</u>. Use whichever of the following generates the largest QD:

- V1.E7.2.3.2.1. Sum the NEWQD for HD 1.1 and NEWQD for HD 1.2 and treat the mixture as HD 1.1.
- V1.E7.2.3.2.2. The NEWQD of the mixture is the NEWQD of the HD 1.2 subdivision requiring the largest QD.
- V1.E7.2.3.3. <u>HD 1.1 with HD 1.3</u>. Sum the NEWQD for HD 1.1 and the NEWQD for HD 1.3 and treat the mixture as HD 1.1.
- V1.E7.2.3.4. <u>HD 1.1 with HD 1.6</u>. Sum the NEWQD for HD 1.1 and the NEWQD for HD 1.6 and treat the mixture as HD 1.1.
- V1.E7.2.3.5. <u>HD 1.2.1 with HD 1.2.2</u>. The NEWQD for the mixture is the NEWQD of the subdivision requiring the largest QD.
- V1.E7.2.3.6. <u>HD 1.2.1 with HD 1.2.3</u>. The NEWQD for the mixture is the NEWQD of the subdivision requiring the largest QD.
- V1.E7.2.3.7. <u>HD 1.2.2 with HD 1.2.3</u>. The NEWQD for the mixture is the NEWQD of the subdivision requiring the largest QD.
- V1.E7.2.3.8. <u>HD 1.2.1 with HD 1.2.2 with HD 1.2.3</u>. The NEWQD for the mixture is the NEWQD of the subdivision requiring the largest QD.
- V1.E7.2.3.9. <u>HD 1.2 (HD 1.2.1, HD 1.2.2, and HD 1.2.3)</u> with HD 1.3. The NEWQD for the mixture is the NEWQD of the HD requiring the largest QD.
- V1.E7.2.3.10. <u>HD 1.2 (HD 1.2.1, HD 1.2.2, and HD 1.2.3) with HD 1.6</u>. Treat the HD 1.6 as HD 1.2.3 and determine NEWQD IAW subparagraphs V1.E7.2.3.6. through V1.E7.2.3.8., as applicable.
- V1.E7.2.3.11. <u>HD 1.3 with HD 1.6</u>. Sum the NEWQD for the HD 1.6 and the NEWQD for the HD 1.3 and treat the mixture as HD 1.3.

V1.E7.3. QD PRINCIPLES

- V1.E7.3.1. The bases for determining required separation distances (i.e., QD) are:
 - V1.E7.3.1.1. The HD types and NEWQD of AE present in an AE facility.
- V1.E7.3.1.2. The NEWQD of the HD requiring the greatest separation establishes the QD for the facility when it is used for multiple operations.

- V1.E7.3.1.3. The NEWQD for the HPM is based on its MCE (i.e., the sum of the contents of an individual open cell and the loading dock, rather than the aggregate NEWQD for the entire magazine). The MCE for the HPM shall not exceed 60,000 lbs [27,215 kg].
- V1.E7.3.2. The bases for subdividing a quantity of AE into smaller units for the purpose of QD reduction are:
- V1.E7.3.2.1. <u>Separation by Time</u>. When two or more stacks of equal NEWQD detonate within short time intervals, the blast waves will coalesce. A short time interval is defined as a time in milliseconds (ms) that is less than $4.0W^{1/3}$ [5.21Q^{1/3}] of any one stack in lbs [kg] for lateral (side-to-side) target positions and less than $5.6W^{1/3}$ [7.29Q^{1/3}] of any one stack in lbs [kg] for axial target positions. (In the preceding formulas, the unit for the constant is ms/lbs^{1/3} [ms/kg^{1/3}].) The combined shock wave, after coalescence, will be that of a single detonation of a charge equal to the summation of the several stacks. When coalescence does not occur, the MCE for the stacks is equal to the NEWQD for one stack.
- V1.E7.3.2.2. <u>Separation by Barriers</u>. Barriers designed per the principles of Reference (g) shall ensure no propagation between AE stacks. When barriers are constructed per this guidance or when supported by test data, the MCE is equal to the NEWQD of the AE stack with the largest QD requirement. Otherwise, QD computations must be based upon the summation of NEWQD for all of the AE stacks. Barrier design shall include adequate standoff distances and take into account acceptor AE sensitivity.
- V1.E7.3.3. The QD criteria for a PES-ES pair, when both contain AE, are determined by considering each location, in turn, as a PES and an ES. The quantity of AE to be permitted in each PES shall be the amount permitted by the distance specified in the appropriate QD tables. The separation distance required for the pair is the greater of the two separation distances. An exception is permitted for service magazines supporting an AE operation.
- V1.E7.3.4. Flight ranges for units (e.g., rockets, missile motors, and cartridge or propellant actuated devices) in a propulsive state shall be disregarded because it is impractical to specify QD separations that allow for their designed flight range.

V1.E7.4. OD MEASUREMENTS

- V1.E7.4.1. Separation distances are measured along straight lines. For large intervening topographical features such as hills, measure over or around the feature, whichever is shorter. For golf courses, measure to the nearest edge of the tee or green or to the centerline of fairways.
- V1.E7.4.2. Measurements of distance for determining the maximum allowable quantity of AE shall be made to the nearest part of an ES from:
 - V1.E7.4.2.1. The nearest wall of the PES.

V1.E7.4.2.2. The exterior of the nearest intervening wall to the controlling AE stack, when the PES is subdivided.

V1.E7.4.3. When an AE conveyance (e.g., railroad car or motor vehicle) containing AE is not separated from a PES in such a manner as to prevent mass detonation, then the conveyance and PES shall be considered as a unit and their NEWQD shall be summed. The separation distance shall be measured from the nearest outside wall of the PES or conveyance, as appropriate, to an ES. If the AE are separated so that mass detonation will not occur, the separation distance shall be measured from the nearest controlling PES or conveyance to an ES.

V1.E7.5. QD CALCULATIONS

V1.E7.5.1. QD K-factors. Throughout this Manual, NEW is used to calculate QD by means of a formula of the type D (ft) = $K \cdot W^{1/3}$, where "D" is the distance in feet, "K" is a factor (also called K-factor) that is dependent upon the risk assumed or permitted, and "W" is the NEW in pounds. When metric units are used, the symbol "Q" denotes NEQ in kilograms. In the formula D (m) = $K_m \cdot Q^{1/3}$, the distance "D" is expressed in meters. Thus, the units of the K-factor are ft/lb^{1/3} ("K" in the English system) and m/kg^{1/3} ("K_m" in the metric system). The value of "K" in English units is approximately 2.52 times "K_m." For example, if D (m) = $6 \cdot Q^{1/3}$, then D (ft) = 15.12 $\cdot W^{1/3}$. Distance requirements determined by the formula with English units are sometimes expressed by the value of "K," using the terminology K9, K11, K18, to mean K = 9, K = 11, and K = 18.

V1.E7.5.2. <u>Rounding</u>. When performing QD calculations using formulas, resulting answers with a decimal value of 0.5 or more may be rounded up to the nearest whole number, and resulting answers with a decimal value of less than 0.5 may be rounded down to the nearest whole number. See Figure V1.E7.F1. for examples.

Figure V1.E7.F1. Examples for Rounding of QD Calculations

```
If calculating the required distance:

D = K(NEWQD)^{1/3} = 40(1,500 \text{ lbs})^{1/3} = 457.89 \text{ ft} = 458 \text{ ft}
D = K(NEWQD)^{1/3} = 18(200 \text{ lbs})^{1/3} = 105.26 \text{ ft} = 105 \text{ ft}
If calculating the allowable NEWQD:

NEWQD = (D/K)^3 = (1,150 \text{ ft}/40)^3 = 23,763.67 \text{ lbs} = 23,764 \text{ lbs}
NEWQD = (D/K)^3 = (700 \text{ ft}/18)^3 = 58,813.44 \text{ lbs} = 58,813 \text{ lbs}
```

REACTION EFFECTS

V1.E8.1. <u>INTRODUCTION</u>. This enclosure describes the expected effects of AE reactions.

V1.E8.2. <u>HD 1.1 EFFECTS</u>

V1.E8.2.1. Blast

V1.E8.2.1.1. <u>Blast Wave Phenomena</u>. In an incident involving HD 1.1 or HD 1.1 with any other HD (an HD 1.1 event), the violent release of energy creates a sudden and intense pressure disturbance termed the "blast wave." The blast wave is characterized by an almost instantaneous rise from ambient pressure to a peak incident pressure. This pressure increase, or "shock front," travels radially outward from the detonation point, with a diminishing velocity that is always in excess of the speed of sound in that medium. Gas molecules making up the front move at lower velocities. This velocity, which is called the "particle velocity," is associated with the "dynamic pressure," or the pressure formed by the winds produced by the shock front.

V1.E8.2.1.1.1. As the shock front expands into increasingly larger volumes of the medium, the incident pressure decreases and, generally, the duration of the pressure-pulse increases.

V1.E8.2.1.1.2. If the shock wave impinges a rigid surface (e.g., a building) at an angle to the direction of the wave's propagation, a reflected pressure is instantly developed on the surface and this pressure rises to a value that exceeds the incident pressure. This reflected pressure is a function of the incident wave's pressure and the angle formed between the rigid surface and the plane of the shock front.

V1.E8.2.1.2. Partially Confined Explosions. When an explosion occurs within a structure, the peak pressure associated with the initial shock front will be both high and amplified by reflections within the structure. In addition, the accumulation of gases from the explosion will exert additional pressure and increase the load duration within the structure. This effect may damage or destroy the structure unless the structure is designed to either withstand or vent the gas and shock pressures. Structures that have one or more strengthened walls may be vented for relief of excessive gas by either using frangible construction for the remaining walls or roof or through the use of openings. This type of construction will allow the gas from an internal explosion to spill out of the structure. Once released from confinement, these pressures, referred to as "exterior" or "leakage" pressures, expand radially and may affect external structures or personnel.

V1.E8.2.1.3. Expected Blast Pressures at QD. Table V1.E8.T42. presents the incident pressures that would be expected at various K-factors from HD 1.1 events.

<u>Table V1.E8.T42</u>. Expected Peak Incident Pressures from HD 1.1 Events

Location	K-Factor (ft/lb ^{1/3})	Incident Pressure (psi)		
Location	K _m -Factor [m/kg ^{1/3}]	Incident Pressure [kPa]		
Barricaded Aboveground IMD	6	27		
-	2.38 9	186.2 12		
Barricaded ILD	3.57	82.7		
	11	8		
Unbarricaded Aboveground IMD	4.36	55.2		
Unbarricaded ILD	18	3.5		
Ulibarricaded ILD	7.14	24.1		
Public Traffic Route Distance (PTRD)				
W < 100,000 lbs	24	2.3		
$Q < 45,400 \ kg$	9.52	15.9		
W > 250,000 lbs	30	1.7		
Q > 113,400 kg	11.9	11.7		
IBD				
W < 100,000 lbs	40	1.2		
$Q < 45,400 \ kg$	15.87	8.3		
W > 250,000 lbs	50	0.9		
Q > 113,400 kg	19.84	6.2		

V1.E8.2.1.4. General Blast Effects on Structures

V1.E8.2.1.4.1. Conventional Structures. Conventional structures are generally designed to withstand roof-snow loads of 0-50 pounds per square foot (lbs/ft²) [0-2.4 kPa] or wind loads up to 90 miles per hour (mph) [145 kilometers per hour (kph)] or both. At 90 mph [145 kph], the wind load equates to 0.14 psi [1.0 kPa]. Given the pressures shown in Table V1.E8.T42. for the selected K-factors, it is evident that, even at IBD, conventional structures may not provide complete protection from the blast. Generally, the weakest portions of any conventional structure are the windows. Table V1.E8.T23. provides the probability of breaking typical windows at various K-factors and associated incident pressures from HD 1.1 events.

			1					
	K-Factor	Incident Pressure	Probability of Breakage (%)					
	$(\mathrm{ft/lb}^{1/3})$	(psi)	for Windows Facing PES					
	K_m -Factor	Incident Pressure	11 7' 1 12	777: 1 Op	117: 1 2°C			
	$[m/kg^{1/3}]$ $[kPa]$		Window 1 ^a	Window 2 ^b	Window 3 ^c			
	40	1.2	85	100	100			
15.87		8.3	65	100	100			
	50	0.9	60	100	100			
	19.84	6.2	60	100	100			
	60	0.7	41	100	100			
	23.80	4.8	41	100	100			
	70	0.6	26	100	100			
	27.77	4.1	20	100	100			
	80	0.5	16	94	100			
	31.74	3.4	10					
	90	0.4	10	76	100			
	35.70	2.8	10		100			
	100	0.3	6	55	100			
	39.67	2.1	0	33	100			
	150	150 0.2 1 8 49						
	59.51	1.4	1	O				
	328	0.0655	0	0.1	0.8			
	130.12 0.45							
a								
1	30.5 centimeters (cm) x 61 cm x 0.223 cm float annealed (area = 0.186 square meters (m^2))							
b	b 24 inches x 24 inches x 0.088 inches float annealed (area = 4 ft^2)							
	61 cm x 61 cm x 0.223 cm float annealed (area = 0.372 m^2)							
c	c 42 inches x 36 inches x 0.12 inches float annealed (area = 10.5 ft^2)							

<u>Table V1.E8.T23</u>. <u>Probability of Window Breakage from Incident Pressure</u>

V1.E8.2.1.4.2. <u>Aboveground Structures</u>. These are generally considered conventional structures and provide little protection from blast or fragmentation. (See paragraph V1.E8.2.5.)

 $106.7 \text{ cm } \times 91.4 \text{ cm } \times 0.305 \text{ cm float annealed (area} = 0.975 \text{ m}^2)$

V1.E8.2.1.4.3. <u>Earth-covered Magazines (ECMs)</u>. High reflected pressure and impulse produced by an explosion at an adjacent ECM can damage doors and headwalls and propel debris into an ECM so that explosion is communicated by impact of such debris upon the contents. When separated from each other by the minimum distances required by Table V3.E3.T6., ECMs (see section V2.E5.5.) provide virtually complete protection of AE against the propagation effects of an explosion. However, AE in adjacent ECMs may be damaged and structural damage ranging from cracks in concrete, to damage to ventilators and doors, to complete structural failure, may occur. When ECMs containing HD 1.1 AE are sited so that any one is in the forward sector of another, the two must be separated by distances greater than the

minimum permitted for side-to-side orientations. The greater distances are required primarily for the protection of door and headwall structures against blast from a PES forward of the exposed magazine, and to a lesser extent due to the directionality of effects from the source.

- V1.E8.2.1.4.4. <u>Underground Storage Facilities</u>. Underground facilities sited per V5.E5. provide a high degree of protection against propagation of an explosion between chambers, and between underground and aboveground structures. An HD 1.1 explosion in an underground storage facility causes very high pressures of prolonged duration. Blast waves and the accompanying gas flows will travel throughout the underground facility at high velocity.
- V1.E8.2.1.4.5. <u>Barricaded Open-storage Modules</u>. Barricaded open-storage modules (see section V2.E5.6.) provide a high degree of protection against propagation of explosion. However, if flammable materials are present in nearby cells, subsequent propagation of explosion by fire is possible. When an explosion occurs, AE in adjacent modules separated by K1.1 [K_m 0.44] will be thrown tens of meters, covered with earth, and unavailable for use until extensive uncovering operations, and possibly maintenance, are completed. Items at K2.52 [K_m 1.0] separation distance from a donor explosion are expected to be readily accessible.
- V1.E8.2.1.4.6. <u>HPMs</u>. When separated from other AE storage magazines by the minimum distances required by Table V3.E3.T6., the HPM provides virtually complete protection of AE against the propagation effects of an explosion. The HPM's 2-story transfer and storage areas are enclosed by a pre-engineered metal building, which may be severely damaged as a result of an explosion at a nearby PES. The amount of damage to be expected at various pressure levels is described in paragraph V1.E8.2.5. Access to the AE in an HPM may require extensive cleanup and the use of a mobile crane unless special design considerations are incorporated into the metal building design. The HPM contains multiple storage cells, which are designed to limit the MCE, as discussed in subparagraph V1.E7.3.1.3. In the event of an internal explosion involving the MCE, the pre-engineered metal building can be expected to be completely destroyed, and AE not involved in the explosion can be expected to be significantly damaged and no longer usable.
- V1.E8.2.1.5. <u>General Blast Effects on Personnel</u>. Tables V1.E8.T34. through V1.E8.T56. describe the expected effects of blast on personnel.
- V1.E8.2.1.6. <u>Computation of Blast Effects</u>. Many of the blast effects described in this section were computed with the DDESB Blast Effects Computer (DDESB Technical Paper 17 (Reference (k))), which can be used to estimate similar effects associated with various NEWs, facilities, and distances.

<u>Table V1.E8.T34</u>. <u>General Blast Effects on Personnel – Eardrum Rupture</u>

Effect	Incident Pressure (psi)	K-Factor (ft/lb ^{1/3})	Probability
EHECK	Incident Pressure [kPa]	K _m Factor [m/kg ^{1/3}]	(%)
	3.0 20.7	20.0 7.87	1
	3.6	7.87 17.9	2
	24.5	7.08	±
	4.9	14.6	5
	33.8	5.78	9
Eardrum	6.6	12.2	10
Rupture	<i>¥</i> 5.7	4.84	10
	9.0	10.3	20
	62.1	4,10	20
	15.0	8.0	50
	103.6	3.16	30
	74.4	3.9	99
	513.0	1.55	79

	Incident Pressure	K-Factor		Probability				
Effect	(psi)	$(ft/lb^{1/3})$	Minor ^a	Moderate ^b	Major ^c			
	[kPa]	$[m/kg^{1/3}]$	(%)	(%)	(%)			
	3.0	20.0	3.2	0.2	0			
	20.7	7.87	J.2	0.2				
	3.6	17.9	7.3	0.7	0			
	24.5	7.08	7.5	0.7				
	4.9	14.6	21.0	3.9	0			
	33.8	5.78	21.0					
Eardrum	6.6	12.2	41.3	12.8 29.8	0.2			
Rupture	45.7	4.84	41.5		0.2			
	9.0	10.3	63.7		1.5			
	62.1	4.10	03.7					
	15.0	8.0	88.8	65.0	15.1			
	103.6	3.16	00.0	05.0	13.1			
	74.4	3.9	100	99.8	97.8			
	513.0	1.55	100	99.0	97.0			
	Minor rupture includes minor slits, and linear disruption of the drum fibers producing a meshlike effect.							
b Moder	Moderate rupture consists of large tears, or multiple small holes or tears.							
c Major	Major rupture is total disruption of the drum with large flaps of drum.							

<u>Table V1.E8.T45</u>. <u>General Blast Effects on Personnel – Lung Damage</u>

Effect	Incident	
	Pressure	Pulse
	(psi)	Fuise Duration
	Incident	ms)
	Pressure	/ms)
	[kPa]	
	174	0.5
	1200	0.5
	94/	1
	6 / A	+
	31	<u>5</u>
Lung	214	7
Damage	22	10
	152	10
	15	
	103.4	7
	15	100
	103.4	100

	Incident	Pulse
TICC .	Pressure	Duration
Effect	(psi)	()
	[kPa]	(ms)
	191.0	0.2
	1,316.9	0.2
	87.6	0.5
	604.0	0.5
	50.0	1
	344.8	1
Thursday	32.5	2
Threshold	224.1	2
Lung Damage	19.3	5
(standing	133.1	5
person)	14.4	10
person	99.3	10
	12.1	20
	83.4	20
	10.9	50
	75.2	50
	10.5	100
	72.4	100

Table V1.E8.T56. General Blast Effects on Personnel – Lethality Due to Lung Rupture

Effect ^a	Weight (lbs)	Range (ft)	K Factor (ft/lb ^{1/3})	Incident Pressure (psi)	Pulse Duration	Positive Impulse (psi-ms)
Enoce	Weight [kg]	Range [m]	K _m -Factor [m/kg ^{1/3}]	Incident Pressure [kPa]	(MS)	Positive Impulse [kPa-s]
	8,000	35.8	1.79	386.9	8.8	412.5
Lethality	3,628.7	10.92	0.71	2,667.8	0.0	2,844.5
due to	27,000	99.8	3.33	197.1	51.1	665.6
Lung	12,247	30.42	1.32	738.3	31.1	4,589.2
Rupture	125,000	189.8	3.80	79.3	82.6	985.3
	56,699	57.85	1.51	546.6	02.0	6,793.8

Eethality due to lung rupture is caused by a combination of pressure and impulse. This combination will vary with the charge weight. In this example, the probability of lethality is assumed to be 99.9 percent.

	Probability	Weight	Range	K-Factor	Incident Pressure	Pulse Duration	Positive Impulse
Effect ^a	0/	(lbs)	(ft)	(ft/lb ^{1/3})	(psi)	()	(psi-ms)
	%	[kg]	[m]	$[m/kg^{1/3}]$	[kPa]	(ms)	[Pa-s]
		8,000	95.0	4.75	47.2	31.3	317.5
		3,628.7	29.0	1.88	325.4	31.3	2,189.1
	1	27,000	155.0	5.19	38.5	47.4	437.9
	1	12,247.0	47.2	2.06	265.4	47.4	3,019.2
		125,000	277.6	5.55	33.0	80.9	685.2
		56,699.0	84.6	2.20	227.5	00.9	4,724.2
	50	8,000	76.1	3.80	79.0	33.0	393.5
Lethality		3,628.7	23.2	1.51	544.7	33.0	2,713.1
Due to		27,000	128.4	4.28	60.1	47.8	526.7
Lung		12,247.0	39.1	1.70	414.4	47.0	3,631.5
Rupture		125,000	234.1	4.68	48.8	78.4	805.1
		56,699.0	71.4	1.86	336.5	70.4	5,551.0
		8,000	57.7	2.89	146.8	32.6	493.4
C		3,628.7	17.6	1.15	1,012.1	32.0	3,401.8
	99	27,000	103.8	3.46	97.9	50.8	643.2
		12,247.0	31.6	1.37	675.0	50.0	4,434.7
		125,000	195.8	3.92	73.8	81.8	956.5
		56,699.0	59.7	1.56	508.8	01.0	6,594.8

a Lethality due to lung rupture is caused by a combination of pressure and impulse. This combination will vary with the charge weight.

- V1.E8.2.2. <u>Fragments</u>. An important consideration in the analysis of the hazards associated with an explosion is the effect of any fragments produced. Although most common in HD 1.1 or HD 1.2 events, fragmentation may occur in any incident involving AE. Depending on their origin, fragments are referred to as "primary" or "secondary" fragments.
- V1.E8.2.2.1. Primary fragments result from the shattering of a container (e.g., shell casings, kettles, hoppers, and other containers used in the manufacture of explosives; rocket engine housings) in direct contact with the explosive. These fragments usually are small, initially travel at thousands of feet per second, and may be lethal at long distances from an explosion.
- V1.E8.2.2.2. Secondary fragments are debris from structures and other items in close proximity to the explosion. These fragments, which are somewhat larger in size than primary fragments and initially travel at hundreds of feet per second, do not normally travel as far as primary fragments.
- V1.E8.2.2.3. The earth cover of an underground facility may rupture and create a significant debris hazard.
- V1.E8.2.2.4. A hazardous fragment is one having an impact energy of 58 ft-lbs [79 joules] or greater.
- V1.E8.2.2.5. The hazardous fragment distance is the distance at which the areal density of hazardous fragments or debris becomes one per 600 ft² [55.7 m²].

V1.E8.2.3. Thermal Hazards

- V1.E8.2.3.1. <u>General</u>. Thermal hazards from an HD 1.1 event are generally of less concern than blast and fragment hazards.
- V1.E8.2.3.2. <u>Personnel</u>. It normally takes longer to incur injury from thermal effects than from either blast or fragmentation effects because both blast and fragmentation occur almost instantaneously. The time available to react to a thermal event increases survivability.
- V1.E8.2.3.3. <u>Structures, Material, and AE</u>. The primary thermal effect on structures, material, and AE is their partial or total destruction by fire. The primary concern with a fire involving AE is that it may transition to a more severe reaction, such as a detonation.

V1.E8.2.4. Ground Shock and Cratering

V1.E8.2.4.1. General

- V1.E8.2.4.1.1. In an airburst, there may be a downward propagation of ground shock and cratering may be reduced or eliminated.
- V1.E8.2.4.1.2. In a surface burst, ground shock is generated and cratering can be significant.

- V1.E8.2.4.1.3. A buried or partially buried detonation produces the strongest ground shock; however, if the explosion is deep enough, no crater will be formed.
- V1.E8.2.4.2. <u>Underground Facilities</u>. AE protection can be achieved by proper chamber spacing. An HD 1.1 explosion will produce ground shocks that may rupture the earth cover and eject debris. (See V5.E5.)

V1.E8.2.5. Expected Consequences

V1.E8.2.5.1. <u>Barricaded Aboveground Magazine (AGM) Distance - 6W^{1/3} ft [2.38Q^{1/3} m] - 27 psi [186.1 kPa]</u>

V1.E8.2.5.1.1. Effects at This Distance

- V1.E8.2.5.1.1.1. Unstrengthened buildings will be destroyed.
- V1.E8.2.5.1.1.2. Personnel will be killed by blast, being struck by debris, or impact against hard surfaces.
 - V1.E8.2.5.1.1.3. Transport vehicles will be overturned and crushed by the blast.
- V1.E8.2.5.1.1.4. Explosives-loaded vessels will be damaged severely, with propagation of explosion likely.
 - V1.E8.2.5.1.1.5. Aircraft will be destroyed by blast, thermal, and debris effects.
- V1.E8.2.5.1.2. <u>Control</u>. Barricades are effective in preventing immediate propagation of explosion by high-velocity, low-angle fragments. However, they provide only limited protection against any delayed propagation of explosives caused by a fire resulting from high-angle firebrands.

V1.E8.2.5.2. Barricaded ILD - $9W^{1/3}$ ft [3.57Q^{1/3} m] - 12 psi [82.7 kPa]

V1.E8.2.5.2.1. Effects at This Distance

- V1.E8.2.5.2.1.1. Unstrengthened buildings will suffer severe structural damage approaching total destruction.
- V1.E8.2.5.2.1.2. Personnel will be subject to severe injuries or death from direct blast, building collapse, or translation.
- V1.E8.2.5.2.1.3. Aircraft will be damaged beyond economical repair both by blast and fragments. If the aircraft are loaded with explosives, delayed explosions are likely to result from subsequent fires.

- V1.E8.2.5.2.1.4. Transport vehicles will be damaged heavily, probably to the extent of total loss.
- V1.E8.2.5.2.1.5. Improperly designed barricades or structures may increase the hazard from flying debris, or may collapse in such a manner as to increase the risk to personnel and equipment.
- V1.E8.2.5.2.2. <u>Control</u>. Barricading is required. Direct propagation of explosion between two explosive locations is unlikely when barricades are placed between them to intercept high-velocity, low-angle fragments. Exposed structures containing high-value, mission-critical equipment or personnel may require hardening.
 - V1.E8.2.5.3. Unbarricaded AGM Distance 11W^{1/3} ft [4.36Q^{1/3} m] 8 psi [55.3 kPa]

V1.E8.2.5.3.1. Effects at This Distance

- V1.E8.2.5.3.1.1. Unstrengthened buildings will suffer damage approaching total destruction.
- V1.E8.2.5.3.1.2. Personnel are likely to be injured seriously due to blast, fragments, debris, and translation.
 - V1.E8.2.5.3.1.3. There is a 15-percent risk of eardrum rupture.
- V1.E8.2.5.3.1.4. Explosives-loaded vessels are likely to be damaged extensively and delayed propagation of explosion may occur.
- V1.E8.2.5.3.1.5. Aircraft will be damaged heavily by blast and fragments; destruction by resulting fire is likely.
- V1.E8.2.5.3.1.6. Transport vehicles will sustain severe body damage, minor engine damage, and total glass breakage.
- V1.E8.2.5.3.2. <u>Control</u>. Barricading will significantly reduce the risk of propagation of explosion and injury of personnel by high-velocity, low-angle fragments.

V1.E8.2.5.4. <u>Unbarricaded ILD - 18W^{1/3} ft [7.14Q^{1/3} m] - 3.5 psi [24 kPa]</u>

V1.E8.2.5.4.1. Effects at This Distance

- V1.E8.2.5.4.1.1. Direct propagation of explosion is not expected.
- V1.E8.2.5.4.1.2. Delayed propagation of an explosion may occur at the ES, as either a direct result of a fire or as a result of equipment failure.

- V1.E8.2.5.4.1.3. Damage to unstrengthened buildings may approximate 50 percent or more of the total replacement cost.
 - V1.E8.2.5.4.1.4. There is a 2-percent chance of eardrum damage to personnel.
- V1.E8.2.5.4.1.5. Personnel may suffer serious injuries from fragments, debris, firebrands, or other objects.
- V1.E8.2.5.4.1.6. Fragments could damage the decks and superstructure of cargo ships and overpressure could buckle their doors and bulkheads on weather decks.
- V1.E8.2.5.4.1.7. Aircraft can be expected to suffer considerable structural damage from blast. Fragments and debris are likely to cause severe damage to aircraft at distances calculated from the formula $18W^{1/3}$ [7.2Q^{1/3}] when small quantities of explosives are involved.
- V1.E8.2.5.4.1.8. Transport vehicles will incur extensive, but not severe, body and glass damage consisting mainly of dishing of body panels and cracks in shatter-resistant window glass.
- V1.E8.2.5.4.2. <u>Control</u>. Suitably designed suppressive construction at the PES or protective construction at the ES may be practical for some situations. Such construction is encouraged when there is insufficient distance to provide the required protection.
- V1.E8.2.5.5. <u>PTRD (under 100,000 lbs of HE) 24W^{1/3} ft [9.52Q^{1/3} m] 2.3 psi [15.8 kPa]</u>

V1.E8.2.5.5.1. Effects at This Distance

- V1.E8.2.5.5.1.1. Unstrengthened buildings can be expected to sustain damage approximately 20 percent of the replacement cost.
- V1.E8.2.5.5.1.2. Occupants of exposed structures may suffer temporary hearing loss or injury from blast effects, building debris, and displacement.
- V1.E8.2.5.5.1.3. Although personnel in the open are not expected to be killed or seriously injured by blast effects, fragments and debris may cause some injuries. The extent of these injuries depends largely upon the PES structure and the amount and fragmentation characteristics of the AE involved.
- V1.E8.2.5.5.1.4. Vehicles on the road should suffer little damage, unless they are hit by a fragment or the blast causes a momentary loss of control.
- V1.E8.2.5.5.1.5. Aircraft may suffer some damage to the fuselage from blast and possible fragment penetration, but should be operational with minor repair.

- V1.E8.2.5.5.1.6. Cargo-type ships should suffer minor damage to deck structure and exposed electronics from blast and possible fragment penetration, but such damage should be readily repairable.
- V1.E8.2.5.5.2. <u>Control</u>. Barricading can reduce the risk of injury or damage due to fragments for limited quantities of AE at a PES. When practical, suitably designed suppressive construction at the PES or protective construction at the ES may also provide some protection.

V1.E8.2.5.6. PTRD (over 250,000 lbs HE) - $30W^{1/3}$ ft [11.9Q^{1/3} m] - 1.7 psi [11.7 kPa]

V1.E8.2.5.6.1. Effects at This Distance

- V1.E8.2.5.6.1.1. Unstrengthened buildings can be expected to sustain damage that may approximate 10 percent of their replacement cost.
- V1.E8.2.5.6.1.2. Occupants of exposed, unstrengthened structures may be injured by secondary blast effects, such as falling building debris.
- V1.E8.2.5.6.1.3. Pilots of aircraft that are landing or taking off may lose control and crash.
- V1.E8.2.5.6.1.4. Parked military and commercial aircraft will likely sustain minor damage due to blast, but should remain airworthy.
- V1.E8.2.5.6.1.5. Although personnel in the open are not expected to be killed or seriously injured by blast effects, fragments and debris may cause some injuries. The extent of these injuries will largely depend upon the PES structure, the NEW, and the fragmentation characteristics of the AE involved.
- V1.E8.2.5.6.2. <u>Control</u>. Barricading or the application of minimum fragmentation distance requirements may reduce the risk of injury or damage due to fragments for limited quantities of AE at a PES.
- $V1.E8.2.5.7. \ \ \, \underline{IBD-40W^{1/3} \ ft \ to \ 50W^{1/3} \ ft \ [15.87Q^{1/3} \ m \ to \ 19.8Q^{1/3} \ m] 1.2 \ psi \ to \ 0.90 \ psi} } \\ \underline{[8.3 \ kPa \ to \ 6.2 \ kPa]}$

V1.E8.2.5.7.1. Effects at This Distance

- V1.E8.2.5.7.1.1. Unstrengthened buildings can be expected to sustain damage that approximates five percent of their replacement cost.
- V1.E8.2.5.7.1.2. Personnel in buildings are provided a high degree of protection from death or serious injury; however, glass breakage and building debris may still cause some injuries.

V1.E8.2.5.7.1.3. Personnel in the open are not expected to be injured seriously by blast effects. Fragments and debris may cause some injuries. The extent of injuries will depend upon the PES structure and the NEW and fragmentation characteristics of the AE involved.

V1.E8.2.5.7.2. <u>Control</u>. Elimination of glass surfaces is the best control. If determined to be necessary, reducing the use of glass or the size of any glass surfaces and the use of blast-resistant glass will provide some relief. For new construction, building design characteristics, to include consideration of how any required glass surfaces are oriented and use of blast-resistant glass, can reduce glass breakage and structural damage.

V1.E8.3. HD 1.2 EFFECTS

V1.E8.3.1. Blast

V1.E8.3.1.1. HD 1.2, when not stored with HD 1.1 or HD 1.5, is not expected to mass detonate. In an incident involving HD 1.2, when stored by itself or with HD 1.3, HD 1.4, or HD 1.6 (an HD 1.2 event), AE can be expected to both explode sporadically and burn. Fire will propagate through the mass of the AE over time. Some AE may neither explode nor burn. Blast effects from the incident are limited to the immediate vicinity and are not considered to be a significant hazard.

V1.E8.3.1.2. An HD 1.2 event may occur over a prolonged period of time. Generally, the first reactions are relatively nonviolent and, typically, begin a few minutes after flames engulf the AE. Later reactions tend to be more violent. Reactions can continue for some time (hours), even after a fire is effectively out. Generally, smaller AE tends to react earlier in an incident than larger AE.

V1.E8.3.1.3. The results of an accidental explosion in an underground facility will depend on the type and quantity of munitions, the type of explosion produced, and the layout of the facility. Hazards created outside the underground facility will likely not be as severe as those produced by HD 1.1 or HD 1.3 material.

V1.E8.3.2. Fragments

V1.E8.3.2.1. The primary hazard from an HD 1.2 event is fragmentation. Fragmentation may include primary fragments from AE casings or secondary fragments from containers and structures. At longer ranges, primary fragments are the major contributors to fragment hazards.

V1.E8.3.2.2. During an HD 1.2 event, fragmentation may extensively damage exposed facilities. However, less fragmentation damage can be expected from a given quantity of HD 1.2 than would be expected from the corresponding quantity of HD 1.1 because not all the HD 1.2 will react.

V1.E8.3.3. Thermal Hazards

- V1.E8.3.3.1. An incident involving a quantity of HD 1.2 poses considerably less thermal risk to personnel than an incident involving corresponding quantities of either HD 1.1 or HD 1.3 because an HD 1.2 event's progressive nature allows personnel to immediately evacuate the area.
- V1.E8.3.3.2. A HD 1.2 event's progressive nature provides an opportunity for a fire suppression system, if installed, to put out a fire in its early stages.
- V1.E8.3.4. <u>Ejected Items</u>. In HD 1.2 events, a reaction may eject (lob) unreacted-AE or AE components from the event site. These ejected items may subsequently react.
- V1.E8.3.5. <u>Propelled Items</u>. In HD 1.2 events, some AE or AE components may become propulsive and travel well beyond IBD.
- V1.E8.3.6. <u>Firebrands</u>. In an incident involving only HD 1.2 or HD 1.2 with HD 1.4, firebrands are considered to be a hazard only in the immediate vicinity of the incident site.

V1.E8.3.7. Expected Consequences

- V1.E8.3.7.1. The expected consequences for HD 1.2 AE are similar to those for HD 1.1. The effects of HD 1.2 AE are NEW dependent.
- V1.E8.3.7.2. The principal hazard to personnel in the open, to aircraft, and to occupied vehicles is fragments.
- V1.E8.3.7.3. Airblast, fragment, and thermal hazards to buildings and parked aircraft or vehicles cannot be predicted reliably because the effects will depend on the MCE.

V1.E8.4. <u>HD 1.3 EFECTS</u>

- V1.E8.4.1. <u>Gas Pressures</u>. In an incident involving only HD 1.3 or HD 1.3 with HD 1.4 (an HD 1.3 event):
- V1.E8.4.1.1. Where sufficient venting is provided, gas pressures generated by the event are not a significant concern. Examples of sites with sufficient venting include open storage and structures where internal pressures do not exceed 1-2 psi [6.9-13.8 kPa] (non-confinement structure).
- V1.E8.4.1.2. Where venting is insufficient, internal gas pressures may be substantial. In such situations, these pressures may blow out vent panels or frangible walls and, in some instances, cause partial or complete structural failure.
- V1.E8.4.1.3. Where there is minimal venting and structural containment (extreme confinement), a detonation of the HD 1.3 may occur with effects similar to those of an HD 1.1 explosion. For example, HD 1.3 AE is considered HD 1.1 (mass explosion) for QD purposes when stored in underground chambers.

- V1.E8.4.2. <u>Fragments</u>. In an HD 1.3 event, fragments are considerably less hazardous than those produced by HD 1.1 and HD 1.2 events. Internal gas pressures may produce fragments from the bursting of containers or the rupture of containment facilities. In general, such fragments will be large and of low velocity. (For exceptions, see subparagraph V1.E8.4.1.3.)
- V1.E8.4.3. Thermal Hazards. In an HD 1.3 event, heat flux presents the greatest hazard to personnel and assets. Energetic materials in HD 1.3 articles include both fuel components and oxidizers. Burning these materials emits fuel-rich flammable gases, fine particles, or both. This unburned material may ignite when it comes in contact with air and cause a large fireball. This fireball will expand radially from the ignition site and could wrap around obstacles, even those designed to provide line-of-sight protection from HD 1.1 events. Shields and walls can be designed to provide protection from thermal effects. (See Enclosure 9 of this Volume.)
- V1.E8.4.3.1. The nominal spherical fireball that would be expected from the rapid burning of HD 1.3 can be calculated by $D_{FIRE} = 10 \text{ x W}_{EFF}^{1/3}$ where " D_{FIRE} " is the diameter of the fireball (ft) and " W_{EFF} " is the quantity of HD 1.3 involved (lbs), multiplied by a 20-percent safety factor (e.g., "W" of 100 lbs = " W_{EFF} " of 120 lbs) [D_{FIRE} (m) = 3.97 x W_{EFF} (kg) $^{1/3}$].
- V1.E8.4.3.2. In addition to the fireball itself, the thermal flux from the fireball can ignite fires out to IMD.
- V1.E8.4.4. <u>Propelled Items</u>. In an HD 1.3 event, some AE or AE components may become propulsive and travel well beyond IBD.
- V1.E8.4.5. <u>Firebrands</u>. In an HD 1.3 event, a severe fire-spread hazard may result from firebrands projected from the incident site. Firebrands can be expected to be thrown more than 50 ft [15.2 m] from an HD 1.3 event. Firebrands can ignite fires well beyond the distance to which a fireball poses a threat.

V1.E8.4.6. Expected Consequences

- V1.E8.4.6.1. Exposed personnel may receive severe burns from fireballs or flash burning in an HD 1.3 event. The hazard distance is dependent on the quantity and burning rate of the HD 1.3 involved.
- V1.E8.4.6.2. Buildings, vehicles, and aircraft may be ignited by radiant heat, sparks, or firebrands or may be damaged by heat (searing, buckling, etc.).
- V1.E8.4.6.3. Personnel in nearby buildings, vehicles, or aircraft may be injured unless evacuated before heat conditions reach hazardous levels.

V1.E8.5. <u>HD 1.4 EFFECTS</u>

- V1.E8.5.1. <u>Blast</u>. There is no blast associated with an incident involving only HD 1.4 (an HD 1.4 event).
- V1.E8.5.2. <u>Fragmentation</u>. An HD 1.4 event will not produce fragments of appreciable energy (i.e., greater than 14.8 ft-lbs [20 joules]). Fragments from HD 1.4S have energies less than or equal to 5.9 ft-lbs [8 joules].
- V1.E8.5.3. <u>Thermal Hazard</u>. AE given this designation are considered to provide only a moderate fire hazard. A fireball or jet of flame may extend 3 ft [1 m] beyond the location of the HD 1.4 event. A burning time of less than 330 seconds (5.5 minutes) for 220 lbs [100 kg] of the HD 1.4 AE is expected.
 - V1.E8.5.4. Firebrands. No fiery projections are expected beyond 50 ft [15.2 m].
- V1.E8.5.5. <u>CG S Items</u>. HD 1.4 AE assigned a CG S designation (see subparagraph V1.E6.2.2.13.) is the most benign of all AE. In an HD 1.4 event that only involves CG S, the expected blast, thermal, and projection effects will not significantly hinder firefighting or other emergency responses.
- V1.E8.5.6. <u>Expected Consequences</u>. There may be minor consequences (projection, fire, smoke, heat, or loud noise) beyond the AE itself.
- V1.E8.6. <u>HD 1.5 EFFECTS</u>. HD 1.5 effects are similar to those produced by HD 1.1, without the fragmentation effects.
- V1.E8.7. HD 1.6 EFFECTS. HD 1.6 effects are similar to those produced by HD 1.3.

PERSONNEL PROTECTION

- V1.E9.1. <u>SCOPE AND APPLICATION</u>. This enclosure establishes blast, fragment, and thermal hazards protection principles. It applies to all operations and facilities within an explosives safety QD arc in which personnel are exposed to AE hazards. Reference (g) contains design procedures to achieve personnel protection, protect facilities and equipment, and prevent propagation of explosions.
- V1.E9.2. <u>RISK ASSESSMENT</u>. The responsible DoD Component shall perform a risk assessment on new or modified operations and facilities involving AE. Based upon such an assessment, engineering design criteria for facilities and operations shall be developed for use in the selection of equipment, shielding, engineering controls, and protective clothing for personnel.
 - V1.E9.2.1. The risk assessment shall include:
 - V1.E9.2.1.1. Initiation sensitivity.
 - V1.E9.2.1.2. Quantity of materials.
 - V1.E9.2.1.3. Heat output.
 - V1.E9.2.1.4. Rate of burn.
 - V1.E9.2.1.5. Potential ignition and initiation sources.
- V1.E9.2.1.6. Protection capabilities of shields, various types of clothing, and fire protection systems.
 - V1.E9.2.1.7. Personnel exposure.
- V1.E9.2.2. New or modified facilities located within the IBD arc of any PES, and that include glass panels and contain personnel, shall have a glass breakage personnel hazards risk assessment conducted.

V1.E9.3. PERMISSIBLE EXPOSURES

- V1.E9.3.1. Accidental Ignition or Initiation of Explosives
- V1.E9.3.1.1. When a risk assessment indicates that there is an unacceptable risk from an accidental explosion or a flash fire, personnel shall be provided protection from blast, fragments, and thermal effects, to include respiratory and circulatory hazards.

- V1.E9.3.1.2. When required, personnel protection must limit incident blast overpressure to 2.3 psi [15.9 kPa], fragments to energies of less than 58 ft-lbs [79 joules], and thermal fluxes to 0.3 calories per square centimeter (cm²) per second [12.56 kilowatts (kW) per m²]-prevent the onset of second-degree burns (heat fluxes and exposure times experienced by personnel should be less than that given by the equation $t=200q^{-1.46}$ where "t" is the time in seconds that a person is exposed and "q" is the received heat flux in kilowatts (kW) per m²).
- V1.E9.3.1.3. K24 [K_m 9.52] distance provides the required level of protection for blast and thermal effects only.
- V1.E9.3.1.4. Shields that comply with Military Standard MIL-STD-398 (Reference (l)) provide acceptable protection for blast, thermal, and fragment effects.
- V1.E9.3.2. <u>Intentional Ignition or Initiation of AE</u>. At operations (e.g., function, proof, lot acceptance testing) where intentional ignition or initiation of AE are conducted and where shielding is required, as determined on a case-by-case basis by the DoD Component concerned, personnel protection shall:
 - V1.E9.3.2.1. Meet the requirements of subparagraph V1.E9.3.1.2.
- V1.E9.3.2.2. Limit overpressure levels in personnel-occupied areas to satisfy Military Standard MIL-STD-1474D (Reference (m)).
 - V1.E9.3.2.3. Contain or defeat all fragments.
- V1.E9.3.2.4. Limit thermal flux to $0.62t^{-0.7423}$ calories/cm²/second where "t" is the time in seconds that a person is exposed to the radiant heat and exposure time to prevent the onset of second-degree burns (heat fluxes and exposure times experienced by personnel should be less than that given by the equation $t=200q^{-1.46}$ where "t" is the time in seconds that a person is exposed and "q" is the received heat flux in kW/m^2). Shields that comply with Reference (1) provide acceptable protection.
- V1.E9.4. PROTECTIVE MEASURES. Personnel protection may be achieved by:
 - V1.E9.4.1. Eliminating or establishing positive control of ignition and initiation stimuli.
 - V1.E9.4.2. Using sufficient distance or barricades to protect from blast or fragments.
- V1.E9.4.3. Using fire detection and extinguishing systems (e.g., infrared actuated deluge system) in those areas where exposed, thermally energetic materials that have a high probability of ignition and a large thermal output are handled. Such systems shall maximize the speed of detection, have adequate capacity to extinguish potential flash fires in their incipient state, and maximize the speed of the application of the extinguishing agent.

- V1.E9.4.4. Using thermal shielding between the thermal source and personnel in AE operational areas, where it is essential for personnel to be present and the risk assessment indicates that an in-process thermal hazard exists. Any shielding used shall comply with Reference (l). When shielding is either not possible or inadequate, to include a failure to protect exposed personnel's respiratory and circulatory systems, augmentation with improved facility engineering design and personnel protective clothing and equipment may be necessary.
- V1.E9.4.5. Using thermal protective clothing that is capable of limiting bodily injury to first degree burns (0.3 calories/cm²/second [12.56 kW/m²]) prevent second-degree burns (heat fluxes and exposure times experienced by personnel should be less than that given by the equation $t=200q^{-1.46}$ where "t" is the time in seconds that a person is exposed and "q" is the received heat flux in kW/m²) with personnel taking turning-evasive action, when the maximum quantity of combustible material used in the operation is ignited.
- V1.E9.4.6. Using protective clothing capable of providing respiratory protection from the inhalation of hot vapors or any toxicological effects, when the risk assessment indicates adverse effects would be encountered from the inhalation of combustion products.
- V1.E9.4.7. Minimizing the number and size of glass panels in an ES and, if possible, orienting the ES to minimize blast loads on glass panels, when a risk assessment (see section V1.E9.2.) indicates that a glass hazard is present.
- V1.E9.4.7.1. When use of window panels is determined to be necessary and a risk assessment determines that there will be an associated glass hazard, blast-resistant windows of sufficient strength, as determined by an engineering analysis, shall be used for:
 - V1.E9.4.7.1.1. Existing ESs, upon major modification or modified operations.
- V1.E9.4.7.1.2. New construction; however, the use of glass panels in new construction should be avoided.
- V1.E9.4.7.2. The framing and sash of such panels shall be of sufficient strength to retain the panel in the structure for the expected blast loads from an explosion at any PES.
- V1.E9.5. QRA. A QRA tool for risk management of explosives storage and operating scenarios, and the associated exposures (related or unrelated personnel and facilities) to those scenarios, can provide for a comparison of risks prior to acceptance of risks associated with the selected scenarios. (See V6.E5. for additional information on QRA.)

HAZARD IDENTIFICATION FOR FIREFIGHTING AND EMERGENCY PLANNING

V1.E10.1. SCOPE AND APPLICATION

V1.E10.1.1. This enclosure establishes standard firefighting hazard identification measures to ensure a minimum practicable risk in fighting fires involving AE. These identification measures are based on the classification of AE fires into four fire divisions according to their predominant hazard. Guidelines are provided to DoD Components for the development of emergency plans, which include safety, security, and environmental protection. These plans shall be coordinated with local authorities.

V1.E10.1.2. The following are outside the scope of this enclosure and are the responsibility of the DoD Component:

V1.E10.1.2.1. Firefighting procedures.

V1.E10.1.2.2. Training of firefighting personnel.

V1.E10.1.2.3. Use and maintenance of firefighting equipment and vehicles.

V1.E10.1.2.4. Provision of water supply and alarm systems.

V1.E10.1.2.5. First-aid measures.

V1.E10.1.2.6. Other measures required in firefighting.

V1.E10.1.3. AE hazard symbols and supplemental symbols including CA symbols (see section V1.E10.4.) are for firefighting situations.

V1.E10.2. <u>FIRE DIVISIONS</u>. There are four fire divisions. Fire division 1 indicates the greatest hazard. The hazard decreases with ascending fire division numbers from 1 to 4 and is related to the HD as shown in Table V1.E10.T1.

<u>Table V1.E10.T47</u>. <u>Fire Divisions</u>

Fire Division	Predominant Hazard	HD
1	Mass explosion	1.1 and 1.5
2	Non-mass explosion, fragment producing	1.2 and 1.6
3	Mass fire, minor blast or fragment	1.3
4	Moderate fire, no blast or fragment	1.4

V1.E10.3. FIRE DIVISION SYMBOLS

V1.E10.3.1. The four fire divisions are represented by four distinctive symbols so that firefighting personnel can recognize the hazards. A fire division number is shown on each symbol. For the purpose of identifying these symbols from long range, the symbols differ in shape as shown in Table V1.E10.T28.

Table V1.E10.T₂₈. Fire Division Symbols

Shape	Fire Division Symbol
Octagon	1
Cross	2
Inverted Triangle	3
Diamond	4

V1.E10.3.2. The shape and dimensions of the symbols are shown in Figure V1.E10.F42. This shape and color scheme is consistent with United Nations, North Atlantic Treaty Organization, and International Maritime Organization requirements. For application on doors or lockers inside buildings, half-sized symbols may be used.

V1.E10.3.3. At the discretion of the DoD Components, circumstances (e.g., security) may make it undesirable to post fire symbols at an AE storage site.

V1.E10.4. CA AND CHEMICAL MUNITION HAZARD SYMBOLS

V1.E10.4.1. The storage of CAs and chemical munitions requires the use of chemical hazard symbols. These symbols (see Figures V1.E10.F23. and V1.E10.F34.) shall be used in conjunction with fire symbols, where appropriate. Some of the common CAs used in AE, the CG of that AE, and the chemical hazard symbols required in storage are specified in Table V1.E10.T39.

V1.E10.4.2. The following sections describe these symbols, the hazards indicated by the symbols, and the recommended protective clothing and equipment to be used for fighting fires involving these CAs and chemical munitions. The DoD Components shall determine protective clothing requirements for other than firefighting situations.

Figure V1.E10.F42. Fire Division Symbols

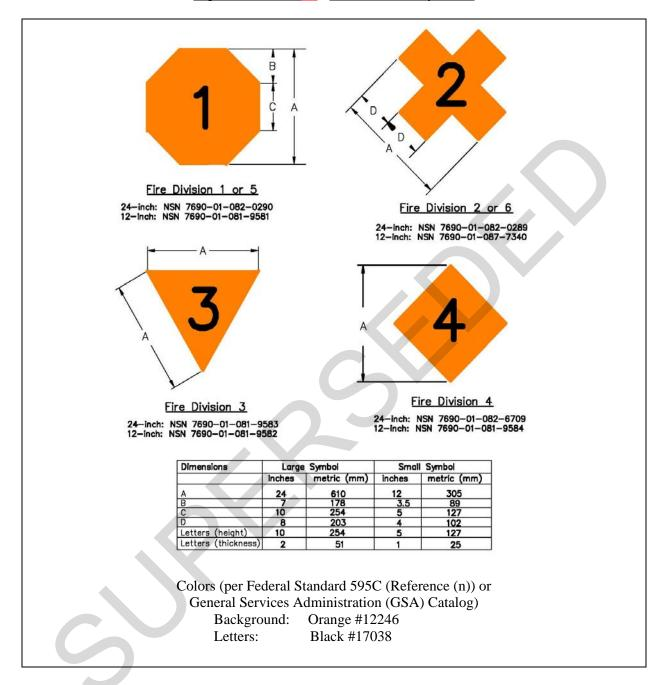
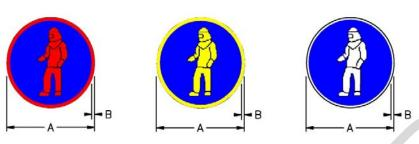


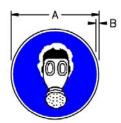
Figure V1.E10.F23. Chemical Hazard Symbols



Symbol 1. Wear full protective clothing. Background is blue, and figure and rim are as follows:

Red for Set 1 Protective Clothing: 24-inch: NSN 7690-01-081-9585 12-inch: NSN 7690-01-081-9585 12-inch: NSN 7690-01-082-0291

White for Set 3 Protective Clothing: 24-inch: NSN 7690-01-083-6272 12-inch: NSN 7690-01-081-9588



Symbol 2. Wear breathing apparatus.

Background is blue. Figure and rim are white. 24-inch: NSN 7690-01-081-9589 12-inch: NSN 7690-01-082-6710



Symbol 3. Apply no water.

Background is white. Circle and Diagonal are red. Figures are in black. 24-inch: NSN 7690-01-082-2254 12-inch: NSN 7690-01-082-0292

Dimensions	Large	Large Symbol		II Symbol
	inches	metric (mm)	inches	metric (mm)
A	24	610	12	305
В	.5	13	.25	6
С	2	51	1	25

Colors (per Reference (n) or GSA Catalog)

Red #11105

White #17875

Blue #15102

Black #17038

Yellow #13538

Figure V1.E10.F34. Supplemental Chemical Hazard Symbols



G-Type Nerve Agents

24-inch: NSN 7690-01-082-5418 12-inch: NSN 7690-01-081-7481



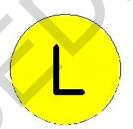
VX Nerve Agents

24-inch: NSN 7690-01-081-7483 12-inch: NSN 7690-01-081-7482



H-Type Mustard Agents

24-inch: NSN 7690-01-082-6713 12-inch: NSN 7690-01-083-1663



Lewisite

24-inch: NSN 7690-01-082-6715 12-inch: NSN 7690-01-082-6714

Colors (per Reference (n) or GSA Catalog)

Background: Yellow #13538

Letters: Black #17038, as follows:

12 inches [305 mm] high and 2 inches [51 mm] thick on a 24-inch [610-mm] diameter circle 6 inches [152 mm] high and 1 inch [25 mm] thick on a 12-inch [305-mm] diameter circle

Table V1.E10.T39. CG and Chemical Hazard Symbols Required for Storage of Chemical Ammunition and Substances

CAs and Munitions		Full Protective Clothing		Breathing Apparatus	Apply No	
		Set 1	Set 2 Set 3		rippurutus	Water
Toxic Agents ^b	K	X				
Tear Gas, O-Chlorobenzol	G		X			
Smoke, Titanium Tetrachloride	G		X			
Smoke, Sulphur trioxide-chlorosulphonic acid solution	G		X			
Smoke, Aluminum-zinc oxide- hexachloroethane					X	X
WP				X		
PWP				X		
Thermite or Thermate					X	X
Pyrotechnic Material (common name for a magnesium incendiary mixture with an agent symbol of "PT")			X		X	X
Calcium Phosphide	L				X	X
Signaling Smokes	G	4			X	
Isobutyl methacrylate with oil					X	
Napalm				X		X
TEA				X		X
 a See Enclosure 6 of this Volume for inform b Toxic agents without explosives components. 				assigned t	o HD 6.1 may be st	ored as CG

V1.E10.4.2.1. Set 1 of chemical hazard symbol 1 requires full protective clothing (see Figure V1.E10.F23. and Table V1.E10.T39.) and indicates the presence of highly toxic CAs that may cause death or serious damage to body functions. The following full protective clothing shall be used:

V1.E10.4.2.1.1. Service-certified protective gas mask.

V1.E10.4.2.1.2. Impermeable suit.

V1.E10.4.2.1.3. Impermeable hood.

V1.E10.4.2.1.4. Impermeable boots.

V1.E10.4.2.1.5. Impermeable undergarments.

V1.E10.4.2.1.6. Impermeable coveralls.

V1.E10.4.2.1.7. Impermeable protective footwear.

V1.E10.4.2.1.8. Impermeable gloves.

V1.E10.4.2.2. Set 2 of chemical hazard symbol 1 requires full protective clothing (see Figure V1.E10.F23. and Table V1.E10.T39.) and indicates the presence of harassing agents (riot control agents and smokes). Firefighting personnel equipped with normal heat-resistant clothing (e.g., bunker suit) and gas mask or SCBA do not require the set 2 protective clothing. For all others, the following protective clothing shall be used:

V1.E10.4.2.2.1. Service-certified protective gas masks or self-contained breathing apparatus (SCBA).

V1.E10.4.2.2.2. Permeable coveralls.

V1.E10.4.2.2.3. Protective gloves.

V1.E10.4.2.3. Set 3 of chemical hazard symbol 1 requires full protective clothing (see Figure V1.E10.F23. and Table V1.E10.T39.) and indicates the presence of WP or other spontaneously combustible material. Firefighting personnel equipped with normal heat-resistant clothing (e.g., bunker suit) and gas mask or SCBA do not require the set 3 protective clothing. For all others, the following protective clothing shall be used:

V1.E10.4.2.3.1. Service-certified protective gas masks or SCBA.

V1.E10.4.2.3.2. Flame-resistant coveralls.

V1.E10.4.2.3.3. Flame-resistant gloves.

V1.E10.4.2.4. Chemical hazard symbol 2 requires the wearing of a breathing apparatus (see Figure V1.E10.F23. and V1.E10.T39.) and indicates the presence of incendiary or readily flammable CAs that present an intense radiant heat hazard. Protective masks shall be used to prevent inhalation of smoke from burning incendiary mixtures.

V1.E10.4.2.5. Chemical hazard symbol 3 warns against applying water (see Figure V1.E10.F23. and V1.E10.T39.) and indicates a dangerous reaction will occur if water is used in an attempt to extinguish fire.

V1.E10.5. FIREFIGHTING MEASURES

V1.E10.5.1. General

- V1.E10.5.1.1. Firefighters should have a thorough knowledge of the hazards associated with AE fires and expected AE reactions. The DoD Component shall brief the firefighting forces and other essential personnel before approaching the scene of the fire. They shall be informed of the known hazards and conditions existing at the fire scene prior to proceeding to the fire location.
- V1.E10.5.1.2. Fires involving AE will be fought according to the HD, fire division, the progression of the fire, and the procedures specified by the DoD Component. Special firefighting instructions addressing AE hazards will be developed according to the needs of the DoD Component.
 - V1.E10.5.1.3. All fires in the vicinity of AE shall be immediately reported and:
 - V1.E10.5.1.3.1. Shall be fought if not involving AE.
- V1.E10.5.1.3.2. Shall not be fought if the fire involves AE, or is supplying heat to the AE, or is so large that it cannot be extinguished with the equipment at hand. Personnel shall be evacuated per paragraph V1.E10.5.2.
- V1.E10.5.2. <u>Emergency Withdrawal Distances</u>. Commanders are responsible for developing evacuation plans that include the applicable withdrawal distances as part of the installation's emergency planning. (See section V1.E10.6.)
- V1.E10.5.2.1. <u>Nonessential Personnel</u>. These emergency withdrawal distances are intended for application in emergency situations only and are not used for facility siting.
- V1.E10.5.2.1.1. The initial withdrawal distance for nonessential personnel shall be at least IBD for the PES involved. If the fire involves AE, AE involvement is imminent, or the fire is or may become uncontrollable, then use the emergency withdrawal distances listed in Table V1.E10.T410. The emergency withdrawal distances depend on fire involvement and on whether or not the HD, fire division, and quantity of explosives are known. If fire is not affecting AE or involvement is not imminent, then emergency authorities shall determine the withdrawal distance based on the situation at hand.
- V1.E10.5.2.1.2. Structures or protected locations offering equivalent protection for the distances in Table V1.E10.T410. may be used in lieu of relocating personnel from the structure or location to the specified emergency withdrawal distance.
- V1.E10.5.2.2. <u>Essential Personnel</u>. Emergency authorities on site shall determine the withdrawal distance for essential personnel at accidents. Emergency authorities shall determine the essential personnel.
- V1.E10.5.3. <u>Firefighting Involving CAs</u>. AE containing both explosives and CAs (see Table V1.E10.T39.) requires special attention and precautions in firefighting. Fires involving such AE

shall be fought IAW their fire division characteristics. Responding personnel must consider the additional hazards and precautions discussed in V6.E4. for the CAs involved.

Table V1.E10.T410. Emergency Withdrawal Distances for Nonessential Personnel^a

	Unknown Quantity	Known Quantity				
HD	(ft)	(ft)				
	[m]	[m]				
Unknown, located in facility,	4,000	4,000				
truck, or tractor trailer	[1,219]	[1,219]				
TT 1 1 4 12 21	5,000	5,000				
Unknown, located in railcar	[1,524]	[1,524]				
		For Transportation: $NEWQD \le 500 \text{ lbs}$: $D = 2,500 \text{ ft}$				
		$NEWQD \le 226.8 \ kg: \ D = 762 \ m$				
		NEWQD > 500 lbs: D = 5,000 ft for railcars D = 4,000 ft for other modes NEWQD > 226.8 kg:				
		D = 1,524 m for railcars				
	Same as unknown	D = 1,219 m for other modes				
	facility, truck,	For bombs and projectiles with caliber				
1.1 ^b and 1.5	trailer, or railcar as	5 inch [127 mm] or greater:				
	appropriate	D = 4,000 ft D = 1,219 m				
		For Facilities:				
		NEWQD \leq 15,000 lbs: D = 2,500 ft				
		$NEWQD \le 6,804 \text{ kg}: D = 762 \text{ m}$				
		15,000 lbs < NEWQD \leq 55,285 lbs: D = 4,000 ft				
		$6,804 \ kg < NEWQD \le 25,077 \ kg$: $D = 1,219 \ m$				
		NEWQD > 55,285 lbs: $D = 105W^{1/3}$				
		$NEWQD > 25,077 \text{ kg}: D = 41.65Q^{1/3}$				
1.2 ^b and 1.6	2,500	2,500				
1.2 allu 1.0	[762]	[762]				
1.2	600	Twice IBD with a 600 ft [183 m]				
1.3	[183]	minimum (V3.E3.T13)				
1.4	300	300				
1.4	[91.5]	[91.5]				
	*	otential flight range of propulsion units.				
b For HD 1.1 and HD 1.2 AE, if known, the maximum range that fragments and debris will be thrown (including the interaction effects of stacks of items, but excluding lugs, strongbacks, and/or nose and tail plates) may be used to replace the distances given.						
turi places) may be used to replace the distances given.						

- V1.E10.5.4. <u>Firefighting Involving Underground Storage Facilities</u>. Entry to underground storage facilities following a fire or explosion requires special precautions. Emergency personnel shall monitor for the presence of toxic fumes or oxygen-depleted atmospheres and evaluate structural damage during initial entry following an accident. Commanders shall develop written procedures that define actions to be taken in such emergency situations.
- V1.E10.6. <u>EMERGENCY PLANNING</u>. Installations or responsible activities shall develop SOPs or plans designed to provide safety, security, and environmental protection for accidents involving AE. Plans shall be coordinated with the applicable Federal, State, and local emergency response authorities (e.g., law enforcement, fire departments, and hospitals) and any established local emergency planning committees. The SOPs or plans shall include the following:
- V1.E10.6.1. Specific sections and guidance that address emergency preparedness, contingency planning, and security. For security, the SOPs or plans shall limit access to accident sites to trained and authorized personnel.
- V1.E10.6.2. Procedures that minimize the possibility of an unpermitted or uncontrolled detonation, release, discharge, or migration of AE out of any storage unit when such release, discharge, or migration may endanger human health or the environment.
- V1.E10.6.3. Provisions for prompt notification to emergency response and environmental agencies and the potentially affected public for an actual or potential detonation or uncontrolled release, discharge, or migration of AE that may endanger human health or the environment.
- V1.E10.6.4. Provisions for complying with sections 11001-11022 of title 42, United States Code (commonly known as the "Emergency Planning Community Right-To-Know Act (EPCRA)") (Reference (o))), and DoD or DoD Component implementing policies.

TERMINATION OF USE OF FACILITIES FOR STORING AE

- V1.E11.1. Each storage facility no longer used to store AE must undergo a process to ensure that AE and any visible explosives residues are removed within 180 days from the last use of the storage facility. This helps ensure that no threats to human health or the environment remain when the unit is no longer to be used to store AE. This process shall include the following:
 - V1.E11.1.1. Emptying the storage facility of all AE and related materials.
- V1.E11.1.2. Cleaning the storage facility, as required, to remove any visible explosives residue.
- V1.E11.1.3. Visually inspecting the storage facility for the presence of remaining ammunition or explosives or visible explosives residue by a knowledgeable individual appointed by the installation or responsible activity commander.
- V1.E11.1.4. Removing from the storage facility all fire and chemical hazard symbols and marking the storage facility as empty.
 - V1.E11.1.5. Securing the storage facility to prevent inadvertent use or access.
- V1.E11.1.6. Notifying the applicable emergency response and regulatory authorities of the change in the storage facility's use.
- V1.E11.1.7. Recording the date the storage facility was inspected, the name and position of the inspector, and the results in permanent real estate records.
- V1.E11.2. Ammunition storage units that have been used to store waste military munitions must also comply with the closure procedures in section V7.E5.6.

GLOSSARY

ABBREVIATIONS AND ACRONYMS

AE ammunition and explosives AGM aboveground magazine

CA chemical agent CG compatibility group

cm centimeter cm² square centimeter

DDESB Department of Defense Explosives Safety Board

DUSD(I&E) Deputy Under Secretary of Defense for Installations and Environment

ECM earth-covered magazine

EIDS extremely insensitive detonating substance

ES exposed site

ft foot or feet

ft² square foot or square feet

GSA General Services Administration

HC hexachlorethane
HD hazard division
HE high explosive

HEW high explosive weight

HPM high performance magazine

IAW in accordance with

IBD inhabited building distance

ILD intraline distance IMD intermagazine distance

JHCS Joint Hazard Classification System

kg kilogram kPa kilopascal

kph kilometers per hour

kW kilowatt

lbs pounds

m meter

m² square meter

MCE maximum credible event

MIL-STD Military Standard

mm millimeter mph miles per hour ms millisecond

NEQ net explosive quantity NEW net explosive weight

NEWQD net explosive weight for quantity-distance

NPW net propellant weight

PES potential explosion site
PETN pentaerythritol tetranitrate
psi pounds per square inch
PTRD public traffic route distance
PWP plasticized white phosphorus

QD quantity-distance

QRA quantitative risk assessment

RCS report control symbol

RDX cyclotrimethylenetrinitramine (also known as cyclonite, hexogen, or royal

demolition explosive)

SCBA self-contained breathing apparatus

SG sensitivity group

SOP standard operating procedure

TEA triethyl aluminum

TPA thickened triethyl aluminum

USD(AT&L) Under Secretary of Defense for Acquisition, Technology, and Logistics

WP white phosphorus



Department of Defense MANUAL

NUMBER 6055.09-M, Volume 2 February 29, 2008 Administratively Reissued August 4, 2010 Incorporating Change 1, April 6, 2012

USD(AT&L)

SUBJECT: DoD Ammunition and Explosives Safety Standards: Explosives Safety

Construction Criteria

References: See Enclosure 1

V2.1. PURPOSE

- V2.1.1. <u>Manual</u>. This Manual is composed of several volumes, each containing its own purpose, and administratively reissues DoD 6055.09-STD (Reference (a)). The purpose of the overall Manual, in accordance with the authority in DoD Directives 5134.01 and 6055.9E (References (b) and (c)), is to establish explosives safety standards (hereafter referred to as "standards") for the Department of Defense.
- V2.1.1.1. These standards are designed to manage risks associated with DoD-titled ammunition and explosives (AE) by providing protection criteria to minimize serious injury, loss of life, and damage to property.
- V2.1.1.2. Due to the size and complexity of this Manual, alternate paragraph numbering has been approved for use throughout. The initial numeric set (V#) refers to the volume number within the Manual; the second set (E#) refers to the enclosure number; and subsequent numbers refer to the section, paragraph, and subparagraph numbers. If there is no E#, the reference is to a section above the signature of the volume.
- V2.1.2. <u>Volume</u>. This Volume provides criteria for the construction of barricades and explosives facilities, to include criteria for facilities with reduced separation distances.

V2.2. APPLICABILITY. This Volume:

V2.2.1. Applies to:

V2.2.1.1. OSD, the Military Departments, the Office of the Chairman of the Joint Chiefs of Staff and the Joint Staff, the Combatant Commands, the Office of the Inspector General of the

Department of Defense, the Defense Agencies, the DoD Field Activities, and all other organizational entities within the Department of Defense (hereafter referred to collectively as the "DoD Components").

- V2.2.1.2. DoD-titled AE wherever it is located.
- V2.2.1.3. DoD personnel and property when potentially endangered by known host-nation or off-installation AE hazards.
 - V2.2.1.4. DoD facilities siting and construction, except as indicated in paragraph V2.2.2.
- V2.2.1.5. The evaluation of non-DoD explosives siting submissions on DoD installations (see section V4.E5.21.).
- V2.2.2. Provided the documentation requirements of paragraph V2.E2.3.5. are met, does not apply to:
- V2.2.2.1. Existing facilities, or those approved for construction under then-current editions of these standards. This exception applies for the balance of the useful lives of such facilities provided:
 - V2.2.2.1.1. The facility continues to be used for its intended purpose.
 - V2.2.2.1.2. The explosives safety hazards are not increased.
 - V2.2.2.1.3. Redesign or modification is not practicable.
- V2.2.2.1.4. The quantity of AE cannot be reduced for reasons of operational necessity.
- V2.2.2.2. Those planned facilities that do not meet these standards, but have been certified by the Heads of the DoD Components (see section V1.E3.4.) as essential for operational or other compelling reasons.
- V2.2.2.3. Other situations that, upon analysis by the Heads of the DoD Components and the Department of Defense Explosives Safety Board (DDESB), are determined to provide the required degree of safety through use of protective construction or other specialized safety features.

V2.3. DEFINITIONS

- V2.3.1. Abbreviations and Acronyms. See Glossary.
- V2.3.2. Terms. See Volume 8 of this Manual.

- V2.4. <u>POLICY</u>. As established in Reference (c) and consistent with peacetime, contingency, or wartime operational requirements and corresponding DoD military munitions requirements from the broadest and most fundamental explosives safety management perspective, it is DoD policy to:
- V2.4.1. Provide the maximum possible protection to people and property from the potential damaging effects of DoD military munitions (explosive and chemical). Applying the standards herein provides only the minimum protection criteria for personnel and property, and greater protection should always be provided when practicable.
- V2.4.2. Minimize exposures consistent with safe and efficient operations (i.e., expose the minimum number of people for the minimum time to the minimum amount of explosives or chemical agents).
- V2.5. RESPONSIBILITIES. See Enclosure 2.
- V2.6. <u>PROCEDURES</u>. See Enclosures 3 through 5. Criteria provided in this Manual are given in English units (e.g., foot or feet (ft), pounds (lbs), pounds per square inch (psi)), with metric equivalents shown in brackets (e.g., meters (m), kilograms (kg), kilopascals (kPa)).
- V2.7. <u>RELEASABILITY</u>. UNLIMITED. This Volume is approved for public release and is available on the Internet from the DoD Issuances Website at http://www.dtic.mil/whs/directives.
- V2.8. <u>EFFECTIVE DATE</u>. This Volume is effective upon its publication to the DoD Issuances Website.

Enclosures

- 1. References
- 2. Responsibilities
- 3. Electrical Standards
- 4. Lightning Protection
- 5. Construction Criteria Permitting Reduced Separation Distances

Glossary

TABLE OF CONTENTS

ENCLOSURE 1: REFERENCES	6
ENCLOSURE 2: RESPONSIBILITIES	7
UNDER SECRETARY OF DEFENSE FOR ACQUISITION, TECHNOLOGY, AND	
LOGISTICS (USD(AT&L))	
CHAIRMAN, DDESB	7
HEADS OF THE DoD COMPONENTS	7
ENCLOSURE 3: ELECTRICAL STANDARDS	8
GENERAL	8
HAZARDOUS LOCATIONS	8
SPECIAL OCCUPANCIES	8
STATIC ELECTRICITY	9
ELECTRIC SUPPLY SYSTEMS	9
SURGE PROTECTION FOR INCOMING CONDUCTORS	10
HAZARDS OF ELECTROMAGNETIC RADIATION TO ORDNANCE (HERO)	10
POSTING OF RF WARNING SIGNS	
ENCLOSURE 4: LIGHTNING PROTECTION	13
CRITERIA	13
LPS DESIGN AND INSTALLATION	13
INSPECTION, TESTING, TRAINING, AND MAINTENANCE	13
LIGHTNING PROTECTION EXCEPTIONS	14
ALTERNATE LPS	15
ENCLOSURE 5: CONSTRUCTION CRITERIA PERMITTING REDUCED	
SEPARATION DISTANCES	16
GENERAL	16
SPECIAL STRUCTURES	16
ABOVEGROUND MAGAZINES (AGM)	17
BARRICADES	17
ECM	25
BARRICADED OPEN STORAGE MODULES	26
HIGH-PERFORMANCE MAGAZINES (HPMs)	28
UNDERGROUND STORAGE FACILITIES	30
GLOSSARY	38
ABBREVIATIONS AND ACRONYMS	38

TABLES

	V2.E5.T1.	HD 1.1 IMD for Barricaded Open Storage Module	.30
		Chamber Separation Distances Required to Prevent Damage and Propagation	.36
FI	GURES		
	V2.E5.F1.	Determination of Barricade Length and Height to Prevent Prompt Propagation	
		Due to High-Velocity, Low-Angle Fragments	.20
	V2.E5.F2.	Determination of Barricade Length and Height for Barricaded ILD Protection	.21
	V2.E5.F3.	Portal Barricade Location, Height, and Width	.23
	V2.E5.F4.	Typical Eight-Cell Open Storage Module	.29
	V2.E5.F5.	Typical Underground Storage Facilities	.31
	V2.E5.F6.	Subparagraph V2.E5.8.3.5.1.2.1. Equations	.34
		Paragraph V2.E5.8.5. Equations	

REFERENCES

- (a) DoD 6055.09-STD, "DoD Ammunition and Explosives Safety Standards," February 29, 2008 (cancelled by Volume 1 of this Manual)
- (b) DoD Directive 5134.01, "Under Secretary of Defense for Acquisition, Technology, and Logistics (USD(AT&L))," December 9, 2005
- (c) DoD Directive 6055.9E, "Explosives Safety Management and the DoD Explosives Safety Board," August 19, 2005
- (d) National Fire Protection Association 70, "National Electrical Code®," current version
- (e) Under Secretary of Defense for Acquisition, Technology, and Logistics Memorandum, "Radio Frequency Identification (RFID) Policy," July 30, 2004
- (f) National Fire Protection Association 780, "Standard for the Installation of Lightning Protection Systems," current version
- (g) Department of Defense Explosives Safety Board, Technical Paper 15, Revision 3, "Approved Protective Construction," May 2010
- (h) U.S. Army Corps of Engineers Report HNDED-CS-S-95-01, "Guide for Evaluating Blast Resistance of Nonstandard Magazines," January 1995¹

¹ Available at www.ddesb.pentagon.mil.

RESPONSIBILITIES

- V2.E2.1. <u>UNDER SECRETARY OF DEFENSE FOR ACQUISITION, TECHNOLOGY, AND LOGISTICS (USD(AT&L))</u>. The USD(AT&L) shall provide overall policy guidance for the DoD Explosives Safety Management Program.
- V2.E2.2. <u>CHAIRMAN, DDESB</u>. The Chairman, DDESB, shall report to the Deputy Under Secretary of Defense for Installations and Environment (DUSD(I&E)) and, on behalf of the USD(AT&L) and the DUSD(I&E), shall collaborate with the Military Service-appointed voting DDESB members to maintain explosives safety standards.
- V2.E2.3. HEADS OF THE DoD COMPONENTS. The Heads of the DoD Components shall:
 - V2.E2.3.1. Implement these DoD explosives safety standards.
- V2.E2.3.2. Comply with applicable Federal and State laws and regulations. Where this Volume conflicts with such laws and regulations, ensure the safety of DoD personnel and the public while complying and notify the Chairman, DDESB, through the Component's board member, of the conflict. These standards are not intended to be so rigid as to prevent the DoD Components from accomplishing their assigned missions.
- V2.E2.3.3. Issue DoD Component guidance that implements these standards and provides DoD Component unique requirements.
- V2.E2.3.4. Send a copy of any implementing and supplementary guidance to these standards to the Chairman, DDESB.
- V2.E2.3.5. Document the exceptions described in paragraph V2.2.2. in permanent records. These records must include:
- V2.E2.3.5.1. The effective date the applicable DoD explosives safety standards were first published.
- V2.E2.3.5.2. The date the deviant facility was either approved, from an explosives safety viewpoint, for use or was first used in a manner deviating from the standard.

ELECTRICAL STANDARDS

- V2.E3.1. <u>GENERAL</u>. This enclosure establishes safety standards for the design and installation of electrical equipment and wiring for explosives environments.
- V2.E3.1.1. For the purposes of this Volume, the Department of Defense adopts Article 500 of the code "Hazardous (Classified) Locations" of the National Fire Protection Association (NFPA) 70 (Reference (d)), also known and hereafter referred to as the "National Electrical Code (NEC)". NEC establishes standards for the design and installation of electrical equipment and wiring for atmospheres containing combustible dusts, flammable vapors, or gasses that are comparably hazardous.
- V2.E3.1.2. This enclosure does not address extraordinarily hazardous situations (e.g., nitroglycerin manufacturing) that require special consideration and design features. In these situations, the DoD Components shall develop site-specific design criteria.
- V2.E3.2. <u>HAZARDOUS LOCATIONS</u>. NEC definitions of Class I, Division 1, and Class II, Division 1, hazardous locations are modified as follows for DoD explosives applications:
- V2.E3.2.1. Areas containing explosives dusts or explosives that may, through handling, produce dust capable of being dispersed in the atmosphere shall be regarded as Class II, Division 1.
- V2.E3.2.2. Areas in which explosives sublimation or condensation may occur shall be regarded as both Class I, Division 1, and Class II, Division 1.
- V2.E3.3. <u>SPECIAL OCCUPANCIES</u>. To ensure assignment to the proper hazardous location, class, and group, it is necessary to have knowledge of the properties of explosives involved. Minimum requirements include sensitivity to heat and spark and thermal stability.
- V2.E3.3.1. <u>Acceptable Approaches for Inadequate Protection</u>. If the properties of an explosive are such that Class I or Class II, or both, provide inadequate protection under prevailing conditions, use of any of the following approaches is acceptable:
 - V2.E3.3.1.1. Intrinsically safe equipment.
 - V2.E3.3.1.2. Purged or pressurized and suitably temperature-limited equipment.
 - V2.E3.3.1.3. Exclusion of electrical equipment from the hazardous atmosphere.

- V2.E3.3.1.4. Isolation of equipment from the hazardous atmosphere by means of dust, vapor, or gas-free enclosures with surface temperatures positively maintained at safe levels.
- V2.E3.3.2. <u>Underground Storage Facilities</u>. All wiring and electrical equipment in underground storage facilities shall, in addition to any other requirements of this enclosure, be of moisture and corrosion-resistant materials and construction unless a site-specific analysis indicates that such construction is not necessary. Underground facilities shall have emergency lighting systems to provide minimum illumination in the event of a power failure.
- V2.E3.4. <u>STATIC ELECTRICITY</u>. Personnel and equipment in hazardous locations (section V2.E3.2.) and locations where static sensitive electro-explosive devices (EEDs) are exposed shall be grounded in a manner that effectively discharges static electricity and prevents static electricity accumulations that may be capable of initiating dusts, gases, vapors, or exposed EEDs. Permanent equipment in contact with conductive floors and tabletops shall not be considered grounded. Static grounds shall be bonded to the facility's grounding system. (See Enclosure 4 of this Volume.)
- V2.E3.5. <u>ELECTRIC SUPPLY SYSTEMS</u>. There may be mutual hazards when potential explosion sites (PESs) are located near electric supply lines. To protect against these hazards, the following separation requirements apply to all new construction (public traffic route distance (PTRD) and inhabited building distance (IBD) specified in paragraphs V2.E3.5.3. and V2.E3.5.4. are based on airblast overpressure only; fragment distances do not apply):
- V2.E3.5.1. Electric lines serving explosives operating facilities shall be installed underground from a point not less than 50 ft [15.3 m] away from such facilities.
- V2.E3.5.2. Overhead electric service lines shall be no closer to combustible PES or to an open PES than the length of the electric lines between the nearest service poles and the length of the nearest service pole. An exception is when an effective means (e.g., line spacers, weights) is provided to ensure that energized lines on breaking cannot come into contact with the facility or its appurtenances.
- V2.E3.5.3. Electric distribution lines carrying less than 69 kilovolts (kV), the tower or poles supporting those lines, and unmanned electrical substations shall be no closer to PESs than PTRD. Lesser distance is permitted by Enclosure 3 of Volume 3 of this Manual for the placement of electrical substations and transformers that support explosives areas.
- V2.E3.5.4. Electric transmission lines carrying 69 kV or more and the tower or poles supporting them shall be located no closer to the PES than:
- V2.E3.5.4.1. IBD, if the line in question is part of a grid system serving a large off-base area.

- V2.E3.5.4.2. PTRD, if loss of the line does not create serious social or economic hardships.
- V2.E3.5.5. Electric transmission lines that can be interrupted without loss of power (i.e., power is rerouted through existing lines or networks) shall be separated from explosives sites in accordance with (IAW) paragraph V2.E3.5.2.

V2.E3.6. SURGE PROTECTION FOR INCOMING CONDUCTORS

- V2.E3.6.1. An AE facility shall include surge protection for all incoming conductors. The surge protection must include suppression at the entrance to the facility from each wire to ground. All other metallic utility lines and pipes must be electrically connected to the structural steel of the building just before they enter the AE facility.
- V2.E3.6.2. Any conductors, shielded cabling, power cabling, and communication lines shall be buried underground in metal conduit for a minimum of 50 ft [15.3 m] before entering an AE facility.
- V2.E3.7. <u>HAZARDS OF ELECTROMAGNETIC RADIATION TO ORDNANCE (HERO)</u>. Military munitions (at times, also referred to as ordnance or AE) containing electrically initiated devices (EIDs) (e.g., exploding foil initiators, laser initiators, burn wires, fusible links, hot bridge wires, carbon bridges, and conductive compositions) shall be designed or protected such that electromagnetic radiation (EMR) does not cause an inadvertent initiation, degradation, or disablement. Both direct radio frequency (RF) induced actuation of the EID or electrical coupling to and triggering of the associated firing circuits can occur, especially in a tactical radiated electromagnetic environment (EME).
- V2.E3.7.1. <u>Certification of Military Munitions</u>. During acquisition, HERO evaluation and certification of military munitions shall be accomplished, both for routine employment mission profiles and for any anticipated joint- or combined-operational employment to include all phases of the life-cycle EMEs identified in subparagraph V2.E3.7.1.2.
- V2.E3.7.1.1. <u>Recertification of Military Munitions</u>. HERO certification shall be accomplished when legacy military munitions are redesigned or before military munitions are employed in an EME for which they were not previously HERO certified.
- V2.E3.7.1.2. <u>Life Cycle EME</u>. Minimally, HERO certification shall involve evaluation without adverse effects to military munitions in an EME relevant to all life cycle configurations. This life cycle is referred to as the stockpile-to-safe-separation sequence or S4, and can consist of up to six distinct phases: transportation/storage, assembly/disassembly, handling/loading, staged, platform-loaded, and immediate post-launch.
- V2.E3.7.1.3. <u>HERO Database</u>. All data from HERO evaluations shall be compiled in a centralized data repository to support the Joint Spectrum Center Ordnance Electromagnetic

Environmental Effects Risk Assessment Database for subsequent use in information applications supporting the DoD Components.

- V2.E3.7.2. <u>EME Controls</u>. The DoD Components shall take measures (e.g., identifying susceptibilities, quantifying EMEs, evaluating risks associated with operating procedures, and establishing tailored emission control instructions) to ensure that HERO effects on military munitions are resolved during the planning of joint or combined operations and training exercises.
- V2.E3.8. <u>POSTING OF RF WARNING SIGNS</u>. Areas where the levels of RF electromagnetic fields constitute a radiation hazard to military munitions or to flammable materials located in areas where radiation hazards to military munitions exist shall be clearly marked with warning signs or labels for mobile emitters.
- V2.E3.8.1. <u>HERO Warning Signs</u>. Warning signs shall be posted at any location where radar equipment or other possible sources of EMR might create the potential for premature initiation of military munitions. Warning signs shall be placed along transportation routes approaching military munitions operations (e.g., missile assembly, ammunition pier) at designated locations. Warning signs should alert operators of mobile or portable emitter systems to a potential hazard and restrictions when using these emitters (e.g., radios, cellular telephones) past the designated point.
- V2.E3.8.2. <u>HERO Warning Labels</u>. Warning labels may be affixed to all operated portable or mobile emitter systems to alert the user of the potential hazard if the emitter is operated closer than the prescribed safe separation distance for the military munitions-related operation of concern where appropriate.

V2.E3.8.3. Radio Frequency Identification (RFID)

- V2.E3.8.3.1. USD(AT&L) Memorandum (Reference (e)) mandates the use of RFID technology. Reference (e) also mandates that Services quantify the mutual effects of the devices with respect to HERO.
- V2.E3.8.3.2. Prior to using electronic equipment that intentionally generates RF energy to identify or track military munitions or for use within a military munitions storage or operating facility (e.g., assembly or disassembly, build-up areas), the using Service shall evaluate and certify such equipment for use. The certification process shall involve comparing the device's radiated emission characteristics with respect to a military munition's potential susceptibility and determining a safe separation distance.
- V2.E3.8.3.2.1. If the system does not have a HERO impact that requires a safe separation distance for military munitions, the Service certifying agent shall issue a HERO certification (unrestricted) to the program manager (PM), acquisition manager (AM), or installation activity (IA) and forward a copy of the certification to the Service testing agent and proponent for publications related to the affected military munition.

V2.E3.8.3.2.2. If the system is determined to have a limited impact that will not impose operational restrictions or diminish the capability of the automatic identification technology (AIT) equipment to be used as intended and requires a safe separation distance for military munitions, the Service certifying agent shall issue a HERO certification (with restrictions) to the PM, AM, or IA and forward a copy of the certification to the Service testing agent and proponent for publications related to the affected military munition.

V2.E3.8.3.2.3. If the system can adversely affect military munitions to the extent that managing HERO will impose undue operational restrictions or the restrictions (e.g., required safe separation distances) placed on the system will diminish the capability of the equipment to be used as intended, the Service certifying agent shall issue a letter rejecting HERO certification and notifying the PM, AM, or IA of the need to either fix the equipment or, in the case of an operational requirement, request a waiver of the HERO certification requirements. Should the PM choose to fix the AIT equipment, the HERO certification request shall be reprocessed upon evaluation by the Service testing agent.

ENCLOSURE 4

LIGHTNING PROTECTION

- V2.E4.1. <u>CRITERIA</u>. This enclosure provides the minimum explosives safety criteria for the design, installation, inspection, testing, training, and maintenance of lightning protection systems (LPSs). The Department of Defense has selected the LPS criteria of NFPA 780 (Reference (f)), as modified herein, including <u>Annex K (Protection of Structures Housing Explosive Materials)</u>, Annex D (Inspection and Maintenance of Lightning Protection Systems), and Annex E (Ground Measurement Techniques) for AE facilities. Reference (f) shall apply regardless of any statements of nonapplicability contained within Reference (f). Annex criteria shall supersede main body criteria. <u>Properly maintained LPSs are required for AE facilities</u>.
- V2.E4.2. <u>LPS DESIGN AND INSTALLATION</u>. LPSs used to protect DoD AE must be designed and installed using the rolling sphere method with a radius of 100 ft [30.5 m] or less IAW <u>Annex K of Reference (f)</u> Chapter 8 of Reference (f). All DoD AE facilities must be protected; section 8.1.1 of Reference (f) does not apply.
- V2.E4.2.1. <u>Sideflash Protection</u>. Protection from sideflash caused by lightning shall be obtained by either separation distance or bonding IAW Reference (f). In addition, fences, *gates*, and railroad tracks located within 6 ft [1.9 m] of a structure's LPS shall be bonded to the structure's LPS.
- V2.E4.2.2. <u>Earth Electrode System</u>. Earth electrode systems dissipate the current from a lightning strike to ground. Earth electrode systems may be concrete-encased electrodes, ground loop conductors, radials, grounding rods, ground plates, a conductor immersed in nearby saltwater, chemical grounds that are installed for the purpose of providing electrical contact with the earth, or combinations of these.
- V2.E4.2.3. <u>Surge Protection</u>. Surge protection devices shall be installed, IAW Reference (f), at all points where electrical or electronic system conductors enter or exit an AE facility.
- V2.E4.2.4. <u>Underground Storage Facilities</u>. An underground storage site only requires protection against lightning for exposed or partially exposed parts. Lightning protection requirements shall be considered on a site-specific basis.

V2.E4.3. INSPECTION, TESTING, TRAINING, AND MAINTENANCE

V2.E4.3.1. <u>Visual Inspection</u>. <u>Sections 8.9.6 and 8.9.7 of Reference (f) do not apply</u>. LPSs shall be periodically inspected at a frequency determined by each DoD Component. The maximum interval between LPS visual inspections shall be 1 year or an interval determined by a continuously validating statistical model determined by the DoD Component and approved by the DDESB.

- V2.E4.3.2. <u>Electrical Tests</u>. LPSs shall be electrically tested when placing a new facility into service and after any facility modification that may have affected the system. The maximum interval between LPS electrical testing shall be 2 years or an interval determined by a continuously validating statistical model determined by the DoD Component and approved by the DDESB. LPSs shall be tested IAW Annex D of Reference (f), and shall meet the values specified in subparagraphs V2.E4.3.2.1. and V2.E4.3.2.2.
- V2.E4.3.2.1. <u>Bonding (Resistance) Tests</u>. A maximum resistance value of 1 ohm is permitted across each bond.
- V2.E4.3.2.2. <u>Earth Electrode Tests</u>. The maximum resistance to earth shall not exceed 25 ohms. The DoD Components shall establish guidance for situations (e.g., lack of top soil, desert conditions) where the maximum resistance cannot be met.
- V2.E4.3.2.3. <u>Test Equipment</u>. Test instruments shall be in good working order and calibrated IAW manufacturers' recommendations.
- V2.E4.3.3. <u>Records and Data</u>. Records and test measurement data of resistance to earth and bonding tests shall be kept on file for the last six inspection cycles.
- V2.E4.3.4. <u>Training</u>. Each DoD Component shall establish training requirements for personnel conducting LPS maintenance, inspection, and testing for AE facilities.
- V2.E4.3.5. <u>Maintenance</u>. Maintenance shall be performed to ensure that the integrity of the LPS conforms with the criteria of Reference (f). *Properly maintained LPSs are required for all AE facilities*.
- V2.E4.4. <u>LIGHTNING PROTECTION EXCEPTIONS</u>. *Paragraphs V2.E4.4.1. through V2.E4.4.6. supersede section 8.1.3 of Reference (f)*. Exceptions to the LPS criteria in sections V2.E4.1. through V2.E4.3 are:
- V2.E4.4.1. An LPS is not required if all of the conditions in subparagraphs V2.E4.4.1.1. through V2.E4.4.1.3. are met.:
- V2.E4.4.1.1. Explosives facilities are served by an approved local lightning warning system (as determined by each DoD Component) permitting AE operations to be terminated before a thunderstorm is within 10 miles [16 kilometers] of the installation.
- V2.E4.4.1.2. All personnel are evacuated to a shelter location providing protection equivalent to PTRD based on airblast overpressure only (minimum fragment distances do not apply).
- V2.E4.4.1.3. The resulting damage and loss from a lightning strike is acceptable to the DoD Component.

- V2.E4.4.2. An LPS is not required for facilities containing only AE that cannot be initiated by lightning, and where no fire hazard exists, as determined by the DoD Component and approved by the DDESB.
- V2.E4.4.3. An LPS is not required for AE facilities where personnel are not expected to sustain injury; at the same time, the resulting economic loss of the structure, its contents, and surrounding facilities is acceptable to the DoD Component.
- V2.E4.4.4. The DoD Components shall establish guidance when airfield or flight-line criteria conflicts with LPS requirements.
- V2.E4.4.5. Earth-covered magazines (ECMs) that constitute a metallic cage, as defined in Annex K Chapter 8 of Reference (f), and do not contain any energized or unbonded metallic penetrations, do not require earth resistance testing.
- V2.E4.4.6. Large catenary systems that cannot conform to the bonding distances calculated from the equations provided in Reference (f) shall be considered under the alternate LPS criteria in section V2.E4.5. Engineering analyses shall be provided to ensure that variances from Reference (f) provide equivalent protection. The DoD Components shall validate engineering analyses prior to submitting to DDESB for approval.
- V2.E4.5. <u>ALTERNATE LPS</u>. If other LPSs for AE facilities are used, they shall offer equivalent protection. The DDESB must approve use of nonstandard lightning protection schemes or nonstandard lightning protection test methods that provide equivalent protection.

ENCLOSURE 5

CONSTRUCTION CRITERIA PERMITTING REDUCED SEPARATION DISTANCES

V2.E5.1. GENERAL

- V2.E5.1.1. This enclosure contains DoD standards for construction of ECMs, barricades, barricaded open storage modules, special structures, earth-filled, steel bin-type barricades known as ARMCO, Inc. revetments, and underground storage facilities. Facilities constructed per this enclosure:
 - V2.E5.1.1.1. Are permitted to use reduced separation distance criteria.
 - V2.E5.1.1.2. Must meet the criteria of Enclosures 3 and 4 of this Volume.
- V2.E5.1.2. Construction features and location are important safety considerations in planning facilities. The effects of potential explosions may be altered significantly by construction features that limit the amount of explosives involved, attenuate blast overpressure or thermal radiation, and reduce the quantity and range of hazardous fragments and debris. Proper location of exposed sites (ESs) in relation to PESs helps minimize unacceptable damage and injuries in the event of an incident. The major objectives in facility planning shall be to:
- V2.E5.1.2.1. Protect against explosion propagation between adjacent bays or buildings and protect personnel against death or serious injury from incidents in adjacent bays or buildings. The construction of separate buildings to limit explosion propagation, rather than the use of either protective construction or separation of explosives within a single building, should be considered when safety would be greatly enhanced or cost would be significantly reduced.
 - V2.E5.1.2.2. Protect assets when warranted.
- V2.E5.1.3. Protective construction, such as hardening an ES or constructing a PES to suppress explosion effects to provide an appropriate degree of protection, may allow a reduction of the separation distances required by quantity-distance (QD) tables. The rationale and supporting data that justify any such QD reduction shall be submitted to the DDESB with the site and general construction plans for approval (see section V1.E5.1.)
- V2.E5.1.4. New construction of previously DDESB-approved 7-Bar and 3-Bar (structural strength designations) ECMs must meet the minimum requirements of the current revisions of the approved drawings.
- V2.E5.2. <u>SPECIAL STRUCTURES</u>. The DDESB has approved reduced QD for structures and containers listed in Table AP1-4. of DDESB Technical Paper 15 (Reference (g)).

V2.E5.3. <u>ABOVEGROUND MAGAZINES (AGM)</u>. There are no DDESB construction criteria for AGM. However, such structures must meet the criteria of Enclosures 3 and 4 of this Volume.

V2.E5.4. BARRICADES

V2.E5.4.1. General

- V2.E5.4.1.1. Properly constructed and sited barricades and undisturbed natural earth have explosives safety applications for protecting against low-angle fragments and reducing shock overpressure loads very near the barricade. Barricades provide no protection against high-angle fragments or lobbed AE. If the barricade is destroyed in the process of providing protection, then secondary fragments from the destroyed barricade must also be considered as part of a hazards analysis.
- V2.E5.4.1.2. To reduce hazards from high-velocity, low-angle fragments, the barricade must be placed between the PES and the ES so that the fragments of concern impact the barricade before the ES. The barricade must be thick enough so that it reduces fragment velocities to acceptable levels and high enough so that it intercepts the ballistic trajectories of the fragments of concern.
- V2.E5.4.1.3. A barricade placed between a PES and an ES interrupts the direct line-of-sight motion of the shock wave. If the barricade has sufficient dimensions and is located close enough to the ES, there may be significant reductions in shock loading to selected areas of the ES.

V2.E5.4.2. <u>Barricade Designs</u>

- V2.E5.4.2.1. <u>DDESB-Approved Designs</u>. Chapter 6 of Reference (g) lists DDESB-approved designs and construction materials for barricades. Use of these barricades satisfies barricading criteria.
- V2.E5.4.2.2. <u>Alternate Barricade Designs</u>. Alternate barricade designs (e.g., earth-filled steel bin) may be approved by the DDESB, provided that testing or analysis demonstrates their effectiveness in stopping high-velocity, low-angle fragments.
- V2.E5.4.2.3. <u>Barricade Size and Orientation to Prevent Prompt Propagation Due to High-Velocity, Low-Angle Fragments</u>. The location, height, and length of a barricade to prevent prompt propagation due to high-velocity, low-angle fragments shall be determined as follows:
- V2.E5.4.2.3.1. <u>Location</u>. The barricade may be placed anywhere between the PES and the ES; however, placing it closer to either the PES or ES will provide slightly greater asset protection. For AE stacks of different height (elevation), the location shall determine the barricade's required height.
 - V2.E5.4.2.3.2. Height. To determine the required barricade height:

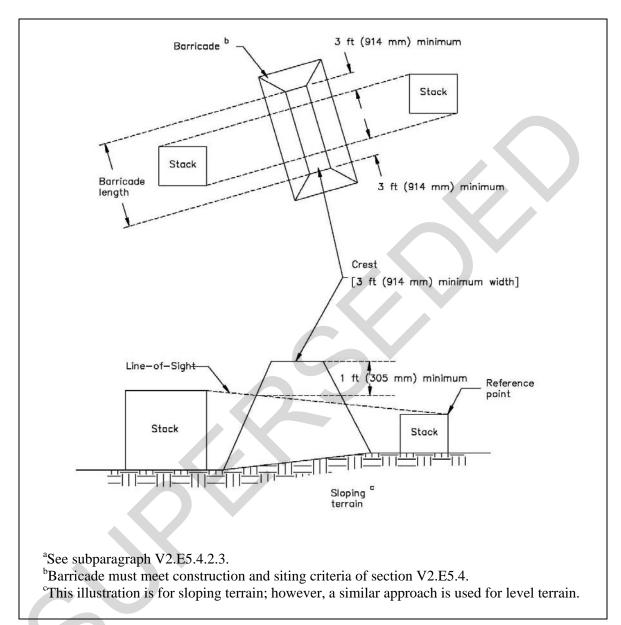
- V2.E5.4.2.3.2.1. Establish a reference point at the top of the far edge of one of the two AE stacks between which the barricade is to be constructed. When both stacks are of equal height, the reference point may be established on either stack. If the tops of the two stacks are not of equal height (elevation), the reference point shall be on the top of the lower stack. To preclude building excessively high barricades between AE stacks of different height (elevation), the barricade should be located as close as possible to the lower stack. (See Figure V2.E5.F1.)
- V2.E5.4.2.3.2.2. Draw a line from the reference point to the highest point of the other stack (line-of-sight).
- V2.E5.4.2.3.2.3. The barricade's height shall be such that the entire width of the barricade crest is at least 1 ft [0.3 m] above the line-of-sight as established in subparagraph V2.E5.4.2.3.2.2. The barricade height shall be measured at the time of construction and at intervals throughout the life of the barricade to ensure that the specified thickness and height of the barricade are maintained. If the specified thickness and height of the barricade are not maintained, the AE stack height shall be reduced as necessary or the AE stacks shall be resited appropriately. Consideration should be given to making the barricade higher than required for safety purposes to account for accuracy of storage practices regarding AE stack heights, potential mission changes (requiring higher AE stacks), and barricade settling, erosion, etc., that could seriously degrade AE storage capability.
- V2.E5.4.2.3.3. <u>Length</u>. The barricade's length shall be determined per Figure V2.E5.F1.
- V2.E5.4.2.4. Barricade Size and Orientation for Barricaded Intraline Distance (ILD) Protection. The location, height, and length of a barricade shall be determined as follows:
- V2.E5.4.2.4.1. <u>Location</u>. The barricade may be placed anywhere between the PES and the ES. The location shall determine the barricade's required height.
 - V2.E5.4.2.4.2. Height. To determine the required barricade height:
- V2.E5.4.2.4.2.1. Establish a reference point at the top of the far edge of one of the two AE stacks between which the barricade is to be constructed. When both stacks are of equal height, the reference point may be established on either stack. If the tops of the two stacks are not of equal height (elevation), the reference point shall be on the top of the lower stack. To preclude building excessively high barricades, the barricade should be located as close as possible to the stack on which the reference point was established. (See Figure V2.E5.F2.)
- V2.E5.4.2.4.2.2. Draw a line from the reference point to the highest point of the other stack.
- V2.E5.4.2.4.2.3. Draw a second line from the reference point forming an angle of two degrees above the line.

- V2.E5.4.2.4.3. <u>Length</u>. The barricade's length shall be determined per Figure V2.E5.F2.
- V2.E5.4.2.5. <u>Barricade Size and Orientation for Protection Against Overpressure</u>. General procedures to predict pressure mitigation versus barricade design and location have not been developed. However, based on direct-experimental work, the overpressure loading on a surface area shielded by a barricade is reduced by approximately 50 percent when the following conditions are met:
- V2.E5.4.2.5.1. <u>Location</u>. The barricade's standoff is within two barricade heights of the protected area.
- V2.E5.4.2.5.2. <u>Height</u>. The top of the barricade is at least as high as the top of the protected area.
- V2.E5.4.2.5.3. <u>Length</u>. The length of the barricade is at least two times the length of the protected area.

V2.E5.4.3. <u>Barricade Construction Materials</u>

- V2.E5.4.3.1. Materials for earthen barricades shall be reasonably cohesive and free from harmful (toxic) matter, trash, debris, and stones heavier than 10 lbs [4.54 kg] or larger than 6 inches [152 millimeters (mm)] in diameter. The larger of acceptable stones shall be limited to the lower center of fills. Earthen material shall be compacted and prepared, as necessary, for structural integrity and erosion control. Solid or wet clay or similar types of soil shall not be used in barricades because they are too cohesive. If it is impossible to use a cohesive material (e.g., in sandy soil), the barricade shall be finished with a suitable material (e.g., geotextiles, gunnite) that shall not produce hazardous debris, but shall ensure structural integrity.
- V2.E5.4.3.2. The slope of an earthen barricade must be two horizontal to one vertical, unless erosion controls are used. Earthen barricades with slopes no greater than one and one half horizontal to one vertical that were approved prior to 1976 may continue to be used. However, renovations to these facilities shall meet the two horizontal to one vertical slope criteria when feasible.

<u>Figure V2.E5.F1.</u> <u>Determination of Barricade Length and Height to Prevent Prompt Propagation Due to High-Velocity, Low-Angle Fragments^a</u>



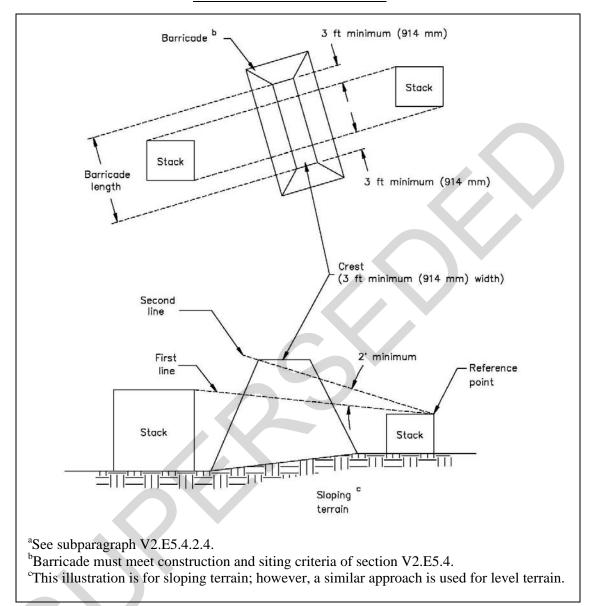


Figure V2.E5.F2. Determination of Barricade Length and Height for Barricaded ILD Protection^a

V2.E5.4.4. <u>Portal Barricades for Underground Storage Facilities</u>. Portal barricades allow reduction in IBD for underground magazines. Criteria for the location and construction of portal barricades are illustrated in Figure V2.E5.F3 and include:

V2.E5.4.4.1. <u>Location</u>. Portal (entry or exit) barricades shall be located immediately in front of an outside entrance or exit to a tunnel leading to an explosives storage point. The portal barricade should be centered on the extended axis of the tunnel that passes through the portal and shall be located a distance of not less than one and not more than three tunnel widths from the portal. The actual distance should be no greater than that required (based on the turning radius and operating width) to allow passage of any vehicles or materials-handling equipment that may need to enter the tunnel.

V2.E5.4.4.2. <u>Height</u>. The height of the barricade, along its entire width, shall be sufficient to intercept an angle of 10 degrees above the extended height of the tunnel.

V2.E5.4.4.3. Width and Length

- V2.E5.4.4.3.1. The width of the central face typically equals the width of the tunnel at the portal.
- V2.E5.4.4.3.2. The front face (i.e., the face toward the entry or exit) shall be vertical and concave in plan view, consisting of a central face oriented perpendicular to the tunnel axis and wing walls.
- V2.E5.4.4.3.3. The wing walls shall be of sufficient width so that the entire barricade length intercepts an angle of 10 degrees (minimum) to the right and left of the extended tunnel width.
- V2.E5.4.4.4. <u>Construction</u>. To withstand the impact of debris ejected from the tunnel, the front face (including wing walls) shall be constructed of reinforced concrete, with a minimum thickness equal to 10 percent of the barricade height, but in no case less than 12 inches [30.5 centimeter (cm)]. The concrete wall shall have a spread footing of sufficient width to prevent significant settlement. In addition, the central wall, wing walls, and footing shall be structurally tied together to provide stability. The backfill behind the concrete wall may be composed of any fill material, to include rock rubble from the tunnel excavation, with a maximum particle size of 6 inches [15.2 cm] within the area extending out to 3 ft [0.9 m] from the rear face of the wall.

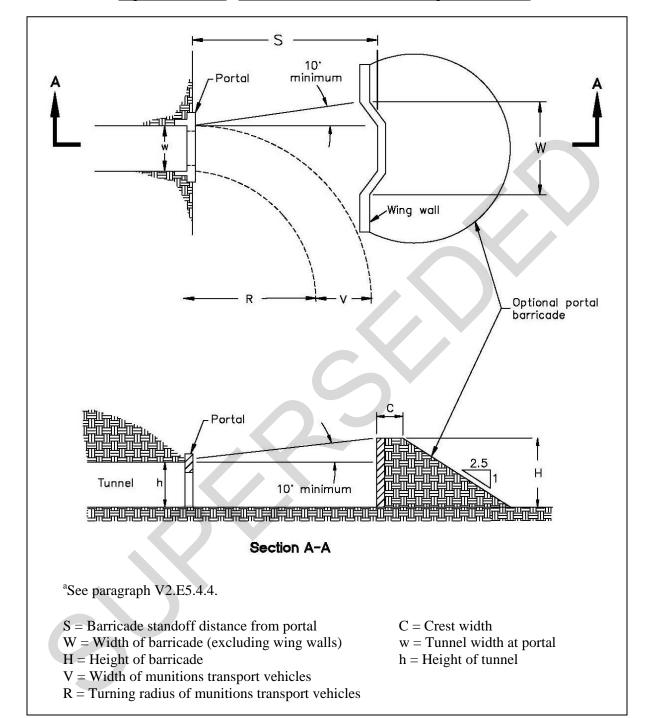


Figure V2.E5.F3. Portal Barricade Location, Height, and Width^a

V2.E5.4.5. <u>Earth-Filled, Steel Bin-Type Barricades (ARMCO, Inc. Revetments or Equivalent)</u> for Outside Storage

V2.E5.4.5.1. These barricades are earth-filled steel bins used to separate AE awaiting scheduled processing (e.g., AE on a flight line associated with aircraft parking or loading

- operations or the temporary positioning of AE awaiting transfer to preferred, long-term storage). These barricades, which are also used to separate explosive-loaded aircraft, are normally used to form a series of cells. They are designed to limit the maximum credible event (MCE), for QD siting purposes, of AE properly positioned in separate cells by preventing prompt detonation transfer to adjacent cells.
- V2.E5.4.5.2. There are limitations of ARMCO, Inc. revetment cells (see paragraph C6.2.7.3. of Reference (g)).
- V2.E5.4.5.2.1. ARMCO, Inc. revetments cells are approved for storage of any hazard division (HD) 1.1 and HD 1.2 AE assigned to sensitivity groups 1 through 4, as discussed in paragraph V1.E6.2.3 of Volume 1 of this Manual. In addition, storage of HD 1.3, HD 1.4, or HD 1.6 items is approved.
- V2.E5.4.5.2.2. When properly sited, these cells prevent prompt detonation transfer; however, all assets in the series of cells are at risk of loss. Although a revetment is effective in limiting the blast loading of an adjacent ES to that produced by the largest contents of a single cell, there is a significant probability that the contents of many of the cells will be damaged or destroyed by the initial and subsequent fire and explosion events. The extent of such losses increases with the amount of explosives present.
 - V2.E5.4.5.3. There are two types of ARMCO, Inc. revetments.
- V2.E5.4.5.3.1. Type A revetments, which must be a minimum of 7 ft [2.1 m] thick, can be used to limit the MCE in a series of cells to the largest quantity in a single cell, provided the quantity in the single cell does not exceed 30,000 lbs net explosive weight (NEW) [13,608 kg net explosive quantity (NEQ)].
- V2.E5.4.5.3.2. Type B revetments, which must be a minimum of 5.25 ft [1.6 m] thick, can be similarly used to limit the MCE, provided no cell contains more than 5,000 lbs NEW [2,268 kg NEQ].
- V2.E5.4.5.4. For ARMCO, Inc. revetments to be used effectively, the following conditions must be met:
 - V2.E5.4.5.4.1. The criteria shown in Figure V2.E5.F1. shall be applied.
- V2.E5.4.5.4.2. AE shall be positioned no closer than 10 ft [3.1 m] from cell walls, no closer than 3 ft [0.9 m] from the end of the wing walls, and no higher than 2 ft [0.6 m] below the top of cell walls.
- V2.E5.4.5.4.3. AE shall be distributed over the available area within the cell, rather than being concentrated in a small area.
- V2.E5.4.5.4.4. AE stored in a cell in quantities near the maximum NEW limit shall not be configured into a single row of pallets, stacks, or trailers.

- V2.E5.4.5.4.5. The storage of AE in flammable outer-pack configurations shall be minimized.
- V2.E5.5. <u>ECM</u>. An ECM's primary purpose is to protect AE. To qualify for the default intermagazine distance (IMD) in Table V3.E3.T6 of Volume 3 of this Manual, an ECM, acting as an ES, must not collapse. Although substantial permanent deformation of the ECM may occur, sufficient space should be provided to prevent the deformed structure or its doors from striking the contents.
- V2.E5.5.1. ECMs may be approved for storage of up to 500,000 lbs NEW [226,795 kg NEQ] of HD 1.1 IAW Table V3.E3.T5 of Volume 3 of this Manual. Reference (g) provides listings of the various types of ECMs that have been constructed. These magazines are identified by their structural strength designator (i.e., 7-Bar, 3-Bar, or undefined). Table AP1-1. of Reference (g) lists the 7-Bar and 3-Bar ECM designs that are currently approved for new construction.
- V2.E5.5.1.1. If an ECM's drawing number(s) are not listed in Reference (g), it shall be treated as an undefined ECM until a structural analysis is performed to show that the ECM qualifies for another structural strength designation, or support documentation is provided to prove the ECM had been approved by the DDESB with a different structural strength designation.
- V2.E5.5.1.2. For existing, arch-shaped undefined ECMs, U.S. Army Corps of Engineers (USACE) Report HNDED-CS-S-95-01 (Reference (h)) may be used to determine if an undefined ECM could qualify as a 7-Bar or a 3-Bar ECM.
- V2.E5.5.1.3. DDESB approval is required prior to any change in an ECM's structural strength designator.
- V2.E5.5.1.4. Certain ECMs, above ground storage magazines, and containers have been approved with reduced NEWs or reduced QDs, and these are listed in Table AP1-4. of Reference (g). Use of these structures or containers requires that their use and siting meet all conditions and restrictions specified in the design and approval documentation, as described in Reference (g).
 - V2.E5.5.2. ECMs must be designed to withstand the following:
- V2.E5.5.2.1. Conventional (e.g., live, dead, snow) loads for the barrel of an arch-shaped ECM.
- V2.E5.5.2.2. Conventional (e.g., live, dead, snow) and blast-induced loads for the roof of a flat-roofed ECM.

- V2.E5.5.2.3. Conventional (e.g., live, dead, snow) loads for the rear wall of an archshaped ECM and the rear and side walls of a flat-roofed ECM.
 - V2.E5.5.2.4. Expected blast loads, as applicable, follow:
- V2.E5.5.2.4.1. On the head wall and door of 3-Bar ES ECMs is a triangular pulse with peak overpressure of 43.5 psi [3 bars, 300 kPa] and impulse of 11.3W^{1/3} psi-milliseconds (psi-ms) [100 NEQ in kilograms (Q)^{1/3} Pascal-seconds (Pa-s)].
- V2.E5.5.2.4.2. On the head wall and door of 7-Bar ES ECMs is a triangular pulse with peak overpressure of 101.5 psi [7 bars, 700 kPa] and impulse of $13.9W^{1/3}$ psi-ms [$123Q^{1/3}$ Pa-s].
- V2.E5.5.2.4.3. On the roof of a flat-roofed undefined, 3-Bar, or 7-Bar ES ECM is a triangular pulse with peak overpressure of 108 psi [7.5 bars, 745 kPa] and impulse of $19W^{1/3}$ psims [170Q^{1/3} Pa-s].
 - V2.E5.5.3. Earth-cover for ECMs shall meet the following requirements:
- V2.E5.5.3.1. Earth cover shall be reasonably cohesive and free from harmful (toxic) matter, trash, debris, and stones heavier than 10 lbs [4.54 kg] or larger than 6 inches [152 mm] in diameter. Solid or wet clay or similar types of soil shall not be used as earth cover because they are too cohesive. The larger of acceptable stones shall be limited to the lower center of fills and shall not be used for earth cover over magazines. The earthen material shall be compacted and prepared, as necessary, for structural integrity and erosion control. If it is impossible to use a cohesive material (e.g., in sandy soil), the earth cover over ECMs shall be finished with a suitable material (e.g., geotextiles, gunnite) that will ensure structural integrity.
- V2.E5.5.3.2. The earth fill or earth cover between ECMs may be either solid or sloped. A minimum of 2 ft [0.61 m] of earth cover shall be maintained over the top of each ECM. If the specified thickness and slope of earth on the ECM is not maintained, the ECM shall be sited as an AGM.

V2.E5.6. BARRICADED OPEN STORAGE MODULES

- V2.E5.6.1. As depicted in Figure V2.E5.F4, a module is a barricaded area composed of a series of connected cells with hard surface (e.g., concrete, packed earth, engineered materials) storage pads separated from each other by barricades. Although a light metal shed or other lightweight fire retardant cover may be used for weather protection for individual cells, heavy structures (e.g., reinforced concrete, dense masonry units) or flammable material shall not be used.
- V2.E5.6.2. The maximum NEW [NEQ] permitted to be stored within each cell is 250,000 lbs [113,398 kg].

- V2.E5.6.3. Module storage is considered a temporary expedient and may be used as the DoD Component concerned determines necessary. However, from an explosives safety and reliability standpoint, priority shall be given to the use of ECMs for items requiring protection from the elements, long-term storage, or high-security protection.
- V2.E5.6.4. Storage shall be limited to AE that will not promptly propagate explosions or mass fire between modules, and that are not susceptible to firebrands and fireballs. These restrictions allow storage at K-factor (English system) (K)1.1 [K-factor (metric system) (K) $_{\rm m}$ 0.44] separation.
 - V2.E5.6.4.1. Only the following AE are approved for modular storage:
- V2.E5.6.4.1.1. High-explosive bombs (fuzed or unfuzed, with or without fins) and similarly cased HD 1.1 AE when stored on nonflammable pallets.
- V2.E5.6.4.1.2. The following items when contained in nonflammable shipping containers:

V2.E5.6.4.1.2.1. 30 mm and smaller AE.

V2.E5.6.4.1.2.2. Cluster bomb units.

V2.E5.6.4.1.2.3. Inert AE components.

V2.E5.6.4.1.2.4. HD 1.4 AE.

- V2.E5.6.4.2. Module storage of AE items in flammable outer-packaging configurations shall be minimized. AE items in flammable outer-packaging configurations must be covered with fire retardant material. Combustible dunnage or other flammable material shall not be stored either in, or within, 100 ft [30.5 m] of modules.
- V2.E5.6.4.3. When fire retardant materials are used to cover AE items stored in modules, ventilation shall be provided between the covers and the stored AE items to minimize the effects of solar heating upon the stored AE.
- V2.E5.6.4.4. AE stored in each module shall normally be limited to one type of item, unless the DoD Component concerned authorizes mixed storage.

V2.E5.6.5. Barricade requirements:

V2.E5.6.5.1. All barricades used in forming the module shall meet the requirements in section V2.E5.4. The width or length of the stack of AE (controlled by the pad size of the cell) and the distances between the stack and the top of the barricade influences the minimum barricade height requirement. The heights listed in Table V2.E5.F4 are the minimum requirements for barricade locations. These minimum heights are based upon the storage pad sizes and the separations shown. When feasible, barricade heights should be increased.

- V2.E5.6.5.2. The centerlines of barricades between cells of the module shall be located at a point halfway between adjacent AE storage pads. Back and end (outside) barricades shall be located at the same distance from the pads as those between the cells.
- V2.E5.6.5.3. When selecting a site for a module, maximum advantage should be taken of natural topographical barriers. When used, natural barriers shall provide the same level of protection as the barricade shown in Figure V2.E5.F4.
- V2.E5.6.6. Table V2.E5.T1 provides the minimum pad sizes necessary to store the net explosive weight for quantity-distance (NEWQD) indicated. The pad's size may need to be adjusted to accommodate specific AE. This adjustment will impact the required barricade height (see footnote b of Table V2.E5.T1).
- V2.E5.6.7. The only restriction on the arrangement of cells within a module and of groups of modules is that cell openings may not face each other, unless they are either barricaded or meet QD criteria for an unbarricaded AGM (see Table V3.E3.T6 of Volume 3 of this Manual).
- V2.E5.7. <u>HIGH-PERFORMANCE MAGAZINES (HPMs)</u>. HPMs allow a reduction in encumbered land by limiting the MCE to a quantity considerably less than that stored in the HPM. HPMs are to be constructed per Naval Facilities Engineering Command guidance, as outlined in Table AP1-1. of Reference (g), and are to be sited at the IMD provided by Table V3.E3.T6. HPM separation walls protect against fire propagation between internal storage areas. Although IMD provides nearly complete asset protection between HPMs (MCE = 60,000 lbs [27,216 kg] maximum), AE damage may occur to about K9 [K_m 3.57] from a donor NEW > 350,000 lbs [158,757 kg].

Eight-cell Side and rear barricades module Road Barricaded front and side 3 ft — minimum Unbarricaded zones, if needed zones (914 mm) Post and plank 3 ft 3 ft minimum (914 mm) minimum (914 mm) Barricade^c Gutter Barricades^c Storage pad Hardstand 12 ft typical 4 ft typical (1219 mm) Roadway d width (3658 mm) SECTION A-A (Not to scale) ^aSee section V2.E5.6. ^bNumber of cells, cells' NEWQD, pad size (P), distance between cells (C) and modules (M), and minimum barricade heights can vary. (See Table V2.E5.T1.) ^cRefer to section V2.E5.4. for barricade design criteria and alternate barricade designs. ^dRoadway width determined by the DoD Components.

Figure V2.E5.F4. Typical Eight-Cell Open Storage Module^{a,b}

Table V2.E5.T1. HD 1.1 IMD for Barricaded Open Storage Module

NEWQD	Minimum Pad-to-Pad Separation Distance ("C" and "M" in V2.E5.F4) ^{a, b}	Maximum Pad Dimension ("P" in V2.E5.F4) Width or Depth	Minimum Height Above Top of Stack ^c	
(lbs)	(ft)	(ft)	(ft)	
[kg]	[m]	[m]	[m]	
50,000	41	30	2	
22,680	12.5	9.1	0.6	
70,000	45	30	2	
31,751	13.9	9.1	0.6	
100,000	51	30	2	
45,359	15.7	9.1	0.6	
150,000	58	30	2	
68,039	18.0	9.1	0.6	
200,000	64	30	2	
90,718	19.8	9.1	0.6	
200,000	64	40	2.5	
90,718	19.8	12.2	0.8	
250,000	69	40	2.5	
113,398	21.3	12.2	0.8	
250,000	69	50	3	
113,398	21.3	15.2	0.9	
a English equations (EQNs) (W in lbs, D in ft) $D = 1.1W^{1/3}$ $W = D^3/1.33$ EQN V2.E5.T1-1 $EQN V2.E5.T1-2$				
Metric EQNs (Q in kg, D in m) $D = 0.44Q^{1/3} \text{ where D is in m and Q is in kg}$ $Q = D^3/0.083 \text{ where Q is in kg and D is in m}$ EQN V2.E5.T1-4 $EQN V2.E5.T1-4$ $EQN V2.E5.T1-4$				
c Barricade height is based upon storage pad size. When "P" exceeds 50 ft [15.2 m], then the barricade height shall be increased by 6 inches [152 mm] for each 10 ft [3.05 m] increase of "P."				

V2.E5.8. <u>UNDERGROUND STORAGE FACILITIES</u>

V2.E5.8.1. General Design Considerations

V2.E5.8.1.1. Underground storage facilities may consist of a single chamber or a series of connected chambers and other protective construction features. The chambers may be either excavated or natural geological cavities. Figure V2.E5.F5 shows the layout of several typical underground facilities. To qualify as an underground facility, the minimum distance from the perimeter of a storage area to an exterior surface shall be greater than 0.25 $W^{1/3}$ [0.10 $Q^{1/3}$]. This

minimum distance normally, but not always, equals the thickness of the earth cover. If this criterion cannot be met, the facility must be sited as an AGM.

V2.E5.8.1.2. Design of new underground storage facilities must take into account site conditions, storage requirements, and operational needs. Once these are established, a design may be developed based on the USACE definitive drawing, DEF 421-80-04, discussed in Chapter 5 of Reference (g). Special features (e.g., debris traps, expansion chambers, closure blocks, portal barricades, and constrictions) may be incorporated in the design of underground storage facilities to reduce the IBD for debris and airblast. The specifications for these special features are also given in USACE definitive drawing, DEF 421-80-04, and their effects are discussed in paragraphs V2.E5.8.2. through V2.E5.8.5.

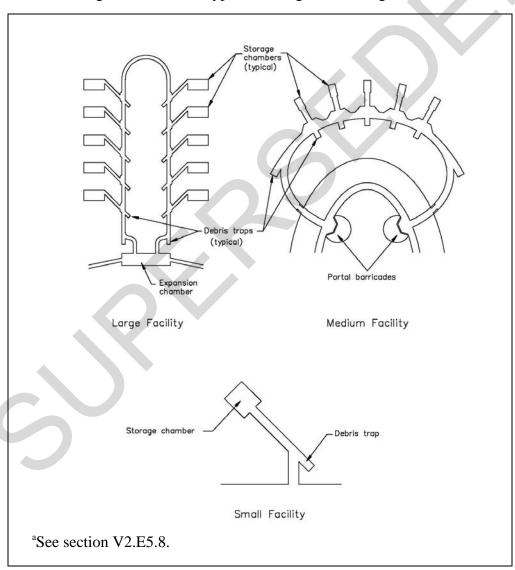


Figure V2.E5.F5. Typical Underground Storage Facilities^a

- V2.E5.8.2. <u>Debris Mitigation</u>. Debris IBD may be reduced through the use of debris traps, expansion chambers, high-pressure closures, and portal barricades. Use of barricades with any of the features addressed in subparagraphs V2.E5.8.2.1 through V2.E5.8.2.4. will lower the debris hazard to a level where QD considerations for debris are not required.
- V2.E5.8.2.1. <u>Debris Traps</u>. Debris traps are pockets excavated in the rock at or beyond the end of sections of tunnel that are designed to catch debris from a storage chamber detonation. Debris traps should be at least 20 percent wider and 10 percent taller than the tunnel leading to the trap, with a depth (measured along the shortest wall) of at least one tunnel diameter. To be effective, debris traps must be designed to contain the full potential volume of debris, based on the maximum capacity of the largest storage chamber.
- V2.E5.8.2.2. <u>Expansion Chambers</u>. Expansion chambers are very effective in entrapping debris, as long as the tunnels entering and exiting the chambers are either offset in axial alignment by at least two tunnel widths, or enter and exit the chambers in directions that differ by at least 45 degrees. To be effective, expansion chambers that are intended to entrap debris must be designed to contain the full potential volume of debris, based on the maximum capacity of the largest storage chamber.
- V2.E5.8.2.3. <u>Portal Barricades</u>. Portal barricades provide a means of reducing IBD from debris by obstructing the path of the debris as it exits the tunnel.
- V2.E5.8.2.4. <u>High-Pressure Closures</u>. High-pressure closures are large blocks constructed of concrete or other materials that can obstruct or greatly reduce the flow of blast effects and debris from an explosion from or into a storage chamber. For chamber loading density (w) of about 0.625 lb/cubic feet (ft³) [10 kg/cubic meter (m³)] or above, closure blocks will contain 40 percent or more of the explosion debris within the detonation chamber, provided that the block is designed to remain intact. If a closure block fails under the blast load, it will produce a volume of debris in addition to that from the chamber itself. However, because the block's mass and inertia are sufficient to greatly reduce the velocity of the primary debris, the effectiveness of other debris-mitigating features (e.g., debris traps, expansion chambers, and barricades) is increased.
- V2.E5.8.3. <u>Airblast Mitigation</u>. Special features that may be used in underground storage facilities to reduce airblast IBD include:
- V2.E5.8.3.1. <u>Facility Layouts</u>. A facility's layout and its volume control the external airblast effects.
- V2.E5.8.3.1.1. In a single-chamber facility with a straight access tunnel leading from the chamber to the portal, which is commonly called a "shotgun" magazine, the blast and debris are channeled to the external area as if fired from a long-barreled gun. In this type of facility design, airblast mitigation, given a fixed NEWQD, can be provided by increased chamber and tunnel dimensions.

- V2.E5.8.3.1.2. In more complex facility layouts, reflections of the explosive shock against the various tunnel walls may reduce the exit pressures. The cumulative effects of these reflections may reduce the overpressure at the shock front to that of the expanding gas pressure. In addition, the detonation gas pressure decreases as the volume it occupies increases. Therefore, larger, more complex facilities will produce greater reductions in the effective overpressure at the opening, which will reduce the IBD.
- V2.E5.8.3.1.3. In a more complex facility with two or more openings, the IBD will be reduced by about 10 percent.
- V2.E5.8.3.2. Expansion-Chambers. Expansion-chambers provide additional volume for the expansion of the detonation gasses behind the shock front as it enters the chamber from a connecting tunnel. Some additional reduction of the peak pressure at the shock front occurs as the front expands into the expansion-chamber and reflects from the walls. Although expansion-chambers may be used as loading areas or as turn-around areas for transport vehicles servicing facilities through a single entry passage, they shall not be used for storage.
- V2.E5.8.3.3. <u>Constrictions</u>. Constrictions are short lengths of tunnel whose cross-sectional areas are reduced to one-half or less of the normal tunnel cross-section. Constrictions reduce the airblast effects passing through them. To be effective, constrictions should be placed within five tunnel diameters of the tunnel exit or to the entrances of storage chambers. As an added benefit, constrictions at chamber entrances also reduce the total loading on blast doors that may be installed to protect a chamber's contents.
- V2.E5.8.3.4. <u>Portal Barricades</u>. A barricade in front of the portal (entrance into tunnel) will reflect that portion of the shock wave moving directly outward from the portal, thereby reducing the pressures along the extended tunnel axis and increasing the pressures in the opposite direction. The result is a more circular IBD area centered at the portal. A portal barricade meeting the construction criteria of the USACE definitive drawing discussed in subparagraph V2.E5.8.1.2. will reduce the IBD along the extended tunnel axis by 50 percent. The total IBD area is only slightly reduced, but will change to a circular area, half of which is behind the portal.
- V2.E5.8.3.5. <u>High-Pressure Closures</u>. High-pressure closures are large blocks constructed of concrete or other materials that obstruct or greatly reduce the flow of blast effects and debris from an explosion from or into a storage chamber.
- V2.E5.8.3.5.1. When used to reduce QD by restricting the blast outflow from a chamber, the block must be designed to be rapidly driven from an open to a closed position by the detonation pressures in the chamber. While this type of block will provide some protection of chamber contents from an explosion in another chamber, blast doors must also be used to provide complete protection. Tests have shown that a closure block, with sufficient mass, can obstruct the initial outflow of airblast from an explosion in a chamber to reduce pressures in the connecting tunnels by a factor of two or more, even when the block is destroyed. Blocks with sufficient strength to remain structurally intact can provide greater reductions. Because many variables influence the performance of a closing device, their design details must be developed on a site-specific basis.

V2.E5.8.3.5.1.1. For loading densities (w) of 0.625 lb/ft³ [10 kg/m³] or higher, a 50-percent reduction in IBD may be applied to the use of a high-pressure closure block provided it is designed to remain intact in the event of an explosion.

V2.E5.8.3.5.1.2. For loading densities (w) less than 0.625 lb/ft^3 [10 kg/m^3], use the following reductions:

V2.E5.8.3.5.1.2.1. For 0.0625 < w < 0.625 lb/ft³ [1.0 < w < 10 kg/m³], reductions may be calculated by the equations shown in Figure V2.E5.F6.

Figure V2.E5.F6. Subparagraph V2.E5.8.3.5.1.2.1. Equations

$y(\%) = 50\log_{10}(16.02w)$	English EQN V2.E5.8-1
$y(\%) = 50log_{10} (1.0w)$	Metric EQN V2.E5.8-2
where y is the percent reduction in IB	D and w is loading density in lb/ft ³ [kg/m ³]

V2.E5.8.3.5.1.2.2. For $w < 0.0625 \text{ lb/ft}^3 \text{ [} w < 1 \text{ kg/m}^3 \text{]}: y(\%) = 0.$

V2.E5.8.3.5.2. When used to protect the contents of a chamber from an explosion in another chamber, the block must be designed to move from a normally closed position to an open position when entry is required. Blast doors are not required for this type of closure block.

- V2.E5.8.4. Chamber Separation Requirements. Minimum storage chamber separation distances are required to prevent or control the communication of explosions or fires between chambers. There are three modes by which an explosion or fire can be communicated: rock spall, propagation through cracks or fissures, and airblast or thermal effects traveling through connecting passages. Spalled rock of sufficient mass that is traveling at a sufficient velocity may damage or sympathetically detonate impacted AE in the acceptor chambers.
- V2.E5.8.4.1. Prevention of Damage by Rock Spall (HD 1.1 and HD 1.3). The chamber separation distance is the shortest distance (rock thickness) between two chambers. When an explosion occurs in a donor chamber (a PES), a shock wave is transmitted through the surrounding rock. The intensity of the shock decreases with distance. For small chamber separation distances, the shock may be strong enough to produce spalling of the rock walls of adjacent ES chambers. See Table V2.E5.T2 for the minimum chamber separation distance required to prevent hazardous spall effects (D_{cd}) when no specific protective construction is used.
- V2.E5.8.4.2. Prevention of Propagation by Rock Spall (HD 1.1 and HD 1.3). Because rock spall is considered an immediate mode of propagation, time separations between donor and acceptor explosions may not be sufficient to prevent coalescence of blast waves. If damage to AE stored in adjacent chambers is acceptable, chamber separation distances from those determined to prevent damage (see subparagraph V2.E5.8.4.1.) can be reduced to prevent propagation by rock spall. See Table V2.E5.T2 for the minimum chamber separation distance required to prevent propagation by rock spall (D_{cp}). If the required D_{cp} in Table V2.E5.T2

cannot be met, explosives weights in all chambers must be added together to determine W, unless analyses or experiments demonstrate otherwise.

- V2.E5.8.4.3. Prevention of Propagation Through Cracks and Fissures (HD 1.1 and HD 1.3). Propagation between a donor and an acceptor chamber has been observed to occur when natural, near-horizontal jointing planes, cracks, or fissures in the rock between the chambers are opened by the lifting force of the detonation pressure. Prior to construction of a multi-chamber magazine, a careful site investigation must be made to ensure that such joints or fissures do not extend from one chamber location to an adjacent one. Should such defects be encountered during facility excavation, a reevaluation of the intended siting is required.
- V2.E5.8.4.4. Prevention of Propagation through Passageways (HD 1.1 and HD 1.3). Flame and hot gas may provide a delayed mode of propagation. Time separations between the events in the donor chamber and the acceptor chamber by this mode will likely be sufficient to prevent coalescence of blast waves. Consequently, siting is based on each chamber's NEWQD. To protect assets, blast and fire resistant doors may be installed within multi-chambered facilities. Evaluations for required chamber separations due to this propagation mode should be made on a site-specific basis using procedures outlined in USACE definitive drawing DEF 421-80-04. For HD 1.1 and HD 1.3 materials:
- V2.E5.8.4.4.1. Chamber entrances at the ground surface, or entrances to branch tunnels off the same side of a main passageway, shall be separated by at least 15 ft [4.6 m].
- V2.E5.8.4.4.2. Entrances to branch tunnels off opposite sides of a main passageway shall be separated by at least twice the width of the main passageway.
- V2.E5.8.5. <u>Chamber Cover Thickness</u>. The chamber cover thickness is the shortest distance between the ground surface and the natural rock surface at the chamber's ceiling or, in some cases, a chamber's wall. For all types of rock, the critical cover thickness required to prevent breaching of the chamber cover by a detonation (C_c) is shown in Figure V2.E5.F7.

Figure V2.E5.F7. Paragraph V2.E5.8.5. Equations

$C_c = 2.5 W^{1/3}$ $C_c = 0.99 Q^{1/3}$	English EQN V2.E5.8-3
$C_c = 0.99Q^{1/3}$	Metric EQN V2.E5.8-4
where C _c is in ft and W is in lbs	[C _c is in m and Q is in kg]

<u>Table V2.E5.T2</u>. <u>Chamber Separation Distances Required to Prevent Damage</u> and Propagation by Rock Spall

	Chamber Separation to Prevent Damage by Rock Spall, D_{cd}^{a}			Chamber Separation to Prevent Propagation by Rock Spall, D _{cp} ^b		
NEWQD	Moderate-to- $w \le 3 \text{ lbs/ft}^3$ $w \le 48.1 \text{ kg/m}^3$	Strong Rock $w > 3 \text{ lbs/ft}^3$ $w > 48.1 \text{ kg/m}^3$	Weak Rock (all loading densities)	No Protective Construction	With Protective Construction	
	Footnote c	Footnote d	Footnote e	Footnote f	Footnote g	
(lbs)	(ft)	(ft)	(ft)	(ft)	(ft)	
[kg]	[m]	[m]	[m]	[m]	[m]	
1,000	25	50	35	15.0	7.5	
454	7.6	15.2	10.7	4.6	2.3	
2,000	31	63	44	18.9	9.4	
907	9.6	19.2	13.5	5.8	2.9	
3,000	36	72	50	22	10.8	
1,361	11.0	21.9	15.4	6.6	3.3	
4,000	40	79	56	24	11.9	
1,814	12.1	24.1	17.0	7.3	3.7	
5,000	43	85	60	26	12.8	
2,268	13.0	26.0	18.3	7.9	3.9	
7,000	48	96	67	29	14.3	
3,175	14.6	29.1	20.4	8.8	4.4	
10,000	54	108	75	32	16.2	
4,536	16.4	32.8	23.0	9.9	5.0	
20,000	68	136	95	41	20.4	
9,072	20.6	41.3	29.0	12.5	6.3	
30,000	78	155	109	47	23.3	
13,608	23.6	47.3	33.2	14.3	7.2	
50,000	92	184	129	55	27.6	
22,680	28.0	56.0	39.3	17.0	8.5	
70,000	103	206	144	62	30.9	
31,751	31.3	62.7	44.0	19.0	9.5	
100,000	116	232	162	70	34.8	
45,359	35.3	70.6	49.6	21.4	10.7	
200,000	146	292	205	88	43.9	
90,718	44.5	89.0	62.5	27.0	13.5	
300,000	167	335	234	100	50.2	
136,077	50.9	101.8	71.5	30.9	15.4	
500,000	198	397	278	119	59.5	
226,795	60.4	120.7	84.8	36.6	18.3	

<u>Table V2.E5.T2</u>. <u>Chamber Separation Distances Required to Prevent Damage and Propagation by Rock Spall, Continued</u>

	Chamber Separation to Prevent Damage by Rock Spall, D_{cd}^{a}			Chamber Separation to Prevent Propagation by Rock Spall, D _{cp}	
	Moderate-to-		Weak rock	1 Topagation by 1	With
NEWQD	$w < 3 \text{ lbs/ft}^3$	$\frac{\text{Strong Rock}}{\text{w} > 3 \text{ lbs/ft}^3}$	(all loading	No Protective	Protective
	$w \le 3 \frac{108}{108}$ $w \le 48.1 \frac{kg}{m^3}$	$w > 48.1 \text{ kg/m}^3$	densities)	Construction	Construction
	Footnote c	Footnote d	Footnote e	Footnote f	Footnote g
(lbs)	(ft)	(ft)	(ft)	(ft)	(ft)
[kg]	[m]	[m]	[m]	[m]	[m]
700,000	222	444	311	133	66.6
317,513	67.5	135.1	94.8	40.9	20.5
1,000,000	250	500	350	150	75.0
453,590	76.1	152.1	106.8	46.1	23.1
a		distance of 15 ft [4.6]			
b		this table are based of			/ft ³ [272.3 kg/m ³]
	·	fety conservative for	lower loading densi	ties.	
С	English EQNs (W in $D_{cd} = 2.5W^{1/3}$	$1 \text{ lbs}, D_{\text{cd}} \text{ in ft}$			EON W2 E5 T2 1
	$D_{cd} = 2.3 \text{ W}$ $W = D_{cd}^{3}/15.625$				EQN V2.E5.T2-1 EQN V2.E5.T2-2
	$W = D_{cd} / 13.623$ Metric EQNs (Q in)	ka D. in m.)			EQN V2.E3.12-2
	$D_{cd} = 0.99Q^{1/3}$	$(\underline{\mathbf{g}}, \underline{\mathbf{D}}_{\operatorname{cd}} t t t t t)$			EQN V2.E5.T2-3
	$Q = D_{cd}^{3}/0.97$				EQN V2.E5.T2-4
d	English EQNs (W in	lbs D ₄ in ft)			LQIV VZ.LJ.IZ 4
	$D_{cd} = 5W^{1/3}$ EQN V2.E5.T2-5				
	$W = D_{cd}^{3}/125$				EQN V2.E5.T2-6
	Metric EQNs (Q in)	$kg, D_{cd} in m)$			
	$D_{cd} = 1.98Q^{1/3}$				EQN V2.E5.T2-7
	$Q = D_{cd}^{3}/7.762$				EQN V2.E5.T2-8
e	English EQNs (W in	lbs, D _{cd} in ft)			
	$D_{cd} = 3.5W^{1/3}$				EQN V2.E5.T2-9
	$W = D_{cd}^3/42.875$			F	EQN V2.E5.T2-10
	Metric EQNs (Q in)	$(\log D_{\rm cd} in m)$			
	$D_{cd} = 1.39Q^{1/3}$				EQN V2.E5.T2-11
•	$Q = D_{cd}^{3}/2.686$	11. D. 1. C.		1	EQN V2.E5.T2-12
	English EQNs (W in	1 IDS, D _{cp} 1n ft)		т	ON VO E5 TO 12
	$D_{cp} = 1.5W^{1/3}$ $W = D_{cp}^{3}/3.375$				EQN V2.E5.T2-13 EQN V2.E5.T2-14
	$W = D_{cp} / 3.373$ Metric EQNs (Q in)	ka D in m			QN V2.125.12-14
	$D_{cp} = 0.60Q^{1/3}$	$(S, D_{cp} m m)$			EQN V2.E5.T2-15
	$Q = D_{cp}^{3}/0.216$				EQN V2.E5.T2-16
g	English EQNs (W in	lbs, D _{cp} in ft)			2
	$D_{cp} = 0.75W^{1/3}$	<u>~~~</u>		I	EQN V2.E5.T2-17
	$W = D_{cp}^{3}/0.422$				EQN V2.E5.T2-18
	Metric EQNs (Q in)	$(kg, D_{cp} in m)$			
	$D_{cp} = 0.30Q^{1/3}$				EQN V2.E5.T2-19
	$Q = D_{cp}^{-3}/0.027$				EQN V2.E5.T2-20

GLOSSARY

ABBREVIATIONS AND ACRONYMS

AE ammunition and explosives AGM aboveground magazine

AIT automatic identification technology

AM acquisition manager

C distance between cells

cm centimeter

DDESB Department of Defense Explosives Safety Board

DUSD(I&E) Deputy Under Secretary of Defense for Installations and Environment

ECM earth-covered magazine
EED electro-explosive device
EID electrically initiated device
EME electromagnetic environment
EMR electromagnetic radiation

EQN equation ES exposed site

ft foot or feet ft³ cubic feet

HD hazard division

HERO hazards of electromagnetic radiation to ordnance

HPM high-performance magazine

IA installation activity IAW in accordance with

IBD inhabited building distance

ILD intraline distance IMD intermagazine distance

K K-factor (English system)

kg kilogram

K_m K-factor (metric system)

kPa kilopascal kV kilovolt

lbs pounds

LPS lightning protection system

m meter

M distance between modules

m³ cubic meter

MCE maximum credible event

mm millimeter ms millisecond

NEC National Electrical Code NEQ net explosive quantity NEW net explosive weight

NEWQD net explosive weight for quantity-distance NFPA National Fire Protection Association

P pad size Pa-s Pascal-second

PES potential explosion site PM program manager psi pounds per square inch

psi-ms pounds per square inch-milliseconds

PTRD public traffic route distance

Q NEQ in kilograms QD quantity-distance

RF radio frequency

RFID radio frequency identification

USACE U.S. Army Corps of Engineers

USD(AT&L) Under Secretary of Defense for Acquisition, Technology, and Logistics



Department of Defense MANUAL

NUMBER 6055.09-M, Volume 3 February 29, 2008 Administratively Reissued August 4, 2010 Incorporating Change 1, March 12, 2012

USD(AT&L)

SUBJECT: DoD Ammunition and Explosives Safety Standards: General Quantity-Distance

Criteria for Accidental Detonations

References: See Enclosure 1

V3.1. PURPOSE

- V3.1.1. <u>Manual</u>. This Manual is composed of several volumes, each containing its own purpose, and administratively reissues DoD 6055.09-STD (Reference (a)). The purpose of the overall Manual, in accordance with the authority in DoD Directives 5134.01 and 6055.9E (References (b) and (c)), is to establish explosives safety standards (hereafter referred to as "standards") for the Department of Defense.
- V3.1.1.1. These standards are designed to manage risks associated with DoD-titled ammunition and explosives (AE) by providing protection criteria to minimize serious injury, loss of life, and damage to property.
- V3.1.1.2. Due to the size and complexity of this Manual, alternate paragraph numbering has been approved for use throughout. The initial numeric set (V#) refers to the volume number within the Manual; the second set (E#) refers to the enclosure number; and subsequent numbers refer to the section, paragraph, and subparagraph numbers. If there is no E#, the reference is to a section above the signature of the volume.
- V3.1.2. <u>Volume</u>. This Volume provides general quantity-distance (QD) criteria for the accidental detonation of hazard division (HD) 1.1 through 1.6 AE and HD 6.1 items containing toxic chemical agents.

V3.2. APPLICABILITY. This Volume:

V3.2.1. Applies to:

- V3.2.1.1. OSD, the Military Departments, the Office of the Chairman of the Joint Chiefs of Staff and the Joint Staff, the Combatant Commands, the Office of the Inspector General of the Department of Defense, the Defense Agencies, the DoD Field Activities, and all other organizational entities within the Department of Defense (hereafter referred to collectively as the "DoD Components").
 - V3.2.1.2. DoD-titled AE wherever it is located.
- V3.2.1.3. DoD personnel and property when potentially endangered by known host-nation or off-installation AE hazards.
 - V3.2.1.4. DoD facilities siting and construction, except as indicated in paragraph V3.2.2.
- V3.2.1.5. The evaluation of non-DoD explosives siting submissions on DoD installations (see section V4.E5.21.).
- V3.2.2. Provided the documentation requirements of paragraph V3.E2.3.5. are met, does not apply to:
- V3.2.2.1. Existing facilities, or those approved for construction under then-current editions of these standards. This exception applies for the balance of the useful lives of such facilities provided:
 - V3.2.2.1.1. The facility continues to be used for its intended purpose.
 - V3.2.2.1.2. The explosives safety hazards are not increased.
 - V3.2.2.1.3. Redesign or modification is not practicable.
- V3.2.2.1.4. The quantity of AE cannot be reduced for reasons of operational necessity.
- V3.2.2.2. Those planned facilities that do not meet these standards, but have been certified by the Heads of the DoD Components (see section V1.E3.4.) as essential for operational or other compelling reasons.
- V3.2.2.3. Other situations that, upon analysis by the Heads of the DoD Components and the Department of Defense Explosives Safety Board (DDESB), are determined to provide the required degree of safety through use of protective construction or other specialized safety features.

V3.3. DEFINITIONS

V3.3.1. Abbreviations and Acronyms. See Glossary.

- V3.3.2. Terms. See Volume 8 of this Manual.
- V3.4. <u>POLICY</u>. As established in Reference (c) and consistent with peacetime, contingency, or wartime operational requirements and corresponding DoD military munitions requirements from the broadest and most fundamental explosives safety management perspective, it is DoD policy to:
- V3.4.1. Provide the maximum possible protection to people and property from the potential damaging effects of DoD military munitions (explosive and chemical). Applying the standards herein provides only the minimum protection criteria for personnel and property, and greater protection should always be provided when practicable.
- V3.4.2. Minimize exposures consistent with safe and efficient operations (i.e., expose the minimum number of people for the minimum time to the minimum amount of explosives or chemical agents).
- V3.5. RESPONSIBILITIES. See Enclosure 2.
- V3.6. <u>PROCEDURES</u>. See Enclosure 3. Criteria provided in this Manual are given in English units (e.g., foot or feet (ft), pounds (lbs), pounds per square inch (psi)), with metric equivalents shown in brackets (e.g., meters (m), kilograms (kg), kilopascals (kPa)).
- V3.7. <u>RELEASABILITY</u>. UNLIMITED. This Volume is approved for public release and is available on the Internet from the DoD Issuances Website at http://www.dtic.mil/whs/directives.
- V3.8. <u>EFFECTIVE DATE</u>. This Volume is effective upon its publication to the DoD Issuances Website.

Enclosures

- 1. References
- 2. Responsibilities
- 3. QD Criteria for Accidental Detonations

Glossary

TABLE OF CONTENTS

ENCLOSURE 1	: REFERENCES	6
ENCLOSURE 2	: RESPONSIBILITIES	7
UNDER SE	CRETARY OF DEFENSE FOR ACQUISITION, TECHNOLOGY,	
AND LC	OGISTICS (USD(AT&L))	7
	N, DDESB	
HEADS OF	THE DoD COMPONENTS	7
ENCLOSURE 3	: QD CRITERIA FOR ACCIDENTAL DETONATIONS	8
HD 1.1		8
HD 6.1		59 61
APPENDIX		
FIGURE	S CITED IN ENCLOSURE 3	6365
GLOSSARY		68 70
	TIONS AND ACRONYMS	
TABLES		
TABLES		
V3.E3.T1.	HD 1.1 IBD and PTRD	15 16
	HD 1.1 HFD	
	HFD for Open Stacks of Selected HD 1.1 AE	
	HD 1.1 ILD from ECM	
	HD 1.1 ILD	
V3.E3.T6.	HD 1.1 IMD Hazard Factors	
V3.E3.T7.	QD for HD 1.1 AE for $K = 1.1, 1.25, 2, 2.75, 4.5, $ and $5 \dots$	
V3.E3.T8.	QD for HD 1.1 AE for $K = 6, 8, 9, 11, 18$, and 40	
V3.E3.T9.	Summary of HD 1.2.1, 1.2.2, and 1.2.3 QD	
	HD 1.2.1 QD (IBD, PTR D , ILD) for AE with NEWQD > 1.60 lbs [0]).73 kg]4 54 7
V3.E3.T11.	HDD for HD 1.2.1 AE Stored in Structures That Can Contribute to	
	the Debris Hazard	
	HD 1.2.2 QD (IBD, PTRD, ILD) for AE with NEWQD \leq 1.60 lbs [0]	-
	HD 1.2.1, 1.2.2, and 1.2.3 Mixing Rules	
V3.E3.T14.	HD 1.3 QD	54 56

V3.E3.T15.	HD 1.4 QD	58 60
V3.E3.T16.	HD 1.6 QD	60 62
FIGURES		
V3.E3.F1.	ECM Orientation Effects on IMD: Side-to-Side Orientation	63 65
V3.E3.F2.	HPM Orientation Effects	63 65
V3.E3.F3.	ECM Orientation Effects on IMD: Side-to-Side Orientation	6466
V3.E3.F4.	ECM Orientation Effects on IMD	65 66
	ECM Orientation Effects on IMD.	
V3.E3.F6.	ECM Orientation Effects on IMD: Canted ECMs	65 67
V3.E3.F7.	ECM Orientation Effects on IMD: ECMs of Significantly Different	
	Lengths	66 68
V3.E3.F8.	ECM Orientation Effects on Barricaded and Unbarricaded IMD and ILD	

ENCLOSURE 1

REFERENCES

- (a) DoD 6055.09-STD, "DoD Ammunition and Explosives Safety Standards," February 29, 2008 (cancelled by Volume 1 of this Manual)
- (b) DoD Directive 5134.01, Under Secretary of Defense for Acquisition, Technology, and Logistics (USD(AT&L))," December 9, 2005
- (c) DoD Directive 6055.9E, "Explosives Safety Management and the DoD Explosives Safety Board," August 19, 2005
- DoD 5100.76-M, "Physical Security of Sensitive Conventional Arms, Ammunition, and Explosives," August 12, 2000
- Department of Defense Explosives Safety Board, Technical Paper 13, "Prediction of Building Debris for Quantity-Distance Siting," April 1991
- Department of Defense Explosives Safety Board, Technical Paper 16, "Methodologies for (f) Calculating Primary Fragment Characteristics," April 1, 2009¹
- Parts 171-177 of title 49, Code of Federal Regulations, current edition
- Department of Defense Explosives Safety Board, Technical Paper 10, Change 3. "Methodology for Chemical Hazard Prediction," June 1980¹

Available from DDESB, Room 856C, Hoffman Building I, 2461 Eisenhower Avenue, Alexandria, VA 22331-0600; Phone: 703-325-0891; Fax: 703-325-6227; http://www.ddesb.pentagon.mil/techpapers.html.

ENCLOSURE 2

RESPONSIBILITIES

- V3.E2.1. <u>UNDER SECRETARY OF DEFENSE FOR ACQUISITION, TECHNOLOGY, AND LOGISTICS (USD(AT&L))</u>. The USD(AT&L) shall provide overall policy guidance for the DoD Explosives Safety Management Program.
- V3.E2.2. <u>CHAIRMAN, DDESB</u>. The Chairman, DDESB, shall report to the Deputy Under Secretary of Defense for Installations and Environment (DUSD(I&E)) and, on behalf of the USD(AT&L) and the DUSD(I&E), shall collaborate with the Military Service-appointed voting DDESB members to maintain explosives safety standards.
- V3.E2.3. HEADS OF THE DoD COMPONENTS. The Heads of the DoD Components shall:
 - V3.E2.3.1. Implement the DoD explosives safety standards.
- V3.E2.3.2. Comply with applicable Federal and State laws and regulations. Where this Volume conflicts with such laws and regulations, ensure the safety of DoD personnel and the public while complying and notify the Chairman, DDESB, through the Component's board member, of the conflict. These standards are not intended to be so rigid as to prevent the DoD Components from accomplishing their assigned missions.
- V3.E2.3.3. Issue DoD Component guidance that implements these standards and provides DoD Component unique requirements.
- V3.E2.3.4. Send a copy of any implementing and supplementary guidance to these standards to the Chairman, DDESB.
- V3.E2.3.5. Document the exceptions described in paragraph V3.2.2. in permanent records. These records must include:
- V3.E2.3.5.1. The effective date the applicable DoD explosives safety standards were first published.
- V3.E2.3.5.2. The date the deviant facility was either approved, from an explosives safety viewpoint, for use or was first used in a manner deviating from this standard.

ENCLOSURE 3

QD CRITERIA FOR ACCIDENTAL DETONATIONS

V3.E3.1. <u>HD 1.1</u>

- V3.E3.1.1. Permissible Exposures to Airblast Overpressure
 - V3.E3.1.1.1. 12 psi [82.7 kPa] at $9W^{1/3}$ [3.57Q^{1/3}]. Barricading is required.
 - V3.E3.1.1.1. Buildings that house the following are permitted at this overpressure:
- V3.E3.1.1.1.1. Successive steps of a single production, renovation, or maintenance operation.
 - V3.E3.1.1.1.2. A security alert force.
- V3.E3.1.1.1.3. A tactical missile site, where greater distances from the potential explosion site (PES) cannot be provided for technical or tactical reasons.
- V3.E3.1.1.1.4. Break rooms and change houses that are both part of an operating line and used exclusively by personnel operating the line. An exception is when the break room is integral to the PES and used only by personnel from that PES. For this situation, no QD applies.
- V3.E3.1.1.1.5. Dunnage preparation or similar non-AE operations, if used only by personnel employed at the PES.
- V3.E3.1.1.1.6. Temporary holding areas for AE conveyances servicing production or maintenance facilities.
- V3.E3.1.1.1.7. AE-related operations in magazine areas, when performing minor maintenance, preservation, packaging, or surveillance inspection.
- V3.E3.1.1.1.8. Barricaded service magazines that are part of an operating line. Separation distances shall be based on the net explosive weight for quantity-distance (NEWQD) and the HD of the AE in the magazine and not that in other parts of the operating line.

V3.E3.1.1.1.2. Exceptions include:

V3.E3.1.1.1.2.1. Unmanned auxiliary utility facilities (e.g., transformer stations, water treatment and pollution abatement facilities) that serve, but are not an integral function in, the PES and would not create an immediate secondary hazard if lost. Such unmanned facilities need not be barricaded. See paragraph V4.E5.2.2. for situations where auxiliary facilities serving

only one PES or AE operation are permitted to be separated from the facility or operation they support based on fire separation distance only.

- V3.E3.1.1.1.2.2. Unmanned auxiliary power generation or conversion facilities that exclusively supply power to an AE storage area or security fence lighting may be located at fire protection distance (50 ft [15.2 m] for non-combustible structures, 100 ft [30.5 m] for combustible structures) from AE facilities.
 - V3.E3.1.1.2. 3.5 psi [24 kPa] at 18W^{1/3} [7.14Q^{1/3}].
 - V3.E3.1.1.2.1. Facilities that house the following are permitted at this overpressure:
- V3.E3.1.1.2.1.1. Labor-intensive AE operations (e.g., surveillance, maintenance, inspection) closely related to the PES.
- V3.E3.1.1.2.1.2. Buildings, excluding magazine-area loading docks, for comfort, safety, or convenience (e.g., lunchrooms, motor pools, area offices, auxiliary fire stations, transportation dispatch points, and shipping and receiving buildings) that are used exclusively in support of the PES.
- V3.E3.1.1.2.1.3. Parallel operating lines, whether or not barricaded, provided the AE involved in each operating line present similar hazards. The criticality or survivability of one or more of the operating lines may require that each line be given inhabited building distance (IBD)-level protection.
- V3.E3.1.1.2.1.4. Operational support buildings (e.g., day rooms, operation offices, and similar functions) that only personnel from the activity operating the PES use or attend.
- V3.E3.1.1.2.1.5. Training functions (e.g., classroom and field training of personnel who may be required to engage in AE work) that only personnel from the activity operating the PES use or attend. Maneuver areas, proving ground tracks, and similar facilities for armored vehicles also may be exposed to 3.5 psi [24 kPa] because the vehicles provide adequate protection to the operators from fragments and debris.
- V3.E3.1.1.2.1.6. Maintenance of military vehicles or equipment that are located outside the United States, when the PES is a basic load or a ready storage area. In such cases:
- V3.E3.1.1.2.1.6.1. The NEWQD at each PES is limited to 8,818 lbs [4,000 kg] or less.
- V3.E3.1.1.2.1.6.2. The maintenance work must be performed exclusively for the unit for which the basic load of AE is stored.

- V3.E3.1.1.2.1.7. Auxiliary power and utilities functions including auxiliary power plants; compressor stations; electric power transformers; tool and consumable supplies storage and issue; and handling equipment service, battery charging, and minor repair.
- V3.E3.1.1.2.1.7.1. When such facilities serve an entire naval station or base complex, or when loss of the facility shall cause an immediate loss of vital function, the minimum exposure level shall be IBD $(40-50W^{1/3} [15.87-19.84Q^{1/3}])$.
- V3.E3.1.1.2.1.7.2. Naval station "cold-iron" ship support facilities (e.g., supply and mechanical support) are excluded from QD criteria when they are not continuously manned; when they are serving only the waterfront area; and when the PES is a ship or AE handling location on the waterfront.
- V3.E3.1.1.2.1.8. Minimum distance between separate groups of AE-loaded, combat-configured aircraft or between aircraft and a pre-load or "quick-turn" site that serves to arm an aircraft. The use of intervening barricades is required to eliminate propagation by primary fragment impact, thereby eliminating the need to total NEWQD. Loading AE aboard aircraft can be accomplished within each group of aircraft without additional protection.
- V3.E3.1.1.2.1.9. Unbarricaded service magazine separation distances shall be based on the NEWQD and the HD of the AE in the magazine and not that in other parts of the operating line.
- V3.E3.1.1.2.1.10. Container stuffing and unstuffing operations that provide routine support to a PES. This applies only to main support functions that are set aside for support of ship-loading, depot, or manufacturing operations. When in connection with ship loading and unloading and the exposed site (ES) is an AE ship, the quantity at the container site governs. Container stuffing and unstuffing in a magazine area are permitted at intermagazine distance (IMD) in accordance with (IAW) paragraph V3.E3.1.5. Criteria applicable to the loading and unloading of a conveyance at a magazine are addressed in section V4.E5.19.

V3.E3.1.1.2.1.11. Combat aircraft support facilities, as follows:

- V3.E3.1.1.2.1.11.1. Between AE-loaded combat aircraft and those non-AE facilities that directly support the servicing and launching of a unit's armed aircraft. Such facilities include operating facilities that handle AE on the flight line, or prepare and service armed aircraft, and facilities that house personnel who fly combat aircraft.
- V3.E3.1.1.2.1.11.2. Direct flight line combat aircraft associated facilities, which may contain field offices, break rooms, unit training rooms, and equipment and supply rooms, as well as petroleum, oils, and lubricants hydrant facilities, and civil engineer fire protection stations. Morale, welfare, and recreation (MWR) facilities; base civil engineering headquarters; and industrial facilities, including central base supply, are required to be at IBD.
- V3.E3.1.1.2.1.12. Parking lots for privately owned vehicles (POVs) belonging to personnel employed at or stationed at multiple PESs. When a POV parking lot supports a single

PES, it may be separated at less than intraline distance (ILD) only from its associated facility; however, a minimum distance of 100 ft [30.5 m] to the PES it supports is required to protect the PES from vehicle fires. This minimum distance of 100 ft [30.5 m] may be reduced to 50 ft [15.2 m] if the PES is of non-combustible construction, a barrier sufficient to prevent the vehicle from rolling within 50 ft [15.2m] of the PES is located between the POV parking spaces and the PES, and the DoD Component has assessed the risk from debris (i.e., bumpers) projected directly toward the PES and implemented any required controls. Access for emergency vehicles must be provided. The provisions of this subparagraph do not negate the need to comply with any applicable security requirements for POV access to, or parking in, explosives areas. (See DoD 5100.76-M (Reference (d)).)

- V3.E3.1.1.2.2. Exposures indicated in this section that are provided blast suppression and structure hardening so that comparable protection levels for personnel and equipment as provided by $18W^{1/3}$ [7.14Q^{1/3}] may be sited at $9W^{1/3}$ [3.57Q^{1/3}].
- V3.E3.1.1.3. 2.3 psi [15.8 kPa] at $24W^{1/3}$ [9.52Q^{1/3}]. Personnel exposed to remotely controlled operations.
 - V3.E3.1.1.4. 2.3-1.7 psi [15.8-11.7 kPa] at $24-30W^{1/3}$ [9.52-11.9Q^{1/3}].
- V3.E3.1.1.4.1. Public traffic routes (PTRs) with medium and low traffic densities as described in subparagraph V3.E3.1.2.1.1.5.
- V3.E3.1.1.4.2. On-base roads, as follows: The DoD Components may provide protection less than 60 percent of IBD to installation-related personnel transiting QD arcs when the risks are evaluated, documented, and IAW DoD Component-established procedures. Effective October 1, 2000, all new construction of AE storage and operating facilities, and any change in operations within existing facilities that increases the explosives safety risk, should provide both the general public and installation-related personnel who are not involved in munitions-related operations protection that provides a minimum of 60 percent of IBD. When a DoD Component determines exposures at less than 60 percent of IBD are necessary, the DoD Component should consider use of methods to inform transients of potential risks (e.g., written acknowledgment of the risk by vendors or others with a recurring need to transit the explosives safety quantity-distance (ESQD) area, warning signs, flashing lights, physical barriers). The DoD Component's decision to provide transients protection at less than 60 percent of IBD shall be:
- V3.E3.1.1.4.2.1. Supported by a qualitative risk assessment considering factors such as:
 - V3.E3.1.1.4.2.1.1. Operational necessity.
- V3.E3.1.1.4.2.1.2. The operation being performed (e.g., static storage, maintenance, and production).
 - V3.E3.1.1.4.2.1.3. Operational activity cycles.

V3.E3.1.1.4.2.1.4. Alternate routes.

V3.E3.1.1.4.2.1.5. Traffic density.

V3.E3.1.1.4.2.1.6. Accident records.

V3.E3.1.1.4.2.1.7. Time interval of exposure.

V3.E3.1.1.4.2.1.8. Type and quantity of AE in proximity to the area transited.

V3.E3.1.1.4.2.1.9. The closest distance from the area transited to the PES.

V3.E3.1.1.4.2.1.10. The need for installation-related personnel to transit the ESQD arc.

V3.E3.1.1.4.2.2. Reviewed as changes occur to either operations, which would increase the explosives safety risk, or the number of exposed, and upon change of the approving authority.

V3.E3.1.1.4.3. Open-air recreation facilities (e.g., ball diamonds, golf courses, and volleyball courts), which do not contain structures, used for MWR and community relations purposes at military installations and activities. As an exception, neither blast nor fragment criteria apply when such facilities are located near AE support operations and used by off-duty military or on-duty military or DoD civilians or contractors (e.g., munitions workers, security guards, firefighters) who directly support these AE operations. However, when possible, such facilities should fully comply with this Manual.

V3.E3.1.1.4.4. Training areas (e.g., observation points, classrooms or other instruction areas for ranges, and similar fixed facilities designed for occasional use coincident with the use of the range). As an exception, to allow for realism in training, this separation does not apply to AE needed for any particular exercise or on-the-job training. However, this separation or equivalent protection is required from permanent PES and AE supply points.

V3.E3.1.1.4.5. Open-air aircraft passenger loading and unloading areas.

V3.E3.1.1.4.6. Parking lots for administrative areas. (Minimum fragment distances apply; see paragraph V3.E3.1.2.)

V3.E3.1.1.4.7. Inert storage located in the open (no structures involved) when not directly related to the explosives mission and when accessed by personnel not directly related to the explosives mission. (See subparagraph V3.E3.1.1.6.9. if located within a structure.)

V3.E3.1.1.5. 1.7 psi [11.7 kPa] at $30W^{1/3}$ [11.9Q^{1/3}]. Combat aircraft parking areas exposed to AE storage and operating facilities.

- V3.E3.1.1.6. 1.2-0.90 psi [8.3-6.2 kPa] at $40-50\text{W}^{1/3}$ $[15.87-19.84\text{Q}^{1/3}]$.
 - V3.E3.1.1.6.1. Inhabited buildings and administrative and housing areas.
- V3.E3.1.1.6.2. An installation boundary, unless the area outside the boundary naturally prohibits access, is government land that is not open to the public, or access is restricted and controlled by other means. When IBD QD arcs penetrate an installation's boundary, the Service shall certify IBD protection does not apply to the encumbered area and shall establish procedures to monitor the area for any change in status.
- V3.E3.1.1.6.3. Recreation facilities (e.g., ball diamonds, golf courses, and volleyball courts) that contain structures.
 - V3.E3.1.1.6.4. Flight-line passenger service functions (e.g., terminal buildings).
- V3.E3.1.1.6.5. Main powerhouses that provide vital utilities to a major portion of an installation.
- V3.E3.1.1.6.6. Shops that by reason of their vital strategic nature, or high intrinsic value of their contents, should not be placed at risk.
- V3.E3.1.1.6.7. Functions that, if momentarily put out of action, would cause an immediate secondary hazard by reason of their failure to function.
- V3.E3.1.1.6.8. PTRs with high traffic density as described in subparagraph V3.E3.1.2.1.1.5.
- V3.E3.1.1.6.9. Inert storage located in a structure when not directly related to the explosives mission and when accessed by personnel not directly related to the explosives mission. (See subparagraph V3.E3.1.1.4.7. if no structure is involved.)

V3.E3.1.2. Minimum Fragment Distances

V3.E3.1.2.1. The minimum distance for protection from hazardous fragments shall be based on primary and secondary fragments from the PES and the population or traffic density of the ES. It is defined as the distance at which the density of hazardous fragments becomes 1 per 600 square feet (ft²) [55.7 square meters (m²)] (this distance is not the maximum fragment range distance). DDESB-approved analyses and/or approved tests may be used to determine minimum distances for both primary and secondary fragments. DDESB Technical Paper 13 (Reference (e)) is an example of a method to determine minimal distances for building debris, while DDESB Technical Paper 16 (Reference (f)) provides similar information to determine minimal distances for primary fragments. In the absence of appropriate analyses or tests, default hazardous debris distances (HDDs) apply:

- V3.E3.1.2.1.1. For populous locations provided IBD protection, the minimum distance shall be the hazardous fragment distance (HFD). If this distance is not known, the following shall apply:
- V3.E3.1.2.1.1.1. For all types of HD 1.1 in quantities \leq 450 lbs NEWQD [204 kg], the HFD shall be determined as follows (public traffic route distance (PTRD) is 60 percent of the specified HFD):
- V3.E3.1.2.1.1.1.1. For HD 1.1 in a 7-Bar or a 3-Bar earth-covered magazine (ECM), use ECM distances shown in Table V3.E3.T1., as discussed in paragraph V3.E3.1.3. ILD shall be IAW subparagraph V3.E3.1.4.1.
- V3.E3.1.2.1.1.1.2. For HD 1.1 in an Undefined ECM, where the loading density = NEWQD (lbs)/internal volume (cubic feet (ft³)) [English equation V3.E3.1-1] is \leq 0.028 lbs/ft³ [loading density = NEWQD (kg)/internal volume (cubic meter (m³)) [Metric V3.E3.1-2] is \leq 0.449 kg/m³] use ECM distances shown in Table V3.E3.T1., as discussed in paragraph V3.E3.1.3. ILD shall be IAW subparagraph V3.E3.1.4.1.
- V3.E3.1.2.1.1.1.3. For HD 1.1 in an Undefined ECM where the loading density is > 0.028 lbs/ft³ [> 0.449 kg/m³], use "ECM side and rear" distances of Table V3.E3.T1. and for front exposure, apply the greater of the "ECM front" IBD distance of Table V3.E3.T1. or the HFD from the "Structure" column of Table V3.E3.T2., for the net explosive weight (NEW) in the ECM; if the ECM headwall meets the definition of aboveground structure or site (AGS) heavy wall (H) use the "Structure" column of Table V3.E3.T2., otherwise, use the "Structure" column for nonprimary fragment producing explosives or the "Open" column for primary fragment producing explosives. ILD shall be IAW subparagraph V3.E3.1.4.1.
- V3.E3.1.2.1.1.1.4. Where ECM, regardless of structural designation, have been designed, analyzed, or tested to have a reduced IBD and have been approved by the DDESB, use the approved IBD. ILD shall be IAW subparagraph V3.E3.1.4.1.
- V3.E3.1.2.1.1.1.5. For HD 1.1 in a structure (excluding ECM) capable of stopping primary fragments, but which can contribute to the debris hazard, use the HFD listed in the "Structure" column of Table V3.E3.T2. ILD shall be IAW paragraph V3.E3.1.4. Structures that are capable of stopping primary fragments include all aboveground structure or site (AGS)heavy wall (H) and heavy wall/roof (H/R). Doors and other openings through which primary fragments could exit must be capable of stopping primary fragments from exiting the facility or shall be barricaded IAW section V2.E5.4. to trap primary fragments that could exit the facility.
- V3.E3.1.2.1.1.1.6. For primary fragment producing HD 1.1 in the open or in a structure incapable of stopping primary fragments, use HFD listed in the "Open" column of Table V3.E3.T2. ILD shall be IAW paragraph V3.E3.1.4. Structures (other than ECM) that are capable of stopping primary fragments include all AGS (H) and AGS (H/R). All other structures (other than ECM) are considered incapable of stopping primary fragments.

V3.E3.1.2.1.1.7. For non-primary fragment producing explosives in any structure (*excluding ECM*), truck, trailer, or railcar that may contribute to the debris hazard, use the HFD listed in the "Structure" column of Table V3.E3.T2.



Table V3.E3.T1. HD 1.1 IBD and PTRD

		IBD I	From:		PTRD From:			
NEWQD		ECM		Other		ECM		Other
	Front ^{a, b}	Side ^a	Rear ^c	PES ^d	Front ^{e, f}	Side ^e	Reare	PES ^e
(lbs)	(ft)	(ft)	(ft)	(ft)	(ft)	(ft)	(ft)	(ft)
[kg]	[m]	[m]	[m]	[m]	[m]	[m]	[m]	[m]
1	500	250	250	Footnote	300	150	150	Footnote
0.45	152.4	76.2	76.2	d	91.4	45.7	45.7	e
1.5	500	250	250		300	150	150	
0.68	152.4	76.2	76.2		91.4	45.7	45.7	
2	500	250	250		300	150	150	
0.91	152.4	76.2	76.2		91.4	45.7	45.7	
3	500	250	250		300	150	150	
1.4	152.4	76.2	76.2		91.4	45.7	45.7	
5	500	250	250		300	150	150	
2.3	152.4	76.2	76.2		91.4	45.7	45.7	
7	500	250	250		300	150	150	
3.2	152.4	76.2	76.2		91.4	45.7	45.7	
10	500	250	250		300	150	150	
4.5	152.4	76.2	76.2		91.4	45.7	45.7	
15	500	250	250		300	150	150	
6.8	152.4	76.2	76.2		91.4	45.7	45.7	
20	500	250	250		300	150	150	
9.1	152.4	76.2	76.2		91.4	45.7	45.7	
30	500	250	250		300	150	150	
13.6	152.4	76.2	76.2		91.4	45.7	45.7	
50	500	250	250		300	150	150	
22.7	152.4	76.2	76.2		91.4	45.7	45.7	
70	500	250	250		300	150	150	
31.8	152.4	76.2	76.2		91.4	45.7	45.7	
100	500	250	250		300	150	150	
45.4	152.4	76.2	76.2		91.4	45.7	45.7	
150	500	250	250		300	150	150	
68.0	152.4	76.2	76.2		91.4	45.7	45.7	
200	700	250	250		420	150	150	
90.7	213.6	76.2	76.2		128.0	45.7	45.7	
300	700	250	250		420	150	150]
136.1	213.6	76.2	76.2		128.0	45.7	45.7	
450	700	250	250		420	150	150	1
204.1	213.6	76.2	76.2		128.0	45.7	45.7	
500	1,250	1,250	1,250	1,250	750	750	750	750
226.8	381.0	381.0	381.0	381.0	228.6	228.6	228.6	228.6

Table V3.E3.T1. HD 1.1 IBD and PTRD, Continued

		IBD I	From:		PTRD From:			
NEWQD		ECM		Other		ECM		Other
	Front ^{a, b}	Side ^a	Rear ^c	PES^d	Front ^{e, f}	Side ^e	Reare	PES ^e
(lbs)	(ft)	(ft)	(ft)	(ft)	(ft)	(ft)	(ft)	(ft)
[kg]	[m]	[m]	[m]	[m]	[m]	[m]	[m]	[m]
700	1,250	1,250	1,250	1,250	750	750	750	750
317.5	381.0	381.0	381.0	381.0	228.6	228.6	228.6	228.6
1,000	1,250	1,250	1,250	1,250	750	750	750	750
453.6	381.0	381.0	381.0	381.0	228.6	228.6	228.6	228.6
1,500	1,250	1,250	1,250	1,250	750	750	750	750
680.4	381.0	381.0	381.0	381.0	228.6	228.6	228.6	228.6
2,000	1,250	1,250	1,250	1,250	750	750	750	750
907.2	381.0	381.0	381.0	381.0	228.6	228.6	228.6	228.6
3,000	1,250	1,250	1,250	1,250	750	750	750	750
1,360.8	381.0	381.0	381.0	381.0	228.6	228.6	228.6	228.6
5,000	1,250	1,250	1,250	1,250	750	750	750	750
2,268.0	381.0	381.0	381.0	381.0	228.6	228.6	228.6	228.6
7,000	1,250	1,250	1,250	1,250	750	750	750	750
3,175.1	381.0	381.0	381.0	381.0	228.6	228.6	228.6	228.6
10,000	1,250	1,250	1,250	1,250	750	750	750	750
4,535.9	381.0	381.0	381.0	381.0	228.6	228.6	228.6	228.6
15,000	1,250	1,250	1,250	1,250	750	750	750	750
6,803.9	381.0	381.0	381.0	381.0	228.6	228.6	228.6	228.6
20,000	1,250	1,250	1,250	1,250	750	750	750	750
9,071.8	381.0	381.0	381.0	381.0	228.6	228.6	228.6	228.6
30,000	1,250	1,250	1,250	1,250	750	750	750	750
13,607.7	381.0	381.0	381.0	381.0	228.6	228.6	228.6	228.6
45,000	1,250	1,250	1,250	1,423	750	750	750	854
20,411.6	381.0	381.0	381.0	433.7	228.6	228.6	228.6	260.3
50,000	1,289	1,289	1,250	1,474	774	774	750	884
22,679.5	392.9	392.9	381.0	448.9	235.7	235.7	228.6	269.4
70,000	1,442	1,442	1,250	1,649	865	865	750	989
31,751.3	439.5	439.5	381.0	502.2	263.7	263.7	228.6	301.3
100,000	1,625	1,625	1,250	1,857	975	975	750	1,114
45,359.0	495.0	495.0	381.0	565.6	297.0	297.0	228.6	339.4
150,000	2,177	2,177	1,804	2,346	1,306	1,306	1,083	1,408
68,038.5	663.5	663.5	550.0	715.2	398.1	398.1	330.0	429.1
200,000	2,680	2,680	2,469	2,770	1,608	1,608	1,481	1,662
90,718.0	816.8	816.8	752.5	844.4	490.1	490.1	451.5	506.6
250,000	3,149	3,149	3,149	3,151	1,889	1,889	1,889	1,891
113,397.5	959.8	959.8	959.8	960.4	575.9	575.9	575.9	576.2

Table V3.E3.T1. HD 1.1 IBD and PTRD, Continued

		IBD I	From:		PTRD From:				
NEWQD		ECM		Other		ECM		Other	
	Front ^{a, b}	Side ^a	Rear ^c	PES ^d	Front ^{e, f}	Side ^e	Reare	PES ^e	
(lbs)	(ft)	(ft)	(ft)	(ft)	(ft)	(ft)	(ft)	(ft)	
[kg]	[m]	[m]	[m]	[m]	[m]	[m]	[m]	[m]	
300,000	3,347	3,347	3,347	3,347	2,008	2,008	2,008	2,008	
136,077.0	1,020.5	1,020.5	1,020.5	1,020.5	612.3	612.3	612.3	612.3	
500,000	3,969	3,969	3,969	3,969	2,381	2,381	2,381	2,381	
226,795.0	1,209.9	1,209.9	1,209.9	1,209.9	725.9	725.9	725.9	725.9	
(See subpara	agraph V3.E	3.1.2.1.1.)		<u> </u>					
	VQD < 45,00		12 kg], the	distance is c	ontrolled by	fragments.	When frag	ments are	
	if the HFD								
in this fo	otnote may l	be used.							
English l	EQNs (NEW	'QD in lbs,	d in ft)						
NEWQE	0 < 45,000 lb	os:		d = 35*1	NEWQD ^{1/3}		EQN V	3.E3.T1-1	
45,000 11	os < NEWQI	0 < 100,000) lbs:		NEWQD ^{1/3}		EQN V	3.E3.T1-2	
	lbs < NEWQ				55*NEWQI	$0^{0.7227}$	-	3.E3.T1-3	
1	250,000 lbs < NEWQD:				NEWQD ^{1/3}		-	3.E3.T1-4	
	'QNs (NEWQ	_	in m)						
· ·	\leq 20,412 kg		/-	d = 13.8	88*NEWQD1	1/3	EQN V3	3.E3.T1-5	
	g < NEWQL		kg:	d = 13.8	$d = 13.88*NEWQD^{1/3}$			EQN V3.E3.T1-6	
45,359 k	g < NEWQL	O <u><</u> 113,398	kg:					3.E3.T1-7	
	kg < NEWQ			d = 19.8	$d = 19.84*NEWQD^{1/3} EQNV$				
	EQNs (d in f	t, NEWQD	in lbs)		2				
$d \leq 1,24$					$O = d^3/42,87$		•	3.E3.T1-9	
	$< d \le 1,625 \text{ f}$				$O = d^3/42,87$		•	3.E3.T1-10	
	$< d \le 3,150 \text{ f}$	it:			O = 3.60935		~	3.E3.T1-11	
3,150 ft		NEWOD:	n ka)	NEWQI	$O = d^3/125,0$	00	EQN V.	3.E3.T1-12	
d < 379.	QNs (d in m,	, NEWOD I	<u>п ку)</u>	NEWOL	$D = d^3/2,674.$	04	EON V	3.E3.T1-13	
	s m: < d < 495.0.				$0 = a/2,074.$ $0 = d^3/2,674.$		~	3.E3.T1-13	
	< d <u><</u> 495.0. < d < 960.3) = a /2,0/4.) = 8.4761*a		~	3.E3.T1-14 3.E3.T1-15	
960.3 m				~	$Q = 6.4701$ C $Q = d^3/7,809$.		~	3.E3.T1-16	
	frontal expos	sures applie	s to all dire	~			~		
	PM is used as								
kg].					6		, - 0 0 10.	. , ,	

Table V3.E3.T1. HD 1.1 IBD and PTRD, Continued

(Se	e subparagraph V3.E3.1.2.1.1.)								
С	For NEWQD < 100,000 lbs [45,359 kg], the	distance is controlled by fragment	ts and debris. When						
	fragments and debris are absent or the range	to a hazardous debris density of 1	$/600 \text{ ft}^2 [1/55.7 \text{ m}^2] \text{ is}$						
	less than the blast hazard range, then the blast criteria may be used.								
	English EQNs (NEWQD in lbs, d in ft)								
	$NEWQD \le 100,000 \text{ lbs}$:	$d = 25*NEWQD^{1/3}$	EQN V3.E3.T1-17						
	$100,000 \text{ lbs} < \text{NEWQD} \le 250,000 \text{ lbs}$:	$d = 0.004125*NEWQD^{1.0898}$	EQN V3.E3.T1-18						
	250,000 lbs < NEWQD:	$d = 50*NEWQD^{1/3}$	EQN V3.E3.T1-19						
	Metric EQNs (NEWQD in kg, d in m)								
	$\overline{NEWQD} \le 45,359 \text{ kg}$:	$d = 9.92*NEWQD^{1/3}$	EQN V3.E3.T1-20						
	$45,359 \text{ kg} < NEWQD \le 113,398 \text{ kg}$:	$d = 0.002976*NEWQD^{1.0898}$	EQN V3.E3.T1-21						
	113,398 kg < NEWQD:	$d = 19.84*NEWQD^{\widetilde{1/3}}$	EQN V3.E3.T1-22						
	English EQNs (d in ft, NEWQD in lbs)								
	$d \le 1,160 \text{ ft:}$	$NEWQD = d^3/15,625$	EQN V3.E3.T1-23						
	$1,160 \text{ ft} < d \le 3,150 \text{ ft}$:	$NEWQD = 154.2006*d^{0.91760}$	EQN V3.E3.T1-24						
	3,150 ft < d:	$NEWQD = d^3/125,000$	EQN V3.E3.T1-25						
	Metric EQNs (d in m, NEWQD in kg)								
	$d \le 353.8 \ m$:	$NEWQD = d^3/976.19$	EQN V3.E3.T1-26						
	$353.8 \ m < d \le 960.3 \ m$:	$NEWQD = 208.0623*d^{0.91760}$	EQN V3.E3.T1-27						
	960.3 <i>m</i> < <i>d</i> :	$NEWQD = d^3/7,809.53$	EQN V3.E3.T1-28						
d	For NEWQD $< 30,000$ lbs [13,608 kg], the d		and debris. Lesser						
	distances may be permitted for certain situati	ons.							
	English EQNs (NEWQD in lbs, d in ft)	1/2							
	$30,000 \text{ lbs} < \text{NEWQD} \le 100,000 \text{ lbs}$:	$d = 40*NEWQD^{1/3}$	EQN V3.E3.T1-29						
	$100,000 \text{ lbs} < \text{NEWQD} \le 250,000 \text{ lbs}$:	$d = 2.42*NEWQD_{1/3}^{0.577}$	EQN V3.E3.T1-30						
	250,000 lbs < NEWQD:	$d = 50*NEWQD^{1/3}$	EQN V3.E3.T1-31						
	Metric EQNs (NEWQD in kg, d in m)	1.5.05(1) 15(1) 1/3	F011112 F2 F1 22						
	$13,608 \text{ kg} < NEWQD \le 45,359 \text{ kg}$:	$d = 15.87*NEWQD^{1/3}$	EQN V3.E3.T1-32						
	$45,359 \text{ kg} < NEWQD \le 113,398 \text{ kg}$:	$d = 1.1640*NEWQD^{0.577}$	EQN V3.E3.T1-33						
	113,398 kg < NEWQD:	$d = 19.84*NEWQD^{1/3}$	EQN V3.E3.T1-34						
	English EQNs (d in ft, NEWQD in lbs)	NEWOD 13/64 000	EON VA EA EL AC						
	$1,243 \text{ ft} < d \le 1,857 \text{ ft}$:	NEWQD = $d^3/64,000$	EQN V3.E3.T1-35						
	$1,857 \text{ ft} < d \le 3,150 \text{ ft}$:	$NEWQD = 0.2162*d^{1.7331}$ $NEWQD = 4^{3}/125.000$	EQN V3.E3.T1-36						
	3,150 ft < d:	$NEWQD = d^3/125,000$	EQN V3.E3.T1-37						
	<u>Metric EQNs (d in m, NEWQD in kg)</u> 378.6 m < d < 565.6 m:	$NEWQD = d^3/3,989.42$	EON V2 E2 T1 20						
	5/8.0 <i>m</i> < <i>a</i> ≤ 505.0 <i>m</i> : 565.6 <i>m</i> < <i>d</i> ≤ 960.3 <i>m</i> :	NEWQD = d/3,989.42 $NEWQD = 0.7686*d^{1.7331}$	EQN V3.E3.T1-38 EQN V3.E3.T1-39						
	$960.3 \ m < d \le 900.3 \ m$	NEWQD = 0.7080 a $NEWQD = d^3/7,809.53$	EQN V3.E3.T1-39 EQN V3.E3.T1-40						
Α.	Computed as 60 percent of applicable IBD.	NEWQD = a / 7,009.33	EQN V3.E3.11-40						
e f		The MCE in the UDM is used as	the NEWOD						
1	PTRD applies to all directions from an HPM. The MCE in the HPM is used as the NEWQD.								

Table V3.E3.T2. HD 1.1 HFD^{a, b}

NEWQD	Open ^{c, d}	Structure ^{e, f}
(lbs)	(ft)	(ft)
[kg]	[m]	[m]
≤ 0.5	236	200
<u>≤</u> 0.23	71.9	61.0
0.7	263	200
0.3	80.2	61.0
1	291	200
0.45	88.8	61.0
2	346	200
0.91	105.5	61.0
3	378	200
1.4	115.3	61.0
5	419	200
2.3	127.7	61.0
7	445	200
3.2	135.6	61.0
10	474	200
4.5	144.4	61.0
15	506	200
6.8	154.2	61.0
20	529	200
9.1	161.1	61.0
30	561	200
13.6	170.9	61.0
31	563.0	200
14.1	171.7	61.0
50	601	388
22.7	183.2	118.2
70	628	519
31.8	191.3	158.1
100	658	658
45.4	200.4	200.4
150	815	815
68.0	248.5	248.5
200	927	927
90.7	282.6	282.6
300	1,085	1,085
136.1	330.6	330.6
450	1,243	1,243
204.1	378.7	378.7
> 450	1,250	1,250
>204.1	381.0	381.0

<u>Table V3.E3.T2</u>. <u>HD 1.1 HFD</u>, ^{a, b} Continued

Se	See subparagraph V3.E3.1.2.1.1.							
a	Use of equations given in footno	tes c through f, to determine other HFD-NEW(QD combinations, is					
	allowed.							
b	PTRD is 60 percent of HFD.							
c	English EQNs (NEWQD in lbs,	HFD in ft; ln is natural logarithm)						
	NEWQD < 100 lbs:	HFD = 291.3 + [79.2*ln(NEWQD)], with a minimum distance of 236 ft	EQN V3.E3.T2-1					
	NEWQD \geq 100 lbs:	HFD = -1133.9 + [389*ln(NEWQD)]	EQN V3.E3.T2-2					
	Metric EQNs (NEWQD in kg, H	FD in m; ln is natural logarithm)						
	NEWQD < 45.4 kg:	HFD = 107.87 + [24.14*ln(NEWQD)], with	EQN V3.E3.T2-3					
		a minimum distance of 71.9 m						
	$NEWQD \ge 45.4 \ kg$:	HFD = -251.87 + [118.56*ln(NEWQD)]	EQN V3.E3.T2-4					
d	English EQNs (NEWQD in lbs,	HFD in ft; exp [x] is e ^x)						
	HFD < 658 ft:	NEWQD = exp [(HFD/79.2) - 3.678]	EQN V3.E3.T2-5					
	$658 \text{ ft} \leq \text{HFD} < 1,250 \text{ ft}$:	NEWQD = exp [(HFD/389) + 2.914]	EQN V3.E3.T2-6					
	Metric EQNs (NEWQD in kg, H	FD in m; $\exp[x]$ is e^x)						
	HFD < 200.5 m:	NEWQD = exp[(HFD/24.14) - 4.4685]	EQN V3.E3.T2-7					
	$200.5 m \le HFD < 381 m$:	NEWQD = exp[(HFD/118.56) + 2.1244]	EQN V3.E3.T2-8					
e	English EQNs (NEWQD in lbs,	HFD in ft; ln is natural logarithm)						
	NEWQD \leq 31 lbs:	HFD = 200 ft						
	31 lbs $<$ NEWQD \leq 450 lbs:	HFD = -1133.9 + [389*ln(NEWQD)]	EQN V3.E3.T2-9					
	Metric EQNs (NEWQD in kg, H.	FD in m; ln is natural logarithm)						
	$NEWQD \leq 14.1 \ kg$:	HFD = 61.0 m						
		HFD = -251.87 + [118.56*ln(NEWQD)]	EQN V3.E3.T2-10					
f	English EQNs (NEWQD in lbs,							
	$HFD \le 200 \text{ ft:}$	$NEWQD \le 31 lbs$						
	$200 \text{ ft} < \text{HFD} \le 1,250 \text{ ft}$:	NEWQD = exp [(HFD/389) + 2.914]	EQN V3.E3.T2-11					
	Metric EQNs (NEWQD in kg, H.	FD in m; $\exp[x]$ is e^x)						
	$HFD \leq 61.0 m$:	$NEWQD \leq 14.1 \ kg$						
	61.0 m < HFD ≤ 381.0 m:	NEWQD = exp [(HFD/118.56) + 2.2144]	EQN V3.E3.T2-12					

- V3.E3.1.2.1.1.1.8. Selected items have been evaluated for minimum HFD with results shown in Table V3.E3.T3. Other items, through testing, have been hazard classified with a specific HFD presented in the format HD (xx)1.1. The HFD for these items is specified in hundreds of feet (in parenthesis), and they may not be listed in Table V3.E3.T3. The distances for these two categories of select items apply only to items in the open. When in facilities, secondary debris as well as primary fragments must be considered. If in a facility that can contain primary fragments, apply criteria of subparagraphs V3.E3.1.2.1.1.1.1 through V3.E3.1.2.1.1.1.5. If in a facility that cannot stop primary fragments, use the greater distance from Table V3.E3.T3. (for the item being considered) or the HFD associated with the HD (xx)1.1 item or from *the "Open" column of* Table V3.E3.T2. for determining the applicable HFD. ILD shall be IAW paragraph V3.E3.1.4.
- V3.E3.1.2.1.1.1.9. For bare explosives in the open, distance is computed by the formula $d=40W^{1/3}$ [15.87Q^{1/3}]. [English equation V3.E3.1-3] [Metric equation V3.E3.1-4]
- V3.E3.1.2.1.1.2. For HD 1.1 NEWQDs in the range 451 to 30,000 lbs [205 to 13,608 kg], HFD shall be determined according to the criteria in subparagraphs V3.E3.1.2.1.1.2.1. through V3.E3.1.2.1.1.2.7. PTRD is 60 percent of the specified HFD, and ILD shall be IAW paragraph V3.E3.1.4.
- V3.E3.1.2.1.1.2.1. The minimum HFD shall be 1,250 ft [381 m], as shown in Table V3.E3.T1. Lesser distances are permitted if supported by a structural analysis. Facilities sited at 1,235 ft [376 m] or 1,245 ft [380 m] per past standards shall be considered to be in compliance with the 1,250 ft [381 m] minimum requirement.
- V3.E3.1.2.1.1.2.2. For HD 1.1 in a 7-Bar or a 3-Bar ECM, use ECM distances shown in Table V3.E3.T1., as discussed in paragraph V3.E3.1.3.
- V3.E3.1.2.1.1.2.3. For HD 1.1 in an Undefined ECM, where the loading density is \leq 0.028 lbs/ft³ [\leq 0.449 kg/m³], use ECM distances shown in Table V3.E3.T1., as discussed in paragraph V3.E3.1.3.
- V3.E3.1.2.1.1.2.4. For HD 1.1 in an Undefined ECM with minimum internal dimensions of 26 ft [7.92 m] wide and 60 ft [18.29 m] long, use "ECM side and rear" distances of Table V3.E3.T1. and "Other PES" distances of Table V3.E3.T1. for the front exposure.
- V3.E3.1.2.1.1.2.5. For HD 1.1 in an Undefined ECM where the loading density is > 0.028 lbs/ft³ [> 0.449 kg/m³] and internal dimensions are less than 26 ft [7.92 m] wide and 60 ft [18.29 m] long, use "Other PES" distances of Table V3.E3.T1. for front, side, and rear exposures.
- V3.E3.1.2.1.1.2.6. Selected items have been evaluated for minimum HFD with results shown in Table V3.E3.T3. Other items, through testing, have been hazard classified with a specific HFD presented in the format HD (xx)1.1. The HFD for these items is specified in hundreds of feet (in parentheses), and they may not be listed in Table V3.E3.T3. The distances for these two categories of select items apply only to items in the open. When these items are

placed in a facility, apply the criteria of subparagraphs V3.E3.1.2.1.1.2.1. through V3.E3.1.2.1.1.2.5. as appropriate.

Table V3.E3.T3. HFD for Open Stacks of Selected HD 1.1 AE^a

	Number of Units									
Nomenclature	1	2	3	4	5	6	7	8	9	10
Nomenciature	(ft)	(ft)	(ft)	(ft)	(ft)	(ft)	(ft)	(ft)	(ft)	(ft)
	[m]	[m]	[m]	[m]	[m]	[m]	[m]	[m]	[m]	[m]
Sparrow,	280	565	770	955	1,120	1,245				
AIM-7 ^b	85.3	172.2	234.7	291.1	341.4	379.5				
Sidewinder,	400	400	400	400	400	400	400	400	400	400°
AIM-9	121.9	121.9	121.9	121.9	121.9	121.9	121.9	121.9	121.9	121.9^{c}
Chaparral,	400	400	400	400	400	400	400	400	400	400°
MIM-72H	121.9	121.9	121.9	121.9	121.9	121.9	121.9	121.9	121.9	121.9^{c}
Maverick,	400	500	500							
AGM 65 A/B/D	121.9	152.4	152.4							
Maverick,	670	900 ^d	1,200 ^d							
AGM 65 E/F/G	204.2	274.3^{d}	365.8^{d}							
ASPOC	500	500	500							
ASROC	152.4	152.4	152.4							
Cluster Bomb	800	800	910	945	965	982	1,000	1,020	1,035	1,055 ^f
Unit-87 ^e	243.8	243.8	277.4	288.0	291.4	299.3	304.8	310.9	315.5	321.6 ^f
	900	900	900	900	900	900	900	900	900	900°
Improved Hawk	274.3	274.3	274.3	274.3	274.3	274.3	274.3	274.3	274.3	274.3°
	500	500	500							
Penguin ^e	152.4	152.4	152.4							
Projectile,	340	355	525	660	725	775	810	845	870	890 ^f
105 millimeter	103.6	108.2	160.0	201.2	221.0	236.2	246.9	257.6	265.2	271.3 ^f
(mm) ^g	103.0	108.2		201.2	221.0	230.2	240.9	237.0	203.2	2/1.3
Projectile,	415	590	770	955	1,035	1,095	1,145	1,195	1,235	
155 mm	126.5	179.8	234.7	291.1	315.5	333.8	349.0	364.2	376.4	
Decidatile 5"/54	300	375	475	570	680	790	860	925	1,005	1,085
Projectile, 5"/54	91.4	114.3	144.8	173.7	207.3	240.8	262.1	281.9	306.3	330.7
11e	500	600 ^h	600 ^h	600 ^h						
Harpoon ^e	152.4	182.9 ^h	182.9^{h}	182.9^{h}						
Tomahawk ^e	500	600 ^h	600 ^h	600 ^h						
Tomanawk	152.4	182.9 ^h	182.9^{h}	182.9^{h}						
Tomahawk Loading	750									
on an SSGN ⁱ	228.6									
Bomb, 500-	670									
pound, MK 82	204.2									
Bomb, 1,000-	815									
pound, MK 83	248.4									
Bomb, 2,000-	925									
pound, MK 84	281.9									
Bomb,	880									
BLU-109	268.2									
Bomb, 750-pound,	690									
M117	210.3									
Torpedo,	500	500	500	500	500	500	500	500		
MK 46	152.4	152.4	152.4	152.4	152.4	152.4	152.4	152.4		

Table V3.E3.T3. HFD for Open Stacks of Selected HD 1.1 AE, a Continued

	Number of Units										
		1	2	3	4	5	6	7	8	9	10
N	omenclature	(ft)	(ft)	(ft)	(ft)	(ft)	(ft)	(ft)	(ft)	(ft)	(ft)
		[m]	[m]	[m]	[m]	[m]	[m]	[m]	[m]	[m]	[m]
Tot	pedo,	[mi]	[III]	[III]	[111]	[III]	[III]	[III]	[III]	[111]	[111]
NAT	pedo, K 48 ^{i, j, k}	630	775	875	925						
,	z-ton truck,										
	arger,	192.0	236.2	266.7	281.9						
	hielded)										
101	pedo,	500	500	550	600	635	670	700	725	755	780 ^f
	48 ^{i, kj, l}	300	300	330	000	033	070	700	123	133	780
	ielded, or										
	er means of	152.4	152.4	167.6	182.9	193.5	204.2	213.4	221.0	230.1	237.7 ^f
trar	isport)										
a	All of the HF	Ds in this	table may	be applie	d to both p	ackaged	and unpa	ckaged co	nfiguratio	ons.	
b	Those items v	with a WA	II-17 warh	ead			. 1				
c	Ten units or r				ot which t	hic dictor	oo is over	andad by t	ho distan	oo roquire	monts of
			the point is	sicaciicu	at willen t	ilis distai	ice is exci	cucu by t	ne distan	cc require	inches of
d	Table V3.E3.T1. Use the distance shown only where there are less than 25 unrelated people exposed in any arc encompassing										
u											
	45 degrees from 900 ft [274 m] to 1,250 ft [381 m] from the PES.										
e											
f	, , ,										
	10 units consult the applicable Service guidance.										
g	105-mm projectiles and 105-mm complete rounds not in standard storage or shipping containers are HD 1.1.										
h	When handling	ng more th	an one mis	sile, the	missiles m	ust be tra	nsported	or handled	l in a nos	e-to-tail	
	configuration	and in the	eir launch c	apsule or	shipping	container	; furthern	nore, they	must be a	aligned ar	nd handled
	so that each g	group of tw	o missiles	is located	d outside o	f the war	head frag	ment bear	n spray re	egion of t	he other
	two missiles.										
i	Handling is l	imited to o	ne launch	tube at a	time, with	other tub	es closed	; risks ass	ociated w	vith possi	ble
	propagation	from the T	omahawk b	being han	dled to all	other an	ımunition	and explo	osives in t	he ŜSGN	, as well
	as to ammuni	ition and e	xplosives i	n nearby	combatani	ships an	d boats, n	nust be as	sumed by	the Navy	under an
	appropriate a	leviation fi	rom these s	standards	. If handli	ng is not	limited to	one laun	ch tube a	t a time, v	vith other
	tubes closed,	the NEW	of the full S	SGN loa	d will appl	y for sitir	ig IAW w	ith this Mo	anual. Th	ne reduce	d QD arc
	shall be draw	n from the	tube. Pie	r-side sta	ging areas	must be	sited; ho	vever, the	reduced	QD in thi	is table for
	Tomahawk m	issiles maj	y be used p	rovided t	he restrict	ions of fo	otnote h	are applied	d.		
i j	All models, in	ncluding A	dvanced C	Capability							
jk	These distance					es) from	2½-ton tr	ucks (or la	arger) wh	ere sandh	ag (or
J. v											
	other equivalent) shielding (as described in Footnote k) is not present between the leading edge of the torpedo(es) warhead and the truck crew cab to prevent the crew cab and windshield from contributing to the										
	debris.	Lineau dir	a me muck	210.17 Cut	to proven	010 ۷	. cao ana	., 1114511101	110111 00		5 10 1110
k l	These distance	es may be	used wher	n handline	g tornedo(es) from:					
X.			r larger) wi				ent) shiel	ding hetw	een the le	adino edo	ge of the
	torpedo(es) w										
	debris, or	arricad arr	a me muck	CIOW CUL	, to preven		, cao and	,, 1110311101	110111 (Jimioum	5 10 1110
	(Sandbag shie	eld require	ment is ear	nivalent t	o a minim	um thick	ness of 2	ft [() 61 m	l of sand	hetween t	the truck
	crew cab and										
	ciew cab allu	are torped	(cs). 111C	Janabag	o must sim	cia an pa	is of the	ciew cab	una wina	omera mo	111 1110

cranes.

2. Other means of transport such as flatbed trailers, boats, torpedo transporters, forklifts, or portable

- V3.E3.1.2.1.1.2.7. For bare explosives in the open, distance is computed by the formula $d=40W^{1/3}$ [15.87Q^{1/3}]. [English equation V3.E3.1-3] [Metric equation V3.E3.1-4]
- V3.E3.1.2.1.1.3. For HD 1.1 NEWQDs > 30,000 lbs [13,608 kg] HFD will be IAW Table V3.E3.T1. Lesser distances are permitted if supported by a structural analysis. PTRD is 60 percent of HFD and ILD shall be IAW paragraph V3.E3.1.4. The following apply to use of the reduced ECM distances shown in Table V3.E3.T1. for the NEW range between 30,000 lbs [13,608 kg] and 250,000 lbs [113,398 kg]:
- V3.E3.1.2.1.1.3.1. For HD 1.1 in a 7-Bar or a 3-Bar ECM, where internal dimensions are a minimum of 26 ft [7.92 m] wide and 60 ft [18.29 m] long, use ECM distances shown in Table V3.E3.T1.
- V3.E3.1.2.1.1.3.2. For HD 1.1 in a 7-Bar or a 3-Bar ECM, where internal dimensions are less than 26 ft [7.92 m] wide and 60 ft [18.29 m] long, use "Other PES" distances of Table V3.E3.T1. for front, side, and rear exposures.
- V3.E3.1.2.1.1.3.3. For HD 1.1 in an Undefined ECM, where internal dimensions are a minimum of 26 ft [7.92 m] wide and 60 ft [18.29 m] long, use "ECM side and rear" distances of Table V3.E3.T1. and "Other PES" distances of Table V3.E3.T1. for the front exposure.
- V3.E3.1.2.1.1.3.4. For HD 1.1 in an Undefined ECM, where internal dimensions are less than 26 ft [7.92 m] wide and 60 ft [18.29 m] long, use "Other PES" distances of Table V3.E3.T1. for front, side, and rear exposures.
- V3.E3.1.2.1.1.4. For sparsely populated locations (i.e., no more than 25 persons located in any sector bounded by the sides of a 45-degree angle, with the vertex at the PES, and the 900 ft [274 m] and 1,250 ft [381 m] arcs from the PES), the minimum 1,250 ft [381 m] fragment distance may be reduced to 900 ft [274 m] if the NEWQD of the PES does not exceed 11,400 lbs [5,171 kg]. These minimum fragment distance reductions may not be applied to PTRs (even those to which IBD is required, such as a joint DoD–non-DoD use runway, or a high traffic density road).
- V3.E3.1.2.1.1.5. For PTRs, the minimum fragment distance for HD 1.1 AE shall be based on the traffic density considered at three levels: high, medium, and low. The traffic density shall be averaged over a normal (non-holiday) week in terms of number of passengers during a 24-hour period. Minimum fragment distance reductions based on sparse population considerations addressed in subparagraph V3.E3.1.2.1.1.4. do not apply to PTRs (even those to which IBD is required, such as a joint DoD—non-DoD use runway, or a high traffic density road). (In applying criteria other than the default values given in subparagraphs V3.E3.1.2.1.1.5.1. through V3.E3.1.2.1.1.5.3. (which are based on car (and rail) speed of 50 miles per hour (mph) [80 kilometers per hour (kph)], and a ship speed of 10 mph [16 kph]), considerations such as the following shall be taken into account to establish exposure levels: speed of vehicles, number of passengers per vehicle, protection afforded by the vehicle, variation

in daily traffic levels in relation to AE activities, and seasonal traffic trends. The default value of two passengers per car may be used to estimate traffic density.)

- V3.E3.1.2.1.1.5.1. <u>High-Traffic Density</u>. If routes have 10,000 or more car or rail passengers per day, or 2,000 or more ship passengers per day, then IBD criteria apply.
- V3.E3.1.2.1.1.5.2. <u>Medium-Traffic Density</u>. If routes have between 400 and 10,000 car or rail passengers per day, or between 80 and 2,000 ship passengers per day, then 60 percent of the specified minimum fragment distance for IBD applies. As a minimum, these criteria apply to any recreational activity that is extensive and occurs on a regular basis.
- V3.E3.1.2.1.1.5.3. <u>Low-Traffic Density</u>. If routes have fewer than 400 car or rail passengers per day, or fewer than 80 ship passengers per day, then no minimum fragment distance is required. Minimum distance shall be 60 percent of IBD based on blast criteria (24W^{1/3}/30W^{1/3} [9.52Q^{1/3}/11.9Q^{1/3}]) only.
- V3.E3.1.2.1.1.5.4. <u>Other Exposures</u>. For other exposures that are permitted at PTRD, fragment distance minimums for HD 1.1 AE shall be at least 60 percent of the specified minimum fragment distance for IBD.
 - V3.E3.1.2.1.2. Minimum fragment distances apply to:
- V3.E3.1.2.1.2.1. An installation's boundary unless the area outside the boundary naturally prohibits access or is government land that is not open to the public. When a QD arc extends beyond an installation's boundary, and this exclusion applies, the DoD Component shall certify IBD protection need not be applied to the encumbered area and shall establish procedures to monitor the area for any change in status.
 - V3.E3.1.2.1.2.2. Administration and housing areas.
- V3.E3.1.2.1.2.3. Recreation facilities (e.g., ball diamonds, golf courses, and volleyball courts). (See subparagraph V3.E3.1.2.1.3.1. for situations where minimum fragment distances do not apply to recreational facilities.)
 - V3.E3.1.2.1.2.4. Flight-line passenger service functions (e.g., terminal buildings).
- V3.E3.1.2.1.2.5. Main powerhouses that provide vital utilities to a major portion of an installation.
- V3.E3.1.2.1.2.6. Inert storage and shops that by reason of their vital strategic nature, or high intrinsic value of their contents, should not be placed at risk.
- V3.E3.1.2.1.2.7. Functions that, if momentarily put out of action, would cause an immediate secondary hazard by reason of their failure to function.
 - V3.E3.1.2.1.2.8. Private vehicles parked in administrative areas.

- V3.E3.1.2.1.3. Examples when minimum fragment and firebrand distances need not apply are:
- V3.E3.1.2.1.3.1. Recreation or training facilities when such facilities are located near AE support operations and are used by off-duty military or on-duty military or DoD civilians or contractors (e.g., munitions workers, security guards, and firefighters) who directly support these AE operations.
- V3.E3.1.2.1.3.2. Related and support DoD-controlled functions for which IMD and ILD would normally apply.
- V3.E3.1.2.1.3.3. Maintenance, supply, training facilities, and operations offices for logistical or operational support of combat aircraft, battalion-size or smaller delivery or AE supply units, separate air defense firing batteries, or a single pier or wharf for which the AE in a PES is intended.
- V3.E3.1.2.1.3.4. Between a PES and inert storage, whether in a facility or in the open.
- V3.E3.1.2.1.3.5. Between facilities in an operating line, between operating lines, and between operating lines and storage locations.
- V3.E3.1.3. <u>IBD and PTRD</u>. Subparagraph V3.E3.1.2.1.1. specifies required separation distances to inhabited buildings and PTRs for ECMs and other types of PESs containing HD 1.1. Permissible exposures at these distances are listed in subparagraphs V3.E3.1.1.4. through V3.E3.1.1.6.
- V3.E3.1.3.1. <u>ECM</u>. Specified separations from ECMs consider reductions in blast overpressure attributable to the earth cover of ECMs, when the earth cover has a minimum thickness of 2 ft [0.61 m]. See subparagraph V3.E3.1.2.1.1. for application of ECM distances of Table V3.E3.T1. to 7-Bar, 3-Bar, and Undefined ECMs. The definitions for "front," "side," and "rear" for ECMs follow and are illustrated in Figure V3.E3.F1. in the appendix to this enclosure.
- V3.E3.1.3.1.1. The forward sector, or "front," of an ECM is that area 60 degrees either side of the ECM's centerline (120 degrees combined angle), with the vertex of the angle placed so that the sides of the angle pass through the intersection of the headwall and sidewalls.
- V3.E3.1.3.1.2. The rear sector, or "rear," of an ECM is that area 45 degrees either side of the magazine centerline (90 degrees combined angle) with the vertex of the angle placed so that the sides of the angle pass through the intersection of the rear and side walls.
 - V3.E3.1.3.1.3. All other orientations are considered "side" sectors.

- V3.E3.1.3.2. <u>High Performance Magazine (HPM)</u>. Testing has shown that the design of the earth-bermed HPM attenuates pressures relative to an unconfined surface burst similar to that indicated in subparagraph V3.E3.1.3.1. for an ECM. The following pertain to siting of an HPM:
- V3.E3.1.3.2.1. An HPM has a "front" sector and a "side" sector. The definition of "front" for an ECM (see subparagraph V3.E3.1.3.1.1.) applies to an HPM. All other orientations are considered "side" sectors. Figure V3.E3.F2. in the appendix to this enclosure illustrates the sectors associated with an HPM. An HPM has no "rear" sector.
- V3.E3.1.3.2.2. The values shown in Table V3.E3.T41. for front exposure from an ECM also apply to the front of an HPM.
- V3.E3.1.3.2.3. The values shown in Table V3.E3.T41. for side exposure from an ECM apply to the remainder (all but the front) of an HPM.
- V3.E3.1.4. <u>ILD</u>. Separation distances required between AE and non-AE buildings and sites within an AE operating line are listed for various quantities of HD 1.1 AE in Table V3.E3.T5. Permissible exposures at ILD are listed in subparagraphs V3.E3.1.1.1. (barricaded ILD) and V3.E3.1.1.2. (unbarricaded ILD). In order to apply barricaded ILD, barricades must comply with paragraph V2.E5.4.2. The separation distance between an operating building and its service magazine shall be based on the NEWQD and the HD of the AE in the magazine and not that in other parts of the operating line.
- V3.E3.1.4.1. <u>ILD From ECM</u>. Testing has shown that some attenuation of airblast overpressure relative to an unconfined surface burst occurs out the sides and rear of an ECM and a slight increase occurs out the front of an ECM. The equivalent 9W^{1/3} [3.57Q^{1/3}] (12 psi [82.7 kPa] (barricaded)) and 18W^{1/3} [7.14 Q^{1/3}] (3.5 psi [24 kPa] (unbarricaded)) ILD from an ECM, when accounting for this attenuation, are given in Table V3.E3.T4. Airblast forms the bases for the equations given in the footnotes for Table V3.E3.T4.
- V3.E3.1.4.2. <u>Barricaded ILD From an ECM</u>. Subparagraph V3.E3.1.5.4. provides criteria for the application of barricaded ILD from an ECM.
- V3.E3.1.4.3. <u>ILD From HPM</u>. The values shown in Table V3.E3.T4. for front exposure from an ECM also apply to front exposures from an HPM. The values shown in Table V3.E3.T4. for side exposure from an ECM apply to all other orientations of an HPM. The side of an HPM is considered barricaded, provided the earth barricading complies with the design drawing.
- V3.E3.1.5. <u>IMD</u>. Magazines for HD 1.1 shall be separated one from another per Tables V3.E3.T6., V3.E3.T7., and V3.E3.T8. Table V3.E3.T6. provides orientation relationships for ECM and Tables V3.E3.T7. and V3.E3.T8. provide the actual separation distances.
- V3.E3.1.5.1. <u>Siting Rules</u>. For examples of siting rules for various magazine orientations see Figures V3.E3.F1. through V3.E3.F8. in the appendix to this enclosure.

 $V3.E3.1.5.2. \ \underline{Barricaded\ IMD\ From\ ECM}. \ Subparagraph\ V3.E3.1.5.4. \ provides\ criteria$ for the application of barricaded IMD from ECM.



Table V3.E3.T4. HD 1.1 ILD from ECM

NEWOD		Barricaded		Unbarricaded			
NEWQD	Front ^a	$Side^b$	Rear ^c	Front ^d	Side ^e	Rear ^f	
(lbs)	(ft)	(ft)	(ft)	(ft)	(ft)	(ft)	
[kg]	[m]	[m]	[m]	[m]	[m]	[m]	
50	37	26	22	66	59	44	
22.7	11.2	7.9	6.7	20.2	18.0	13.5	
70	41	29	25	74	66	49	
31.8	12.6	8.8	7.5	22.6	20.1	15.1	
100	46	32	28	84	74	56	
45.4	14.2	9.9	8.5	25.5	22.6	17.0	
150	53	37	32	96	85	64	
68.0	16.2	11.3	9.7	29.1	25.9	19.4	
200	58	41	35	105	94	70	
90.7	17.8	12.5	10.7	32.1	28.5	21.4	
300	67	47	40	120	107	80	
136.1	20.4	14.3	12.2	36.7	32.7	24.5	
500	79	56	48	143	127	95	
226.8	24.2	17.0	14.5	43.5	38.7	29.0	
700	89	62	53	160	142	107	
317.5	27.1	19.0	16.2	48.7	43.3	32.5	
1,000	100	70	60	180	160	120	
453.6	30.5	21.4	18.3	54.9	48.8	36.6	
1,500	114	80	69	206	183	137	
680.4	34.9	24.5	20.9	62.8	55.9	41.9	
2,000	126	88	76	227	202	151	
907.2	38.4	26.9	23.0	69.1	61.5	46.1	
3,000	144	101	87	260	231	173	
1,360.8	44.0	30.8	26.4	79.1	70.4	52.7	
5,000	171	120	103	308	274	205	
2,268.0	52.2	36.5	31.3	93.8	83.4	62.5	
7,000	191	134	115	344	306	230	
3,175.1	58.4	40.9	35.0	104.9	93.3	70.0	
10,000	215	151	129	388	345	259	
4,535.9	65.7	46.0	39.4	118.2	105.1	78.8	
15,000	247	173	148	444	395	296	
6,803.9	75.2	52.7	45.1	135.3	120.3	90.2	
20,000	271	190	163	489	434	326	
9,071.8	82.8	58.0	49.6	148.9	132.4	99.3	
30,000	311	218	186	559	497	373	
13,607.7	94.8	66.4	56.8	170.5	151.6	113.6	
50,000	368	258	221	663	589	442	
22,679.5	112.4	78.7	67.4	202.1	179.7	134.7	

Table V3.E3.T4. HD 1.1 ILD from ECM, Continued

	TENLO D		Barricade	ed		Unbarricac	led			
N	IEWQD	Front ^a	Side ^b	Rear ^c	Front ^d	Side ^e	Rear ^f			
	(lbs)	(ft)	(ft)	(ft)	(ft)	(ft)	(ft)			
	[kg]	[m]	[m]	[m]	[m]	[m]	[m]			
,	70,000	412	288	247	742	659	495			
3	1,751.3	125.7	88.0	75.4	226.1	201.1	150.7			
1	00,000	464	325	278	835	743	557			
4	5,359.0	141.6	99.1	84.9	254.6	226.5	169.8			
1	50,000	531	372	319	956	850	653			
6	8,038.5	162.1	113.5	97.2	291.5	259.2	199.1			
2	200,000	585	409	351	1,053	936	746			
9	0,718.0	178.4	124.9	106.9	320.8	285.3	227.4			
3	300,000	669	469	402	1,205	1,071	937			
13	36,077.0	204.2	143.0	122.4	367.2	326.6	285.7			
5	500,000	715	714	714	1,429	1,429	1,429			
22	26,795.0	218.0	217.7	217.7	435.4	435.4	435.4			
	a English EQNs (NEWQD in lbs, d in ft) NEWQD \leq 300,000 lbs: 300,000 lbs $<$ NEWQD \leq 500,000 lbs: d \leq 669 ft: 669 ft $<$ d \leq 715 ft: Metric EQNs (NEWQD in kg, d in m) NEWQD \leq 136,077 kg: 136,077 kg $<$ NEWQD \leq 226,795 kg: d \leq 204.2 m: 204.2 $<$ d \leq 218.0 m:			d = 10*NEWQD ^{1/3} d = (13.659 - 1.6479 + 1.4358 x 10 ⁻¹ *, NEWQD = d ³ /1000 NEWQD = 1.50138 10 ⁵ *d + 1002.9*6 d = 3.97*NEWQD ^{1/3} d = (5.419 - 1.4410 + 2.7684 x 10 ⁻¹¹ ; NEWQD = d ³ /62.429 NEWQD = 6.80924 x 10 ⁶ *d + 4895.9	VQD ^{1/3} x WQD ^{1/3}	EQN V3.E3.T4-1 EQN V3.E3.T4-2 EQN V3.E3.T4-3 EQN V3.E3.T4-4 EQN V3.E3.T4-5 EQN V3.E3.T4-6 EQN V3.E3.T4-7 EQN V3.E3.T4-7				
b		Ns (NEWQD in	lbs, d in ft)	1 7*NEWOD1/3			EON VA ES EA O			
		300,000 lbs: s < NEWQD \le 40	00,000 lbs:	$d = 7*NEWQD^{1/3}$ d = (1.0848 + 1.986) $*NEWQD^{1/3}$	x 10 ⁻⁵ *NEWQD)	EQN V3.E3.T4-9 EQN V3.E3.T4-10			
		400,000 lbs:		$d = 9*NEWQD^{1/3}$			EQN V3.E3.T4-11			
	d ≤ 469 ft:	7.		$NEWQD = d^3/343$			EQN V3.E3.T4-12			
	469 ft < d <	≤ 663 ft:		NEWQD = 57,424 +	- 515.89*d		EQN V3.E3.T4-13			
	d > 663 ft:	Vs (NEWQD in k	a din m	$NEWQD = d^3/729$			EQN V3.E3.T4-14			
		<u>vs (NEWQD in k</u> 136,077 kg:	<u>g, a m m)</u>	$d = 2.78*NEWQD^{1/3}$	3		EQN V3.E3.T4-15			
		$< NEWQD \le 18$	31,434 kg:	d = (0.4303 + 1.736) *NEWQD ^{1/3}		D)	EQN V3.E3.T4-16			
	NEWQD >	181,436 kg:		$d = 3.57*NEWQD^{1/3}$			EQN V3.E3.T4-17			
	$d \leq 143.7 n$			$NEWQD = d^3/21.41.$			EQN V3.E3.T4-18			
		$d \le 202.8 \ m$:		NEWQD = 26,048 +			EQN V3.E3.T4-19			
	d > 202.8 n	n:		$NEWQD = d^3/45.51$	1		EQN V3.E3.T4-20			

<u>Table V3.E3.T4</u>. <u>HD 1.1 ILD from ECM</u>, Continued

c	English EQNs (NEWQD in lbs, d in ft)		
	NEWQD ≤ 300,000 lbs:	$d = 6*NEWQD^{1/3}$	EQN V3.E3.T4-21
	$300,000 \text{ lbs} < \text{NEWQD} \le 400,000 \text{ lbs}$:	$d = (-3.059 + 3.0228 \times 10^{-5} * NEWQD)$ * NEWQD ^{1/3}	EQN V3.E3.T4-22
	NEWQD > 400,000 lbs:	$d = 9*NEWQD^{1/3}$	EQN V3.E3.T4-23
	$d \le 402 \text{ ft}$:	$NEWQD = d^3/216$	EQN V3.E3.T4-24
	$\frac{-}{402}$ ft < d \leq 665 ft:	NEWQD = 148,160 + 379.7*d	EQN V3.E3.T4-25
	d > 665 ft:	$NEWQD = d^3/729$	EQN V3.E3.T4-26
	Metric EQNs (NEWQD in kg, d in m)		
	$NEWQD \le 136,077 \ kg$:	$d = 2.38*NEWQD^{1/3}$	EQN V3.E3.T4-27
	$136,077 \ kg < NEWQD \le 181,436 \ kg$:	$d = (-1.2135 + 2.6437 \times 10^{-5} * NEWQD)$ $*NEWQD^{1/3}$	EQN V3.E3.T4-28
	NEWQD > 181,436 kg:	$d = 3.57*NEWQD^{1/3}$	EQN V3.E3.T4-29
	$d \le 122.6 m$:	$NEWQD = d^3/13.485$	EQN V3.E3.T4-30
		NEWQD = 67,206 + 565.05*d	EQN V3.E3.T4-31
L	d > 202.8 m:	$NEWQD = d^3/45.511$	EQN V3.E3.T4-32
d	English EQNs (NEWQD in lbs, d in ft)		
	NEWQD \leq 500,000 lbs:	$d = 18*NEWQD^{1/3}$	EQN V3.E3.T4-33
	d ≤ 1,429 ft:	$NEWQD = d^3/5,832$	EQN V3.E3.T4-34
	Metric EQNs (NEWQD in kg, d in m)		
	$NEWQD \leq 226,795 \text{ kg}$:	$d = 7.14*NEWQD^{1/3}$	EQN V3.E3.T4-35
	d > 435.4 m:	$NEWQD = d^3/364.086$	EQN V3.E3.T4-36
e	English EQNs (NEWQD in lbs, d in ft)	1/3	
	NEWQD ≤ 300,000 lbs:	$d = 16*NEWQD^{1/3}$	EQN V3.E3.T4-37
	$300,000 \text{ lbs} < \text{NEWQD} \le 400,000 \text{ lbs}$:	$d = (9.9683 + 2.0135 \times 10^{-5} * NEWQD)$ *NEWQD ^{1/3}	EQN V3.E3.T4-38
	NEWQD > 400,000 lbs:	$d = 18*NEWQD^{1/3}$	EQN V3.E3.T4-39
	d ≤ 1071 ft:	$NEWQD = d^3/4,096$	EQN V3.E3.T4-40
	$1,071 \text{ ft} < d \le 1,328 \text{ ft}$:	NEWQD = -118,180 + 390.35*d	EQN V3.E3.T4-41
	d > 1,328 ft:	$NEWQD = d^3/5,832$	EQN V3.E3.T4-42
	Metric EQNs (NEWQD in kg, d in m)	1/3	
	$NEWQD \le 136,077 \text{ kg}$:	$d = 6.35 * NEWQD^{1/3}$	EQN V3.E3.T4-43
	$136,077 \text{ kg} < NEWQD \le 181,436 \text{ kg}$:	$d = (3.9544 + 1.76097 \times 10^{-5} *NEWQD)$	EQN V3.E3.T4-44
	WEWOD : 191 4361	*NEWQD ^{1/3}	EON 112 E2 E4 45
	NEWQD > 181,436 kg:	$d = 7.14*NEWQD^{1/3}$ NEWQD ** 3.755.700	EQN V3.E3.T4-45
	$d \le 326.6 \text{ m}$:	$NEWQD = d^3/255.709$	EQN V3.E3.T4-46
	$122.6 m < d \le 202.8 m$:	$NEWQD = -53,605 + 580.89*d$ $NEWOD = d^{3}/364.086$	EQN V3.E3.T4-47
f	d > 404.7 m: English EQNs (NEWQD in lbs, d in ft)	NEWQD = a / 304.000	EQN V3.E3.T4-48
1	NEWQD \leq 100,000 lbs:	$d = 12*NEWQD^{1/3}$	EQN V3.E3.T4-49
	$100,000 \text{ lbs} < \text{NEWQD} \le 300,000 \text{ lbs}$:	d = 12.4 NEWQD $d = (11.521 + 1.9918 \times 10^{-6} \text{*} \text{NEWQD})$	EQN V3.E3.T4-49 EQN V3.E3.T4-50
	100,000 103 < 11L 11 QD < 300,000 105.	$+ 2.0947 \times 10^{-11} \text{*NEWQD}^2) \text{*NEWQD}^{1/3}$	LQ1(13.L3.17-30
	$300,000 \text{ lbs} < \text{NEWQD} \le 400,000 \text{ lbs}$:	$d = (1.9389 + 4.0227 \times 10^{-5} * NEWQD)$ * NEWQD ^{1/3}	EQN V3.E3.T4-51
	NEWQD > 400,000 lbs:	$d = 18*NEWQD^{1/3}$	EQN V3.E3.T4-52
	$d \le 557 \text{ ft:}$	$NEWQD = d^3/1,728$	EQN V3.E3.T4-53
	$\frac{-}{557}$ ft < d \leq 938 ft:	NEWQD = -193,080 + 526.83*d	EQN V3.E3.T4-54
	938 ft $<$ d \leq 1,328 ft:	NEWQD = 60,778 + 255.83*d	EQN V3.E3.T4-55
	d > 1,328 ft:	$NEWQD = d^3/5,832$	EQN V3.E3.T4-56

Table V3.E3.T4. HD 1.1 ILD from ECM, Continued

f	Metric EQNs (NEWQD in kg, d in m)		
	$NEWQD \leq 45,359 \ kg$:	$d = 4.76*NEWQD^{1/3}$	EQN V3.E3.T4-57
	$45,359 \text{ kg} < NEWQD \leq 136,077 \text{ kg}$:	$d = (4.5704 + 1.7420 \times 10^{-6} * NEWQD + 4.0389 \times 10^{-11} * NEWQD^{2}) * NEWQD^{1/3}$	EQN V3.E3.T4-58
	$136,077 \text{ kg} < NEWQD \le 181,436 \text{ kg}$:	$d = (0.7692 + 3.5182 \times 10-5*NEWQD)$ *NEWQD ^{1/3}	EQN V3.E3.T4-59
	NEWQD > 181,436 kg:	$d = 7.14*NEWQD^{1/3}$	EQN V3.E3.T4-60
	$d \le 169.8 \ m$:	$NEWQD = d^3/107.877$	EQN V3.E3.T4-61
	<i>169.8 m</i> < <i>d</i> ≤ <i>285.7 m</i> :	NEWQD = -87,578 + 784.00*d	EQN V3.E3.T4-62
	$285.7 m < d \le 404.7 m$:	NEWQD = 27,568 + 380.7*d	EQN V3.E3.T4-63
	d > 404.7 m:	$NEWQD = d^3/364.086$	EQN V3.E3.T4-64

Table V3.E3.T5. HD 1.1 ILD

NEWQD	Barricaded Distance ^a	Unbarricaded Distance ^b
(lbs)	(ft)	(ft)
[kg]	[m]	[m]
50°	33	66
22.7^{c}	10.1	20.2
70	37	74
31.8	11.3	22.6
100	42	84
45.4	12.7	25.5
150	48	96
68.0	14.6	29.1
200	53	105
90.7	16.0	32.1
300	60	120
136.1	18.4	36.7
500	71	143
226.8	21.8	43.5
700	80	160
317.5	24.4	48.7
1,000	90	180
453.6	27.4	54.9
1,500	103	206
680.4	31.4	62.8
2,000	113	227
907.2	34.6	69.1
3,000	130	260
1,360.8	39.6	79.1
5,000	154	308
2,268.0	46.9	93.8
7,000	172	344
3,175.1	52.5	104.9
10,000	194	388
4,535.9	59.1	118.2
15,000	222	444
6,803.9	67.6	135.3
20,000	244	489
9,071.8	74.5	148.9
30,000	280	559
13,607.7	85.2	170.5

Table V3.E3.T5. HD 1.1 ILD, Continued

Clbs Clbs Clt Cl		NEWOD	Barricaded	Unbarricaded						
[kg]		NEWQD	Distance ^a	Distance ^b						
S0,000 332 663 22,679.5 101.1 202.1 70,000 371 742 31,751.3 113.0 226.1 100,000 418 835 45,359.0 127.3 254.6 150,000 478 956 68,038.5 145.7 291.5 200,000 526 1,053 90,718.0 160.4 320.8 300,000 602 1,205 136,077.0 183.6 367.2 500,000 ^d 714 1,429 226,795.0 ^d 217.7 435.4 700,000 799 1,598 317,513.0 243.6 487.1 1,000,000 900 1,800 453,590.0 274.3 548.6 1,500,000 1,134 2,268 907,180.0 345.6 691.2 3,000,000 1,298 2,596 1,360,770.0 395.6 791.2 5,000,000 1,539 3,078 2,267,950.0 469.0 938.1 a English EONs (d in ft, NEWQD in lbs) d = 9*NEWQD ^{1/3} EQN V3.E3.T5-1 EQN V3.E3.T5-2 Metric EQNs (d in m, NEWQD in lbs) d = 18*NEWQD = d ³ /5,832 EQN V3.E3.T5-5 EQN V3.E3.T5-5		(lbs)	(ft)	(ft)						
22,679.5 101.1 202.1		[kg]	[m]	[m]						
70,000 371 742 31,751.3 113.0 226.1 100,000 418 835 45,359.0 127.3 254.6 150,000 478 956 68,038.5 145.7 291.5 200,000 526 1,053 90,718.0 160.4 320.8 300,000 602 1,205 136,077.0 183.6 367.2 500,000 ^d 714 1,429 226,795.0 ^d 217.7 435.4 700,000 799 1,598 317,513.0 243.6 487.1 1,000,000 900 1,800 453,590.0 274.3 548.6 1,500,000 1,030 2,060 680,385.0 314.0 628.0 2,000,000 1,134 2,268 907,180.0 345.6 691.2 3,000,000 1,298 2,596 1,360,770.0 395.6 791.2 5,000,000 1,539 3,078 2,267,950.0 469.0 938.1 a English EONs (d in ft, NEWQD in lbs) d = 9*NEWQD = d³/729		50,000								
31,751.3		22,679.5	101.1	202.1						
100,000		70,000	371	742						
45,359.0 127.3 254.6 150,000 478 956 68,038.5 145.7 291.5 200,000 526 1,053 90,718.0 160.4 320.8 300,000 602 1,205 136,077.0 183.6 367.2 500,000 ^d 714 1,429 226,795.0 ^d 217.7 435.4 700,000 799 1,598 317,513.0 243.6 487.1 1,000,000 900 1,800 453,590.0 274.3 548.6 1,500,000 1,030 2,060 680,385.0 314.0 628.0 2,000,000 1,134 2,268 907,180.0 345.6 691.2 3,000,000 1,539 3,078 2,267,950.0 469.0 938.1 a English EONs (d in ft, NEWQD in lbs) d = 9*NEWQD 4/3 EQN V3.E3.T5-3 NEWQD = d ³ /45.511 EQN V3.E3.T5-5 b English EONs (d in ft, NEWQD in lbs) d = 18*NEWQD 1/3 EQN V3.E3.T5-5 NEWQD = d ³ /5,832 EQN V3.E3.T5-5 EQN V3.E3.T5-6 EQN V3.E		31,751.3	113.0	226.1						
150,000		100,000	418	835						
68,038.5		45,359.0	127.3	254.6						
200,000 526 1,053 90,718.0 160.4 320.8 300,000 602 1,205 136,077.0 183.6 367.2 500,000 ^d 714 1,429 226,795.0 ^d 217.7 435.4 700,000 799 1,598 317,513.0 243.6 487.1 1,000,000 900 1,800 453,590.0 274.3 548.6 1,500,000 1,030 2,060 680,385.0 314.0 628.0 2,000,000 1,134 2,268 907,180.0 345.6 691.2 3,000,000 1,298 2,596 1,360,770.0 395.6 791.2 5,000,000 1,539 3,078 2,267,950.0 469.0 938.1		150,000	478	956						
$\begin{array}{c ccccccccccccccccccccccccccccccccccc$		68,038.5	145.7	291.5						
$\begin{array}{c ccccccccccccccccccccccccccccccccccc$		200,000	526	1,053						
$\begin{array}{c ccccccccccccccccccccccccccccccccccc$		90,718.0	160.4	320.8						
$\begin{array}{c ccccccccccccccccccccccccccccccccccc$		300,000	602	1,205						
$\begin{array}{c ccccccccccccccccccccccccccccccccccc$		136,077.0	183.6	367.2						
$\begin{array}{c ccccccccccccccccccccccccccccccccccc$		500,000 ^d	714	1,429						
$\begin{array}{c ccccccccccccccccccccccccccccccccccc$		•	217.7							
$\begin{array}{c ccccccccccccccccccccccccccccccccccc$										
$\begin{array}{c ccccccccccccccccccccccccccccccccccc$,								
$\begin{array}{c ccccccccccccccccccccccccccccccccccc$			900	1,800						
$ \begin{array}{c ccccccccccccccccccccccccccccccccccc$			274.3							
$\begin{array}{c ccccccccccccccccccccccccccccccccccc$		1,500,000	1,030	2,060						
$\begin{array}{c ccccccccccccccccccccccccccccccccccc$										
$\begin{array}{cccccccccccccccccccccccccccccccccccc$		2,000,000	1,134	2,268						
$1,360,770.0$ 395.6 791.2 $5,000,000$ $1,539$ $3,078$ $2,267,950.0$ 469.0 938.1 aEnglish EQNs (d in ft, NEWQD in lbs) d = $9*NEWQD^{1/3}$ EQN V3.E3.T5-1 EQN V3.E3.T5-2NEWQD = $d^3/729$ EQN V3.E3.T5-2Metric EQNs (d in m, NEWQD in kg) d = $3.57*NEWQD^{1/3}$ EQN V3.E3.T5-3 EQN V3.E3.T5-4bEnglish EQNs (d in ft, NEWQD in lbs) d = $18*NEWQD^{1/3}$ EQN V3.E3.T5-5 EQN V3.E3.T5-5 EQN V3.E3.T5-6			,	•						
$\begin{array}{cccccccccccccccccccccccccccccccccccc$		3,000,000	1,298	2,596						
2,267,950.0 469.0 938.1 a English EQNs (d in ft, NEWQD in lbs) d = 9*NEWQD $^{1/3}$ EQN V3.E3.T5-1 NEWQD = $d^3/729$ EQN V3.E3.T5-2 Metric EQNs (d in m, NEWQD in kg) d = 3.57*NEWQD $^{1/3}$ EQN V3.E3.T5-3 NEWQD = $d^3/45.511$ EQN V3.E3.T5-4 b English EQNs (d in ft, NEWQD in lbs) d = 18*NEWQD $^{1/3}$ EQN V3.E3.T5-5 NEWQD = $d^3/5,832$ EQN V3.E3.T5-6		1,360,770.0	395.6	791.2						
2,267,950.0 469.0 938.1 a English EQNs (d in ft, NEWQD in lbs) d = 9*NEWQD $^{1/3}$ EQN V3.E3.T5-1 NEWQD = $d^3/729$ EQN V3.E3.T5-2 Metric EQNs (d in m, NEWQD in kg) d = 3.57*NEWQD $^{1/3}$ EQN V3.E3.T5-3 NEWQD = $d^3/45.511$ EQN V3.E3.T5-4 b English EQNs (d in ft, NEWQD in lbs) d = 18*NEWQD $^{1/3}$ EQN V3.E3.T5-5 NEWQD = $d^3/5,832$ EQN V3.E3.T5-6		5,000,000	1,539	3,078						
$\begin{array}{ll} d = 9*\text{NEWQD}^{1/3} & \text{EQN V3.E3.T5-1} \\ \text{NEWQD} = d^3/729 & \text{EQN V3.E3.T5-2} \\ \underline{\textit{Metric EQNs (d in m, NEWQD in kg)}} \\ d = 3.57*\text{NEWQD}^{1/3} & \underline{\textit{EQN V3.E3.T5-3}} \\ \underline{\textit{NEWQD}} = d^3/45.511 & \underline{\textit{EQN V3.E3.T5-4}} \\ b & \underline{\text{English EQNs (d in ft, NEWQD in lbs)}} \\ d = 18*\text{NEWQD}^{1/3} & \underline{\text{EQN V3.E3.T5-5}} \\ \text{NEWQD} = d^3/5,832 & \underline{\text{EQN V3.E3.T5-6}} \end{array}$		2,267,950.0	469.0	938.1						
$\begin{array}{ll} d = 9*\text{NEWQD}^{1/3} & \text{EQN V3.E3.T5-1} \\ \text{NEWQD} = d^3/729 & \text{EQN V3.E3.T5-2} \\ \underline{\textit{Metric EQNs (d in m, NEWQD in kg)}} \\ d = 3.57*\text{NEWQD}^{1/3} & \underline{\textit{EQN V3.E3.T5-3}} \\ \underline{\textit{NEWQD}} = d^3/45.511 & \underline{\textit{EQN V3.E3.T5-4}} \\ b & \underline{\text{English EQNs (d in ft, NEWQD in lbs)}} \\ d = 18*\text{NEWQD}^{1/3} & \underline{\text{EQN V3.E3.T5-5}} \\ \text{NEWQD} = d^3/5,832 & \underline{\text{EQN V3.E3.T5-6}} \end{array}$										
NEWQD = $d^3/729$ EQN V3.E3.T5-2 Metric EQNs (d in m, NEWQD in kg) EQN V3.E3.T5-3 $d = 3.57*NEWQD^{1/3}$ EQN V3.E3.T5-4 b English EQNs (d in ft, NEWQD in lbs) $d = 18*NEWQD^{1/3}$ EQN V3.E3.T5-5 NEWQD = $d^3/5,832$ EQN V3.E3.T5-6	a		QD in lbs)							
				EQN V3.E3.T5-1						
$d = 3.57*NEWQD^{1/3} EQN V3.E3.T5-3$ $NEWQD = d^3/45.511 EQN V3.E3.T5-4$ b English EQNs (d in ft, NEWQD in lbs) $d = 18*NEWQD^{1/3} EQN V3.E3.T5-5$ $NEWQD = d^3/5,832 EQN V3.E3.T5-6$				EQN V3.E3.T5-2						
NEWQD = $d^3/45.511$ EQN V3.E3.T5-4 b English EQNs (d in ft, NEWQD in lbs) d = $18*NEWQD^{1/3}$ EQN V3.E3.T5-5 NEWQD = $d^3/5,832$ EQN V3.E3.T5-6		Metric EQNs (d in m, NEWQD in kg)								
$ \begin{array}{c ccccccccccccccccccccccccccccccccccc$		$oldsymbol{arepsilon}$		~						
$ d = 18*NEWQD^{1/3} $ EQN V3.E3.T5-5 NEWQD = $d^3/5,832$ EQN V3.E3.T5-6				EQN V3.E3.T5-4						
$NEWQD = d^{3}/5,832$ EQN V3.E3.T5-6	b		QD in lbs)							
				~						
Metric EONS (a in m. NEWOD in Kg)			D in ka	EQN V3.E3.T5-6						
1/2		EON 1/2 E2 T5 7								
$d = 7.14*NEWQD^{1/3}$										

Table V3.E3.T5. HD 1.1 ILD, Continued

- c For less than 50 lbs [22.7 kg], less distance may be used when structures, blast mats, and the like can completely contain fragments and debris. This table is not applicable when blast, fragments, and debris are completely confined, as in certain test firing barricades.
- d Quantities above 500,000 lbs [226,795 kg] NEWQD are authorized only for HD 1.1 energetic liquids.



Table V3.E3.T6. HD 1.1 IMD Hazard Factors

		From PES									
To ES		ECM ^a			AGM or Aboveground Operating Building ^b		Modules and/or Cells		HPM ^{c, d}		
		S	R	FB	FU	В	U	В	U	S	F^{e}
		(ft/lb ^{1/3})	$(ft/lb^{1/3})$	$(\mathrm{ft/lb}^{1/3})$	$(ft/lb^{1/3})$	(ft/lb ^{1/3})	$(ft/lb^{1/3})$	(ft/lb ^{1/3})	(ft/lb ^{1/3})	(ft/lb ^{1/3})	$(ft/lb^{1/3})$
		[m/kg ^{1/3}]	[m/kg ^{1/3}]	[m/kg ^{1/3}]	[m/kg ^{1/3}]	[m/kg ^{1/3}]	[m/kg ^{1/3}]	[m/kg ^{1/3}]	$[m/kg^{1/3}]$	[m/kg ^{1/3}]	[m/kg ^{1/3}]
	S	1.25	1.25	2.75	2.75	4.5	4.5	4.5	4.5	1.25	2.75
		0.50	0.50	1.09	1.09	1.79	1.79	1.79	1.79	0.50	1.09
	R	1.25	1.25	2	2	4.5	4.5	4.5	4.5	1.25	2
ECM	K	0.50	0.50	0.79	0.79	1.79	1.79	1.79	1.79	0.50	0.79
(7-Bar)	FU	2.75	2	6	6	6	6	6	6	2.75	6
	10	1.09	0.79	2.38	2.38	2.38	2.38	2.38	2.38	1.09	2.38
	FB^f	2.75	2	4.5	6	4.5	6	4.5	6	2.75	6
	1.5	1.09	0.79	1.79	2.38	1.79	2.38	1.79	2.38	1.09	2.38
	S	1.25	1.25	2.75	2.75	6	6	6	6	1.25	2.75
		0.50	0.50	1.09	1.09	2.38	2.38	2.38	2.38	0.50	1.09
ECM	R	1.25	1.25	2	2	6	6	6	6	1.25	2
(3-Bar)		0.50	0.50	0.79	0.79	2.38	2.38	2.38	2.38	0.50	0.79
(3 Dai)	FU 1.2	4.5	4.5	6	9	6	9	6	9	4.5	9
		1.79	1.79	2.38	3.57	2.38	3.57	2.38	3.57	1.79	3.57
	FB^f	4.5	4.5	6	6	6	6	6	6	4.5	6
	1.5	1.79	1.79	2.38	2.38	2.38	2.38	2.38	2.38	1.79	2.38
		1.25 ^g	1.25 ^g	4.5 ^g	4.5 ^g	6	6	6	6	1.25	4.5
	S	0.50^{g}	0.50^{g}	1.79^{g}	1.79 ^g	2.38	2.38	2.38	2.38	0.50	1.79
		2 ^h	2 ^h	6 ^h	6 ^h						
		0.79^{h}	0.79^{h}	2.38^{h}	2.38^{h}						
ECM	R	1.25	1.25	2	2	6	6	6	6	1.25	2
(Undefined)		0.50	0.50	0.79	0.79	2.38	2.38	2.38	2.38	0.50	0.79
	FU	6	6	6	11	6	11	6	11	6	11
		2.38	2.38	2.38	4.36	2.38	4.36	2.38	4.36	2.38	4.36
	FB ^f	6	6	6	6	6	6	6	6	6	6
		2.38	2.38	2.38	2.38	2.38	2.38	2.38	2.38	2.38	2.38
	U	6	6	6	11	6	11	6	11	6	11
AGM		2.38	2.38	2.38	4.36	2.38	4.36	2.38	4.36	2.38	4.36
	В	6	6	6	6	6	6	6	6	6	6
		2.38	2.38	2.38	2.38	2.38	2.38	2.38	2.38	2.38	2.38
	U	6	6	6	11	6	11	1.1 ⁱ	11	6	11
Modules		2.38	2.38	2.38	4.36	2.38	4.36	0.44	4.36	2.38	4.36
and/or Cells	В	1.25	1.25	6	6	6	6	1.1 ⁱ	1.1 ⁱ	1.25	6
		0.50	0.50	2.38	2.38	2.38	2.38	0.44^{i}	0.44^{i}	0.50	2.38
HPM	S,F ^d	1.25	1.25	2.75	2.75	4.5	4.5	4.5	4.5	1.25	2.75
111 111	~,•	0.50	0.50	1.09	1.09	1.79	1.79	1.79	1.79	0.50	1.09

Table V3.E3.T6. HD 1.1 IMD Hazard Factors, Continued

S =	S = Side; R = Rear; F = Front; B = Barricaded; U = Unbarricaded; FU = Front Unbarricaded; FB = Front Barricaded;								
EC	ECM = Earth-Covered Magazine (7-Bar, 3-Bar, or Undefined, which refers to the structural strength of the headwall								
and	and door(s)); AGM = Aboveground Magazine; HPM = High Performance Magazine								
a	Descriptions of ECM are in section V2.E5.5.								
b	AGM are all types of above grade (non-earth-covered) magazines or storage pads. See paragraphs								
	V3.E3.1.1.1.1.8. and V3.E3.1.1.2.1.9. for separation of service magazines from operating buildings.								
c	A description of an HPM can be found at section V2.E5.7. Additional information is provided in paragraph								
	V3.E3.1.3. The MCE in an HPM is limited to a maximum of 60,000 lbs [27,216 kg].								
d	The storage areas in the HPM are barricaded on all sides and protected by a reinforced concrete cover. All								
	directions are, therefore, considered to be Side (S) orientations when it is the ES. For siting purposes, an HPM								
	has no Rear (R) sector. See Figure V3.E3.F2. in the appendix to this enclosure for an illustration of the front and								
	side sectors of an HPM.								
e	The unbarricaded front (entrance to loading area) is a factor when the HPM is the PES because the MCE								
	includes AE in the loading area. The hazard factors have been determined accordingly.								
f	Those barricades serve to mitigate both fragments and overpressure hazards. (See section V2.E5.4. for their								
	requirements.)								
g	Use this K-factor for NEWQD in PES up to 250,000 lbs [113,398 kg].								
h	Use this K-factor for NEWOD in PES greater than 250,000 lbs [113,398 kg].								

Modules and/or cells are defined in section V2.E5.6.

<u>Table V3.E3.T7</u>. <u>QD for HD 1.1 AE for K = 1.1, 1.25, 2, 2.75, 4.5, and 5</u>

	Hazard Factor, K						
NEWQD	1.1	1.25	2	2.75	4.5	5	
	0.44	0.50	0.79	1.09	1.79	1.98	
(lbs)	$(\mathrm{ft/lb}^{1/3})$	$(ft/lb^{1/3})$	$(ft/lb^{1/3})$	$(\mathrm{ft/lb}^{1/3})$	$(ft/lb^{1/3})$	$(ft/lb^{1/3})$	
[kg]	$[m/kg^{1/3}]$	$[m/kg^{1/3}]$	$[m/kg^{1/3}]$	$[m/kg^{1/3}]$	$[m/kg^{1/3}]$	$[m/kg^{1/3}]$	
100	7.0	7.0	9.3	13	21	23	
45.4	2.1	2.1	2.8	3.9	6.4	7.1	
150	7.0	7.0	11	15	24	27	
68.0	2.1	2.1	3.2	4.4	7.3	8.1	
200	7.0	7.3	12	16	26	29	
90.7	2.1	2.2	3.5	4.9	8.0	8.9	
300	7.4	8.4	13	18	30	33	
136.1	2.3	2.6	4.1	5.6	9.2	10.2	
500	8.7	9.9	16	22	36	40	
226.8	2.7	3.0	4.8	6.6	10.9	12.1	
700	9.8	11	18	24	40	44	
317.5	3.0	3.4	5.4	7.4	12.2	13.5	
1,000	11	13	20	27	45	50	
453.6	3.4	3.8	6.1	8.4	13.8	15.2	
1,500	13	14	23	31	52	57	
680.4	3.9	4.4	6.9	9.6	15.7	17.4	
2,000	14	16	25	35	57	63	
907.2	4.3	4.8	7.6	10.6	17.3	19.2	
3,000	16	18	29	40	65	72	
1,360.8	4.9	5,5	8.8	12.1	19.8	21.9	
5,000	19	21	34	47	77	85	
2,268.0	5.8	6.6	10.4	14.3	23.5	26.0	
7,000	21	24	38	53	86	96	
3,175.1	6.5	7.3	11.6	16.0	26.3	29.1	
10,000	24	27	43	59	97	108	
4,535.9	7.3	8.3	13.1	18.0	29.6	32.8	
15,000	27	31	49	68	111	123	
6,803.9	8.3	9.5	15.0	20.7	33.9	37.5	
20,000	30	34	54	75	122	136	
9,071.8	9.2	10.4	16.5	22.7	37.3	41.3	
30,000	34	39	62	85	140	155	
13,607.7	10.5	11.9	18.9	26.0	42.7	47.3	
50,000	41	46	74	101	166	184	
22,679.5	12.5	14.2	22.4	30.9	50.7	56.0	
70,000	45	52	82	113	185	206	
31,751.3	13.9	15.8	25.0	34.5	56.7	62.7	

<u>Table V3.E3.T7.</u> QD for HD 1.1 AE for K = 1.1, 1.25, 2, 2.75, 4.5, and 5, Continued

	Hazard Factor, K						
NEWQD	1.1	1.25	2	2.75	4.5	5	
	0.44	0.50	0.79	1.09	1.79	1.98	
(lbs)	$(ft/lb^{1/3})$	$(\mathrm{ft/lb}^{1/3})$	$(\mathrm{ft/lb}^{1/3})$	$(\mathrm{ft/lb}^{1/3})$	$(\mathrm{ft/lb}^{1/3})$	$(\mathrm{ft/lb}^{1/3})$	
[kg]	[m/kg ^{1/3}]	$[m/kg^{1/3}]$	$[m/kg^{1/3}]$	$[m/kg^{1/3}]$	$[m/kg^{1/3}]$	$[m/kg^{1/3}]$	
100,000	51	58	93	128	209	232	
45,359.0	15.7	17.8	28.2	38.9	63.8	70.6	
150,000	58	66	106	146	239	266	
68,038.5	18.0	20.4	32.3	44.5	73.1	80.8	
200,000	64	73	117	161	263	292	
90,718.0	19.8	22.5	35.5	49.0	80.4	89.0	
300,000	74	84	134	184	301	335	
136,077.0	22.6	25.7	40.6	56.1	92.1	101.8	
500,000	87	99	159	218	357	397	
226,795.0	26.8	30.5	48.2	66.5	109.2	120.7	
700,000	98	111	178	244	400	444	
317,513.0	30.0	34.1	53.9	74.4	122.1	135.1	
1,000,000	110	125	200	275	450	500	
453,590.0	33.8	38.4	60.7	83.7	137.5	152.1	

Table V3.E3.T8. QD for HD 1.1 AE for K = 6, 8, 9, 11, 18, and 40

	Hazard Factor, K						
NEWQD	6	8	9	11	18	40	
	2.38	3.17	3.57	4.36	7.14	15.87	
(lbs)	$(ft/lb^{1/3})$	$(ft/lb^{1/3})$	$(ft/lb^{1/3})$	(ft/lb ^{1/3})	$(ft/lb^{1/3})$	$(ft/lb^{1/3})$	
[kg]	$[m/kg^{1/3}]$	$[m/kg^{1/3}]$	$[m/kg^{1/3}]$	$[m/kg^{1/3}]$	$[m/kg^{1/3}]$	$[m/kg^{1/3}]$	
100	28	37	42	51	84	186	
45.4	8.5	11.3	12.7	15.5	25.5	56.6	
150	32	43	48	58	96	213	
68.0	9.7	12.9	14.6	17.8	29.1	64.8	
200	35	47	53	64	105	234	
90.7	10.7	14.2	16.0	19.6	32.1	71.3	
300	40	54	60	74	120	268	
136.1	12.2	16.3	18.4	22.4	36.7	81.6	
500	48	63	71	87	143	317	
226.8	14.5	19.3	21.8	26.6	43.5	96.8	
700	53	71	80	98	160	355	
317.5	16.2	21.6	24.4	29.7	48.7	108.3	
1,000	60	80	90	110	180	400	
453.6	18.3	24.4	27.4	33.5	54.9	121.9	
1,500	69	92	103	126	206	458	
680.4	20.9	27.9	31.4	38.3	62.8	139.6	
2,000	76	101	113	139	227	504	
907.2	23.0	30.7	34.6	42.2	69.1	153.6	
3,000	87	115	130	159	260	577	
1,360.8	26.4	35.1	39.6	48.3	79.1	175.9	
5,000	103	137	154	188	308	684	
2,268.0	31.3	41.6	46.9	57.3	93.8	208.5	
7,000	115	153	172	210	344	765	
3,175.1	35.0	46.6	52.5	64.1	104.9	233.3	
10,000	129	172	194	237	388	862	
4,535.9	39.4	52.5	59.1	72.2	118.2	262.7	
15,000	148	197	222	271	444	986	
6,803.9	45.1	60.1	67.6	82.6	135.3	300.7	
20,000	163	217	244	299	489	1,086	
9,071.8	49.6	66.1	74.5	90.9	148.9	331.0	
30,000	186	249	280	342	559	1,243	
13,607.7	56.8	75.7	85.2	104.1	170.5	378.9	
50,000	221	295	332	405	663	1,474	
22,679.5	67.4	89.7	101.1	123.4	202.1	449.2	
70,000	247	330	371	453	742	1,649	
31,751.3	75.4	100.4	113.0	138.1	226.1	502.5	

	Hazard Factor, K							
NEWQD	6	8	9	11	18	40		
	2.38	3.17	3.57	4.36	7.14	15.87		
(lbs)	$(ft/lb^{1/3})$	$(\mathrm{ft/lb}^{1/3})$	$(ft/lb^{1/3})$	$(\mathrm{ft/lb}^{1/3})$	$(ft/lb^{1/3})$	$(ft/lb^{1/3})$		
[kg]	$[m/kg^{1/3}]$	$[m/kg^{1/3}]$	$[m/kg^{1/3}]$	$[m/kg^{1/3}]$	$[m/kg^{1/3}]$	$[m/kg^{1/3}]$		
100,000	278	371	418	511	835	1,857		
45,359.0	84.9	113.1	127.3	155.5	254.6	566.0		
150,000	319	425	478	584	956	2,125		
68,038.5	97.2	129.4	145.7	178.0	291.5	647.9		
200,000	351	468	526	643	1,053	2,339		
90,718.0	106.9	142.4	160.4	195.9	320.8	713.1		
300,000	402	536	602	736	1,205	2,678		
136,077.0	122.4	163.1	183.6	224.3	367.2	816.3		
500,000	476	635	714	873	1,429	3,175		
226,795.0	145.1	193.3	217.7	265.9	435.4	967.8		
700,000	533	710	799	977	1,598	3,552		
317,513.0	162.4	216.3	243.6	297.4	487.1	1,082.7		
1,000,000	600	800	900	1,100	1,800	4,000		
453,590.0	182.9	243.6	274.3	335.0	548.6	1,219.4		

<u>Table V3.E3.T8</u>. QD for HD 1.1 AE for K = 6, 8, 9, 11, 18, and 40, Continued

- V3.E3.1.5.3. Other Factors Limiting ECM Storage. Other factors limiting ECM storage include:
- V3.E3.1.5.3.1. Quantities above 500,000 lbs [226,795 kg] NEWQD in one ECM are not authorized, except for energetic liquids.
- V3.E3.1.5.3.2. The 7-ft separation distance given in Table V3.E3.T7. for 100 lbs [45.4 kg] NEWQD constitutes the minimum side-to-side magazine separation distance.
- V3.E3.1.5.4. Application of Barricaded ILD and Barricaded IMD From an ECM. Figure V3.E3.F8. in the appendix to this enclosure illustrates the IMD relationships that can exist between an ECM and aboveground magazine (AGM) and the ILD relationships that can exist between an ECM and facilities permitted to be at ILD or barricaded ILD from an ECM, when each contain HD 1.1 AE. Permissible exposures at ILD are listed in subparagraphs V3.E3.1.1.1. (barricaded ILD) and V3.E3.1.1.2. (unbarricaded ILD). Siting criteria for AGM are provided in Table V3.E3.T6. The following criteria shall apply to the use of barricaded IMD for AGM and for use of barricaded ILD:
- V3.E3.1.5.4.1. Front Sector of an ECM. Use of barricaded ILD or barricaded IMD, as applicable, between an ECM and a facility located within the ECM's front sector requires that a properly constructed, intervening barricade be located between the ES and the PES. This barricade must meet the construction and location criteria of section V2.E5.4. If it does not meet these criteria, then unbarricaded IMD or unbarricaded ILD, as applicable, shall be used for siting purposes.

- V3.E3.1.5.4.2. <u>Side and Rear Sectors of an ECM</u>. If an ECM's earth cover meets all construction criteria of section V2.E5.4., it will qualify as a barricade, and use of barricaded ILD or barricaded IMD, as applicable, from the sides or rear of the ECM is permissible. Failure of the ECM's earth cover to meet these criteria shall require use of unbarricaded IMD or unbarricaded ILD, as applicable, for siting purposes.
- V3.E3.1.5.5. <u>Application of Barricaded ILD and Barricaded IMD From an HPM.</u> Permissible exposures at ILD are listed in subparagraphs V3.E3.1.1.1. (barricaded ILD) and V3.E3.1.1.2. (unbarricaded ILD). Siting criteria for HPM containing HD 1.1 are provided in Table V3.E3.T6. The following applies to an HPM:
- V3.E3.1.5.5.1. <u>Front Sector of an HPM</u>. Use of barricaded ILD or barricaded IMD, as applicable, between an HPM and a facility located within the HPM's front sector requires that a properly constructed, intervening barricade be located between the ES and the PES. This barricade must meet the construction and location criteria of section V2.E5.4. If it does not meet these criteria, then unbarricaded IMD or ILD, as applicable, shall be used for siting purposes.
- V3.E3.1.5.5.2. <u>Side Sector of an HPM</u>. If the earth berm surrounding an HPM meets all construction criteria shown on the DDESB-approved construction drawing, it will qualify as a barricade and use of barricaded ILD or barricaded IMD, as applicable, from the HPM's sides is permissible. Failure to meet these criteria shall require use of unbarricaded IMD or unbarricaded ILD, as applicable, for siting purposes.
- V3.E3.1.5.6. <u>HD 1.2</u>, <u>HD 1.3</u> and <u>HD 1.4</u> AE Storage in Existing ECMs. These IMD standards apply only to storage of HD 1.1 AE. Existing ECM, regardless of orientation, that meet the construction and barricading requirements of Volume 2, Enclosure 5, and are sited one from another for a minimum of 100 lbs [45.4 kg] NEWQD of HD 1.1 may be used to their physical storage capacity for HD 1.2, HD 1.3, and HD 1.4 AE, provided distances to other exposures comply with applicable QD requirements.

V3.E3.2. HD 1.2

- V3.E3.2.1. HD 1.2 are items configured for storage and transportation that do not mass detonate when a single item or package in a stack is initiated. Explosions involving the items result in their burning and exploding progressively with no more than a few at a time reacting. These reactions will project fragments, firebrands, and unexploded items from the explosion site. Blast effects are limited to the immediate vicinity and are not the primary hazard.
- V3.E3.2.2. Small quantities of HD 1.2.1 (\leq 450 lbs NEWQD [204 kg]), in certain packaging configurations, will react in a manner more typical of an HD 1.1 event. When located in structures that stop primary fragments, but which generate a secondary debris hazard (e.g., certain ECMs and hardened structures), the structural damage and debris hazards produced from these events are more characteristic of an HD 1.1 explosion, rather than the progressive nature of an HD 1.2.1 event. When the NEWQD and the MCE of the packaged HD 1.2.1 items fall within

the ranges specified in the equation NEWQD \leq MCE \leq 450 lbs [204 kg], the HD 1.2.1 shall be treated as HD 1.1 and the criteria of subparagraph V3.E3.1.2.1.1.1., as applicable, shall be used. If they fall outside the ranges of the equation, then the criteria of Table V3.E3.T9. shall be applied.

V3.E3.2.3. The NEW of an HD 1.2 item (used for transportation) is the sum of the weight of the HD 1.1 and 1.3 material contained within the item. The NEWQD for an item is equal to NEW (NEWQD = NEW) unless testing has been conducted. Based on testing, the NEWQD may include a reduced contribution (less than or equal to 100 percent) from the HD 1.3 material as a result of the functioning of the HD 1.1 material. The NEWQD should be determined by the Single Package Test (United Nations (UN) Test 6 (a) or its equivalent), not the Bonfire Test (UN Test 6 (c)). The NEWQD for a specific item may be obtained from the Joint Hazard Classification System (JHCS). The effects produced by the functioning of HD 1.2 items vary with the size and weight of the item. HD 1.2 AE is separated into two subdivisions in order to account for the differences in magnitude of these effects for purposes of setting QD criteria. The more hazardous items are referred to as HD 1.2.1 items. The less hazardous items are referred to as HD 1.2.2. These two HD 1.2 subdivisions follow with their definitions. It is important not to exaggerate the significance of the value of 1.60 lbs [0.73 kg] used to differentiate between HD 1.2.1 and HD 1.2.2. It is based on a break point in the database supporting the QD relationships and tables and the NEWQD of the rounds tested. If comprehensive data are available for a particular item, then the item may be placed in that category of HD 1.2 supported by the data and allocated the relevant QDs.

V3.E3.2.3.1. HD 1.2.1: NEWQD > 1.60 lbs [0.73 kg]

V3.E3.2.3.2. HD 1.2.2: NEWQD < 1.60 lbs [0.73 kg]

V3.E3.2.4. The MCE for HD 1.2.1 is the NEWQD of an item times the number of items in three unpalletized, outer shipping packages, unless a different MCE is demonstrated by testing or analogy. The authorized MCE for a specific HD 1.2.1 item is listed in the JHCS.

V3.E3.2.5. The QD specified for HD 1.2 AE achieves the desired degree of protection against immediate hazards from an incident. Events involving HD 1.2 items lob large amounts of unexploded rounds, components, and subassemblies, which will remain hazardous after impact. Such items are likely to be more hazardous than in their original state because of possible damage to fuze safety devices or other features by heat and impact. Many types of AE containing sub-munitions, such as cluster bombs, can be expected to be projected out to distances as great as the relevant IBDs. Furthermore, it is impractical to specify QDs, which allow for the maximum possible flight ranges of propulsive items.

Table V3.E3.T9. Summary of HD 1.2.1, 1.2.2, and 1.2.3 QDa, b, c

To ES		From PES				
		EC	CM		AGS	
		S or R	F	(H)	(H/R)	(L)
ECM	S	0^{d}	0^{d}	$0_{\rm q}$	$0_{ m d}$	0^{d}
ECM (7 Bar/	R	0^{d}	0^{d}	$0_{\rm q}$	0^{d}	0^{d}
3 Bar) (IMD)	FU	0^{d}	0^{d}	$0_{\rm q}$	$0_{ m d}$	0^{d}
3 Bai) (INID)	FB	0^{d}	0^{d}	0^{d}	0^{d}	0^{d}
	S	0^{d}	0^{d}	0^{d}	0^{d}	0^{d}
ECM	R	0^{d}	0^{d}	0^{d}	0^{d}	0^{d}
(Undefined)	TT 1	0^{d}	200/300/100 ft	200/300/100 ft	200/300/100 ft	200/300/100 ft
(IMD)	FU	0-	61.0/91.4/30.5 m	61.0/91.4/30.5 m	61.0/91.4/30.5m	61.0/91.4/30.5 m
	FB	$0_{\rm q}$	0^{d}	$0_{\rm q}$	0^{d}	0^{d}
AGS (H/R)	U or	0^{d}	$0^{ m d}$	0^{d}	0_q	0^{d}
(IMD)	В					
AGS	U		200/300/100 ft	200/300/100 ft	200/300/100 ft	200/300/100 ft
(H or L) (IMD)	or B	$0_{ m d}$	61.0/91.4/30.5 m	61.0/91.4/30.5m	61.0/91.4/30.5m	61.0/91.4/30.5m
ILDe		0^{d}	Footnote f	Footnote f	Footnote f	Footnote f
PTRD ^e		200/300/100 ft 61.0/91.4/30.5 m	Footnote g	Footnote g	Footnote g	Footnote g
IBDe		200/300/100 ft 61.0/91.4/30.5 m	Footnote h	Footnote h	Footnote h	Footnote h
IBDe		200/300/100 ft	Footnote h	Footnote h	Footnote h	Footnote h

AGS (L) = aboveground structure or site, light

- a For PES-ES combinations where three distances are given: the first refers to a PES containing HD 1.2.1 AE with an MCE < 100 lbs [45.4 kg]; the second to a PES containing HD 1.2.1 AE with an MCE \ge 100 lbs [45.4 kg]; and the third refers to a PES containing HD 1.2.2 AE. Where three IMD are given, the IMD from a PES containing only HD 1.2.3 AE to an ES containing other than HD 1.2.3 is K11 [K_m4.36] based on the NEWQD of a single round of the largest (greatest NEWQD) HD 1.2.3 AE in the PES.
- b For an ES containing only HD 1.2.3 items, the IMD from any PES to such an ES is 0 (Footnote d).
- c When the NEWQD and the MCE of the packaged HD 1.2.1 items fall within the ranges specified in the equation NEWQD ≤ MCE ≤ 450 lbs [204 kg], the HD 1.2.1 shall be treated as HD 1.1 and the criteria of subparagraph V3.E3.1.2.1.1.1., as applicable, shall be used (see paragraph V3.E3.2.2.).
- d Practical considerations such as firefighting and security will dictate specific separation distances as specified by the DoD Component.
- e See paragraph V3.E3.2.13. for HD 1.2.3.
- f ILD = 36 percent of IBD with a minimum distance equal to the IMD given in this table for the applicable PES-ES combination.
- g | PTRD = 60 percent of IBD with a minimum distance equal to the IMD given in this table for AGS (L).
- h For HD 1.2.1 items in any structure, truck, trailer, or railcar, use the larger of the two applicable values given in Tables V3.E3.T10. and V3.E3.T11.; for HD 1.2.1 items in the open, use Table V3.E3.T10.; for HD 1.2.2 items, use Table V3.E3.T12.

- V3.E3.2.6. Table V3.E3.T9. provides a summary matrix of all the appropriate IBD, PTRD, and ILD separations for HD 1.2.1 and HD 1.2.2 AE, for the various combinations of ESs and PESs. When HD 1.2.1 items are stored in structures that may contribute to the debris hazard, the IBD is determined by using the larger of the following two distances: either that given in Table V3.E3.T10. for the appropriate explosive weight (number of items x NEWQD) or that given in Table V3.E3.T11. for the appropriate MCE. The HDD specified in Table V3.E3.T11. equates to IBD.
- V3.E3.2.7. IMD are dependent upon the types of structures acting as both the PES and the ES.
- V3.E3.2.8. PTRD given in Tables V3.E3.T9. through V3.E3.T12. give consideration to the transient nature of the exposure in the same manner as for HD 1.1. PTRD is computed as 60 percent of the IBD for items in this HD, with minimum distances specified in Table V3.E3.T9.
- V3.E3.2.9. ILD given in Tables V3.E3.T9. through V3.E3.T12. take into account the progressive nature of explosions involving these items (normally resulting from fire spread), up to the magnitude of the MCE, and the ability to evacuate personnel from endangered areas before the progression involves large numbers of items. Exposed structures may be extensively damaged by projections and delayed propagation of explosions may occur due to the ignition of combustibles by projections. ILD is computed as 36 percent of the IBD for items of this HD, with a minimum distance equal to the IMD given in Table V3.E3.T9. for the applicable PES-ES combination.
- V3.E3.2.10. When storing mixed subdivisions of HD 1.2 AE (HD 1.2.1 and HD 1.2.2), consider each subdivision separately and apply the greater of the two distances. The general mixing rules for HD 1.2 AE are given in Table V3.E3.T13.
- V3.E3.2.11. For reasons of operational necessity, and IAW DoD Component-defined procedures, limited quantities of HD 1.2.2 items may be stored in facilities such as hangars, arms rooms, security alert force rooms, and manufacturing or operating buildings without the need for siting as a PES; fragmentation shielding shall be provided. Operations involving limited quantities of HD 1.2.2 items are also permitted without the need for siting as a PES, IAW DoD Component-defined procedures and for reasons of operational necessity. The DoD Component procedures should address items such as NEWQD limits, documentation requirements, approval process, and lightning protection system (LPS) requirements.

 $\underline{\text{Table V3.E3.T10.}} \ \ \underline{\text{HD 1.2.1 QD (IBD, PTR}} \ \underline{\text{J, ILD)}} \ \text{for AE with NEWQD} > 1.60 \ \text{lbs} \ [0.73 \ \text{kg}]^{a,}$

Explosive Weight ^c	IBD ^{d, e, f}	$PTRD^{g}$	ILD^h
(lbs)	(ft)	(ft)	(ft)
[kg]	[m]	[m]	[m]
2	200	200	200
0.9	61.0	61.0	61.0
3	200	200	200
1.4	61.0	61.0	61.0
4	200	200	200
1.8	61.0	61.0	61.0
5	200	200	200
2.3	61.0	61.0	61.0
7	200	200	200
3.2	61.0	61.0	61.0
10	200	200	200
4.5	61.0	61.0	61.0
15	200	200	200
6.8	61.0	61.0	61.0
20	200	200	200
9.1	61.0	61.0	61.0
30	200	200	200
13.6	61.0	61.0	61.0
50	200	200	200
22.7	61.0	61.0	61.0
70	200	200	200
31.8	61.0	61.0	61.0
100	268	200	200
45.4	81.7	61.0	61.0
150	348	209	200
68.0	106.0	63.6	61.0
200	403	242	200
90.7	123.0	73.8	61.0
300	481	288	200
136.1	146.5	87.9	61.0
500	576	346	207
226.8	175.5	105.3	63.2
700	638	383	230
317.5	194.3	116.6	70.0
1,000	702	421	253
453.6	213.9	128.3	77.0
1,500	774	464	278
680.4	235.8	141.5	84.9

<u>Table V3.E3.T10</u>. <u>HD 1.2.1 QD (IBD, PTR</u> D , ILD) for AE with <u>NEWQD > 1.60 lbs [0.73 kg]</u>, $^{a, b}$ Continued

Explosive Weight ^c	$\mathrm{IBD}^{\mathrm{d,e,f}}$	$PTRD^{g}$	$\operatorname{ILD}^{\operatorname{h}}$
2,000	824	494	296
907.2	251.0	150.6	90.4
3,000	893	536	321
1,361	272.1	163.3	98.0
5,000	978	587	352
2,268	298.1	178.9	107.3
7,000	1,033	620	372
3,175	314.8	188.9	113.3
10,000	1,090	654	392
4,536	332.3	199.4	119.6
15,000	1,154	692	415
6,804	351.7	211.0	126.6
20,000	1,198	719	431
9,072	365.2	219.1	131.5
30,000	1,260	756	453
13,608	383.9	230.3	138.2
50,000	1,335	801	481
22,680	406.8	244.1	146.4
70,000	1,383	830	498
31,751	421.5	252.9	151.7
100,000	1,433	860	516
45,359	436.8	262.1	157.3
150,000	1,489	893	536
68,039	453.8	272.3	163.4
200,000	1,528	917	550
90,718	465.6	279.3	167.6
300,000	1,581	949	569
136,077	481.8	289.1	173.5
500,000	1,646	988	593
226,795	501.7	301.0	180.6
>500,000	Footnote f	Footnote g	Footnote h
>226,795	Footnote f	Footnote g	Footnote h

$\frac{\text{Table V3.E3.T10.}}{\text{NEWQD} > 1.60 \text{ lbs } [0.73 \text{ kg}]^{\text{a, b}}}, \text{ILD) for AE with}$

a	The QD criteria for HD 1.2.1 items are based on the hazards from primary fragments. When stored			
	in structures that may contribute to the debris hazard (secondary fragments), the IBD for HD 1.2.1			
	items whose MCE is greater than 31 lbs [14.1 kg] is determined by using the larger of two distances:			
	those given in this table for the appropriate explosive weight or those given in Table V3.E3.T11. for			
	the appropriate MCE. Structures that may contribute to the debris hazard for storage of HD 1.2.1 AE			
	include: (a) all ECM frontal exposures (side and rear exposures have fixed minimum distances for			
	IBD); (b) all AGS, including heavy wall (H), heavy wall and roof (H/R), and light (L), unless data or			
	analyses are provided to show that the structural debris contribution is less. Note that ILD and			
	PTRD are based on 36 percent and 60 percent, respectively, of the applicable IBD as determined in			
	this footnote with minimum distances of: ILD minimum distances are given in Table V3.E3.T9. for			
	applicable PES-ES combinations and PTRD minimum distances are given in Table V3.E3.T9. for			
	AGS (L).			
b	See Table V3.E3.T9. for a summary of IMD and minimum distances for ILD and PTRD.			
c	Explosive Weight = Number of Items*NEWQD.			
d	English EQN (IBD in ft, NEWQD in lbs; ln is natural logarithm)			
	71 lbs < Explosive IBD = $-735.186 + [237.559*(ln(Number of EQN V3.E3.T10-1)]$			
	Weight: items*NEWQD))] – [4.274*(ln(Number of			
	items*NEWQD)) ²], with a minimum of 200 ft			
	Metric EQN (IBD in m, NEWQD in kg; ln is natural logarithm) 18.6 by C. Firelanding IBD 167.648 + 170.345 * (New born of the control of the c			
	$18.6 \ kg < Explosive$ $IBD = -167.648 + [70.345*(ln(Number of Weight: EQN V3.E3.T10-2 items*NEWQD))] - [1.303*(ln(Number of Items*NEWQD))]$			
	items $NEWQD)$] = [1.303 \(\text{in}(Number of \)] items *NEWQD)]^2], with a minimum of			
	61.0 m			
e	English EQN (IBD in ft, NEWQD in lbs; $\exp [x]$ is e^x)			
	$\frac{\text{English EQIV (10D in R, NEWQD in 105, exp }_{1}}{200 \text{ ft} < \text{IBD} < 2,016 \text{ ft}}$ Number of items*NEWQD = exp [27.791 – EQN V3.E3.T10-3			
	$(600.392 - 0.234*IBD)^{1/2}]$			
	Metric EQN (IBD in m, NEWQD in kg; $exp[x]$ is e^x)			
	61.0 m < IBD < 614.5 m: Number of items*NEWQD = exp [27.000 - EQN V3.E3.T10-4			
	$(600.287 - 0.768*IBD)^{1/2}]$			
f	Use of equations given in Footnotes d and e to determine other IBD-weight combinations is allowed.			
g	PTRD = 60 percent of IBD with a minimum distance equal to the IMD given in Table V3.E3.T9. for			
	AGS (L). For other structures as either ES or PES, see Table V3.E3.T9.			
h	ILD = 36 percent of IBD with a minimum distance equal to the IMD given in Table V3.E3.T9. for			
	the applicable PES-ES combination. For structures other than AGS (L) as either ES or PES, see			
	Table V3.E3.T9.			

<u>Table V3.E3.T11.</u> <u>HDD for HD 1.2.1 AE Stored in Structures</u>
<u>That Can Contribute to the Debris Hazard</u>^{a, b}

MCE	HDD ^{c, d, e}	PTRD ^f	$\mathrm{ILD}^{\mathrm{g}}$
(lbs)	(ft)	(ft)	(ft)
[kg]	[m]	[m]	[m]
<u>≤31</u>	200	200	200
<u><</u> 14.1	61.0	61.0	61.0
50	388	233	200
22.7	118.2	70.9	61.0
70	519	311	200
31.8	158.1	94.9	61.0
100	658	395	237
45.4	200.4	120.2	72.1
150	815	489	293
68.0	248.5	149.1	89.4
200	927	556	334
90.7	282.6	169.5	101.7
300	1,085	651	391
136.1	330.6	198.4	119.0
400	1,197	718	431
181.4	364.7	218.8	131.3
450	1,243	746	447
204.1	378.7	227.2	136.3
>450	1,250	750	450
>204.1	381.0	228.6	137.2

The QD criteria for HD 1.2.1 items are based on the hazards from primary fragments. When stored in structures that may contribute to the debris hazard (secondary fragments), the IBD for HD 1.2.1 items whose MCE is greater than 31 lbs [14.1 kg] is determined by using the larger of two distances: those given in Table V3.E3.T10. for the appropriate explosive weight or those given in this table for the appropriate MCE. Structures that may contribute to the debris hazard for storage of HD 1.2.1 AE include: (a) all ECM frontal exposures (side and rear exposures have fixed minimum distances for IBD); (b) all AGS, including H, H/R, and L, unless data or analyses are provided to show that the structural debris contribution is less. Note that ILD and PTRD are based on 36 percent and 60 percent respectively, of the applicable IBD as determined in this footnote with these minimum distances: ILD minimum distances as given in Table V3.E3.T9. for applicable PES-ES combinations, and PTRD minimum distances as given in Table V3.E3.T9. for AGS (L).

b | See Table V3.E3.T9. for a summary of IMD and minimum distances for ILD and PTRD.

<u>Table V3.E3.T11</u>. <u>HDD for HD 1.2.1 AE Stored in Structures</u> <u>That Can Contribute to the Debris Hazard</u>, ^{a, b} Continued

c	English EQN (MCE in lbs, HDD in ft; ln is natural logarithm)			
	31 lbs $<$ MCE \le 450 lbs: HDD = -1,133.9 + [389*ln(MCE)], with a EQN V3.E3.T11-1			
	minimum distance of 200 ft			
	Metric EQN (MCE in kg, HDD in m; ln is natural logarithm)			
	$14.1 \text{ kg} < MCE \le 204 \text{ kg}$: $HDD = -251.87 + [118.56*ln(MCE)]$, with a $EQN V3.E3.T11-2$			
	minimum distance of 61 m			
d	English EQN (MCE in lbs, HDD in ft; $exp[x]$ is e^x)			
	$200 \text{ ft} < \text{HDD} \le 1,250 \text{ ft}$: MCE = exp [(HDD/389) + 2.914] EQN V3.E3.T11-3			
	Metric EQN (MCE in kg, HDD in m; exp $[x]$ is e^x)			
	$61.0 \text{ m} < \text{HDD} \le 381 \text{ m}$: $MCE = exp [(HDD/118.56) + 2.1244]$ $EQN V3.E3.T11-4$			
e	Use of equations given in footnotes c and d to determine other HDD-MCE combinations is allowed.			
f	PTRD = 60 percent of IBD with a minimum distance equal to the IMD given in Table V3.E3.T9. for			
	AGS (L). For other structures as either ES or PES, see Table V3.E3.T9.			
g	ILD = 36 percent of IBD with a minimum distance equal to the IMD given in Table V3.E3.T9. for			
	the applicable PES-ES combination. For structures other than AGS (L) as either ES or PES, see			
	Table V3.E3.T9.			

<u>Table V3.E3.T12.</u> <u>HD 1.2.2 QD (IBD, PTRD, ILD) for AE</u> with NEWQD \leq 1.60 lbs [0.73 kg]^{a, b, c}

Explosive Weight ^d	IBD ^{e, f, g}	PTRD ^h	ILD ⁱ
(lbs)	(ft)	(ft)	(ft)
[kg]	[m]	[m]	[m]
1	100	100	100
0.45	30.5	30.5	30.5
1.5	100	100	100
0.68	30.5	30.5	30.5
2	100	100	100
0.9	30.5	30.5	30.5
3	100	100	100
1.4 5	30.5	30.5	30.5
5	100	100	100
2.3	30.5	30.5	30.5
7	100	100	100
3.2	30.5	30.5	30.5
10	100	100	100
4.5	30.5	30.5	30.5
15	100	100	100
6.8	30.5	30.5	30.5
20	100	100	100
9.1	30.5	30.5	30.5
30	107	100	100
13.6	32.7	30.5	30.5
50	118	100	100
22.7	36.1	30.5	30.5
70	127	100	100
31.8	38.8	30.5	30.5
100	138	100	100
45.4	42.1	30.5	30.5
150	152	100	100
68.0	46.2	30.5	30.5
200	162	100	100
90.7	49.5	30.5	30.5
300	179	107	100
136.1	54.6	32.7	30.5
500	202	121	100
226.8	61.7	37.0	30.5
700	219	132	100
317.5	66.8	40.1	30.5
1,000	238	143	100
453.6	72.7	43.6	30.5

<u>Table V3.E3.T12.</u> <u>HD 1.2.2 QD (IBD, PTR*D*, ILD) for AE with NEWQD \leq 1.60 lbs [0.73 kg], a, b, c Continued</u>

Explosive Weight ^d	IBD ^{e, f, g}	PTRD ^h	ILD^{i}	
(lbs)	(ft)	(ft)	(ft)	
[kg]	[m]	[m]	[m]	
1,500	262	157	100	
680.4	79.8	47.9	30.5	
2,000	279	168	101	
907.2	85.2	51.1	30.7	
3,000	306	183	110	
1,361	93.2	55.9	33.5	
5,000	341	205	123	
2,268	104.0	62.4	37.4	
7,000	366	220	132	
3,175	111.6	67.0	40.2	
10,000	394	236	142	
4,536	120.0	72.0	43.2	
15,000	427	256	154	
6,804	130.1	78.1	46.8	
20,000	451	271	162	
9,072	137.5	82.5	49.5	
30,000	487	292	175	
13,608	148.5	89.1	53.5	
50,000	535	321	193	
22,680	163.0	97.8	58.7	
70,000	568	341	204	
31,751	173.1	103.8	62.3	
100,000	604	362	217	
45,359	184.1	110.5	66.3	
150,000	647	388	233	
68,039	197.1	118.3	71.0	
200,000	678	407	244	
90,718	206.6	124.0	74.4	
300,000	723	434	260	
136,077	220.5	132.3	79.4	
500,000	783	470	282	
226,795	238.8	143.3	86.0	
>500,000	Footnote g	Footnote h	Footnote i	
>226,795	Footnote g	Footnote h	Footnote i	
	a The QD criteria for HD 1.2.2 items are based on the hazards from primary fragments.			
	,			
1 0 1				
	without the need for siting as a PES.			
d Explosive Weight = Num	Explosive Weight = Number of Items*NEWQD.			

<u>Table V3.E3.T12.</u> <u>HD 1.2.2 QD (IBD, PTR*D*, ILD) for AE with NEWQD \leq 1.60 lbs [0.73 kg], a, b, c Continued</u>

e	English EQN (IBD in ft, NEWQ	D in lbs; ln is natural logarithm)	
	20 lbs < Explosive Weight: IB	BD = 101.649 - [15.934*(ln(Number of	EQN V3.E3.T12-1
		items*NEWQD))] + [5.173*	
		$(ln(Number of items*NEWQD))^2],$	
		with a minimum of 100 ft	
	Metric EQN (IBD in m, NEWQD		
	9.1 kg < Explosive Weight: IB	3D = 28.127 - [2.364*(ln(Number of))]	EQN V3.E3.T12-2
		items*NEWQD))] + [1.577*	
		$(ln(Number of items*NEWQD))^2],$	
		with a minimum of 30.5 m	
f	English EQN (IBD in ft, NEWQ		
	100 ft < IBD < 1,240 ft: Nu	umber of items*NEWQD = $\exp [1.5401]$	EQN V3.E3.T12-3
		$+ (-17.278 + 0.1933*IBD)^{1/2}]$	
	Metric EQN (IBD in m, NEWQD		
	30.5 m < IBD < 378 m: Nu	umber of items *NEWQD = $exp[0.7495]$	EQN V3.E3.T12-4
		$+ (-17.274 + 0.6341*IBD)^{1/2}$	
g	1	otes e and f to determine other IBD-weigh	nt combinations is
_	allowed.		
h		a minimum distance equal to the IMD gi	
		er structures as either an ES or PES, see	
i		minimum distance equal to the IMD give	
		ination. For structures other than AGS (I	L) as either an ES or
	PES, see Table V3.E3.T9.		

Table V3.E3.T13. HD 1.2.1, 1.2.2, and 1.2.3 Mixing Rules

	Hazard Sub-Division Involved	Distances to be Applied	
1.2.1		Apply HD 1.2.1 distances ^a	
1.2.2		Apply HD 1.2.2 distances ^b	
	1.2.3	Apply HD 1.2.3 distances ^c	
	1.2.1 + 1.2.2	Apply greater of two distances	
	1.2.1 + 1.2.3	Apply greater of two distances	
1.2.2 + 1.2.3		Apply greater of two distances	
a	a HD 1.2.1 distances given in Tables V3.E3.T9., V3.E3.T10., and V3.E3.T11.		
b	b HD 1.2.2 distances given in Tables V3.E3.T9. and V3.E3.T12.		
c	c HD 1.2.3 distances given in Table V3.E3.T14. (See paragraph V3.E3.2.13.)		

V3.E3.2.12. HD 1.2.3 is a special storage subdivision for HD 1.2 AE (see subparagraph V1.E6.2.1.2.3.).

- V3.E3.2.13. The IBD for HD 1.2.3 is determined using HD 1.3 QD for the NEWQD of the HD 1.2.3 item multiplied by the number of rounds present, but with a minimum IBD determined as follows:
- V3.E3.2.13.1. If the AE are in a structure that can interrupt primary fragments and can contribute debris, the minimum IBD is the HDD given in Table V3.E3.T11. for an MCE equal to the NEWQD of a single round.
- V3.E3.2.13.2. If the AE are in the open or in a light structure that will not interrupt primary fragments, the minimum IBD is the HFD based on the HD 1.1 hazardous fragment areal number density criteria applied to a single HD 1.2.3 item. The HFD applicable to AE in the open is specified in hundreds of ft in parentheses as "(xx) HD 1.2.3."
- V3.E3.2.13.3. As an alternative to the preceding HD 1.2.3 QD criteria, when an increase in the allowable quantity or a reduction in the required distance will result, HD 1.2.3 AE may be treated as follows:
- V3.E3.2.13.3.1. If the single-round NEWQD is > 1.6 lbs [0.73 kg], consider the items as HD 1.2.1. Use the total NEWQD present, with an MCE equal to the NEWQD of one round to determine the maximum QD.
- V3.E3.2.13.3.2. If the single-round NEWQD is \leq than 1.6 lbs [0.73 kg], consider the items as HD 1.2.2, based on the total NEWQD present.
- V3.E3.2.14. For storage of mixed HD 1.2.3 AE, multiply the NEWQD for the HD 1.2.3 items by the corresponding number of HD 1.2.3 rounds and use HD 1.3 QD with the HFD for the mixture based on the largest HFD for the HD 1.2.3 AE in storage. Use the distances given in Table V3.E3.T13., when HD 1.2.3 AE is located with any other HD 1.2 sub-division. The HD 1.2.3 AE is considered HD 1.2 (HD 1.2.1 or HD 1.2.2, according to NEWQD) for QD purposes, when HD 1.2.3 AE is located with any other HD AE. The mixing rules provided in paragraph V1.E7.2.3. then apply to the combination of the HDs.
- V3.E3.3. <u>HD 1.3</u>. HD 1.3 includes items that burn vigorously with little or no possibility of extinguishment in storage situations. Explosions normally will be confined to pressure ruptures of containers and will not produce propagating shock waves or damaging blast overpressure beyond the magazine distance specified in Table V3.E3.T14. A severe hazard of spread of fire may result from tossing about of burning container materials, propellant, or other flaming debris.

V3.E3.4. <u>HD 1.4</u>

V3.E3.4.1. HD 1.4 AE present a fire hazard with minimal blast, fragmentation, or toxic hazards. Separate facilities for storage and handling of these AE shall be located IAW Table V3.E3.T15.

Table V3.E3.T14. HD 1.3 QD^{a, b}

NEWQD	IBD & PTRD ^c	Aboveground IMD & ILD ^d
(lbs)	(ft)	(ft)
[kg]	[m]	[m]
≤ 1000 ^e	75	50
$\leq 453.59^{e}$	22.9	15.2
1,500	82	56
680.4	25.0	17.0
2,000	89	61
907.2	27.2	18.5
3,000	101	68
1,360.8	30.7	20.8
5,000	117	80
2,268.0	35.8	24.3
7,000	130	88
3,175.1	39.6	26.9
10,000	145	98
4,535.9	44.2	30.0
15,000	164	112
6,803.9	50.1	34.0
20,000	180	122
9,071.8	54.8	37.2
30,000	204	138
13,607.7	62.3	42.2
50,000	240	163
22,679.5	73.2	49.5
70,000	268	181
31,751.3	81.6	55.1
100,000	300	204
45,359.0	91.4	62.0
150,000	346	234
68,038.5	105.3	71.4
200,000	385	260
90,718.0	117.4	79.3
300,000	454	303
136,077.0	138.4	92.5
500,000	569	372
226,795.0	173.6	113.4
700,000	668	428
317,513.0	203.8	130.5
1,000,000	800	500
453,590.0	244.0	152.3

Table V3.E3.T14. HD 1.3 QD, a, b Continued

NEWQD	IBD and PTRD ^c	Aboveground IMD and ILD ^d
(lbs)	(ft)	(ft)
[kg]	[m]	[m]
1,500,000	936	577
680,385.0	285.3	175.8
2,000,000	1,008	630
907,180.0	307.2	192.0

- a For reasons of operational necessity, and IAW DoD Component-defined procedures, limited quantities of items in this HD, such as document destroyers, signaling devices, riot control munitions, and the like, may be stored without the need for siting as a PES IAW DoD Component fire protection requirements in facilities such as hangars, arms rooms, security alert force rooms, and manufacturing or operating buildings. Operations involving limited quantities of HD 1.3 items are also permitted without the need for siting as a PES, IAW DoD Component-defined procedures and for reasons of operational necessity. DoD Component procedures should address items such as NEWQD limits, documentation requirements, approval process, and LPS requirements.
- b Existing ECM, regardless of orientation, that meet the construction and barricading requirements of Volume 2, Enclosure 5, and are sited one from another for a minimum of 100 lbs [45.4 kg] NEWQD of HD 1.1 (using the ECM-to-ECM QD criteria in Table V3.E3.T6.) may be used to their physical storage capacity for HD 1.3, provided all other QD relationships are sited per this table for the HD 1.3 NEWQD.

c	English EQNs (NEWQD in lbs, d in ft; exp [x] is ex, ln is natural logarithm)				
	NEWQD \leq 1,000 lbs:	$d_{IBD,PTRD} = 75 \text{ ft}$			
	$1,000 \text{ lbs} < \text{NEWQD} \le 96,000 \text{ lbs}$:	$d_{IBD,PTRD} = exp [2.47 + 0.2368*]$	EQN V3.E3.T14-1		
		$(\ln(NEWQD)) + 0.00384*$			
		$(\ln(\text{NEWQD}))^2$], with a minimum			
		distance of 75 ft			
	$96,000 \text{ lbs} < \text{NEWQD} \le 1,000,000 \text{ lbs}$:	$d_{IBD,PTRD} = \exp [7.2297 - 0.5984*]$	EQN V3.E3.T14-2		
		(ln(NEWQD)) + 0.04046*			
		$(ln(NEWQD))^2$			
	1,000,000 lbs < NEWQD:	$d_{\rm IBD,PTRD} = 8*NEWQD^{1/3}$	EQN V3.E3.T14-3		
	75 ft \leq d _{IBD,PTRD} \leq 296 ft:	NEWQD = exp [-30.833 + (307.465 +	EQN V3.E3.T14-4		
		$(\ln(d_{IBD,PTRD}))^{1/2}$], with a			
		minimum NEWQD of 1,000 lbs			
	296 ft $<$ d _{IBD,PTRD} \le 800 ft:	NEWQD = exp [7.395 + (-124.002 +	EQN V3.E3.T14-5		
		$24.716* (ln(d_{IBD,PTRD})))^{1/2}$			
	$800 \text{ ft} < d_{\text{IBD,PTRD}}$:	$NEWQD = \left(d_{IBD,PTRD}\right)^3 / 512$	EQN V3.E3.T14-6		

Table V3.E3.T14. HD 1.3 QD, a, b Continued

c	Metric EQNs (NEWQD in kg, d in m; exp [x] is e^x , ln is natural logarithm)					
	$NEWQD \le 453.6 \text{ kg}$: $453.6 \text{ kg} < NEWQD \le 43,544.6 \text{ kg}$:	$d_{IBD,PTRD} = 22.9 \text{ m}$ $d_{IBD,PTRD} = exp [1.4715 + 0.2429*$ (ln(NEWQD)) + 0.00384* $(ln(NEWQD))^2], \text{ with a minimum}$ distance of 22.9 m	EQN V3.E3.T14-7			
	$43,544.6 \text{ kg} < NEWQD \le 453,590 \text{ kg}$:	$d_{IBD,PTRD} = exp [5.5938 - 0.5344*$ (ln(NEWQD)) + 0.04046* $(ln(NEWQD))^{2}]$	EQN V3.E3.T14-8			
	<i>453,590 kg < NEWQD:</i>	$d_{IBD,PTRD} = 3.17*NEWQD^{1/3}$	EQN V3.E3.T14-9			
	$22.9 \ m \le d_{IBD,PTRD} \le 90.2 \ m$:	$NEWQD = exp [-31.628 + (617.102 + 260.417* (ln(d_{IBD,PTRD})))^{1/2}], with a minimum NEWQD of 453.6 kg$	EQN V3.E3.T14-10			
	$90.2 \ m < d_{IBD,PTRD} \le 243.8 \ m$:	$NEWQD = exp \left[6.604 + (-94.642 + 24.716*(ln(d_{IBD,PTRD})))^{1/2} \right]$	EQN V3.E3.T14-11			
	$243.8 \ m < d_{IBD,PTRD}$:	$NEWQD = (d_{IBD,PTRD})^3 / 131.964$	EQN V3.E3.T14-12			
d	English EQNs (NEWQD in lbs, d in ft; ex					
	NEWQD \leq 1,000 lbs:	$d_{IMD,ILD} = 50 \text{ ft}$				
	$1,000 \text{ lbs} < \text{NEWQD} \le 84,000 \text{ lbs}$:	$d_{IMD,ILD} = exp [2.0325 + 0.2488* (ln(NEWQD)) + 0.00313* (ln(NEWQD))^{2}], with a minimum distance of 50 ft$	EQN V3.E3.T14-13			
	84,000 lbs < NEWQD \(\leq 1,000,000 \) lbs:	$d_{\text{IMD,ILD}} = \exp \left[4.338 - 0.1695 * \right. \\ \left. \left(\ln(\text{NEWQD}) \right) + 0.0221 * \right. \\ \left. \left(\ln(\text{NEWQD}) \right)^2 \right]$	EQN V3.E3.T14-14			
	1,000,000 lbs < NEWQD:	$d_{IMD,ILD} = 5*NEWQD^{1/3}$	EQN V3.E3.T14-15			
	50 ft \leq d _{IMD,ILD} \leq 192 ft:	$ \begin{array}{ll} \text{ft} \leq d_{\text{IMD,ILD}} \leq 192 \text{ ft:} & \text{NEWQD} = \text{exp } [\text{-}39.744 + (930.257 + \\ & 319.49*(\ln(d_{\text{IMD,ILD}})))^{1/2}], \text{ with a} \\ & \text{minimum NEWQD of 1,000 lbs} \\ \end{array} $				
	192 ft $< d_{IMD,ILD} \le 500$ ft:					
	$500 \text{ ft} < d_{\text{IMD,ILD}}$:	$NEWQD = (d_{IMD,ILD})^3/125$	EQN V3.E3.T14-18			
	Metric EQNs (NEWQD in kg, d in m; exp	[x] is e^x , ln is natural logarithm)				
	$NEWQD \le 453.6 \text{ kg}$: $453.6 \text{ kg} < NEWQD \le 38,101.6 \text{ kg}$:	$d_{IMD,ILD} = 15.2 \text{ m}$ $d_{IMD,ILD} = exp [1.0431 + 0.2537* (ln(NEWQD)) + 0.00313* (ln(NEWQD))^2], with a minimum distance of 15.2 m$	EQN V3.E3.T14-19			
	$38,101.6 \text{ kg} < NEWQD \le 453,590 \text{ kg}$:	$d_{IMD,ILD} = exp [3.0297 - 0.1346* (ln(NEWQD)) + 0.0221* (ln(NEWQD))^2]$	EQN V3.E3.T14-20			
	453,590 kg < NEWQD:	$d_{IMD,ILD} = 1.98*NEWQD^{1/3}$	EQN V3.E3.T14-21			
	$15.2 \ m \le d_{IMD,ILD} \le 58.4 \ m$:	$NEWQD = exp \left[-40.527 + (1309.19 + 319.49*(ln(d_{IMD,ILD})))^{1/2} \right], with a minimum NEWQD of 453.6 kg$	EQN V3.E3.T14-22			

Table V3.E3.T14. HD 1.3 QD, a, b Continued

Metric EQNs (NEWQD in kg, d in m; exp [x] is e^x , ln is natural logarithm)

 $NEWQD = exp \left[3.045 + (-127.817 + 45.249*(ln(d_{IMD,ILD})))^{1/2} \right]$ $NEWQD = (d_{IMD,ILD})^{3} / 7.804$ $58.4 \text{ m} < d_{IMD,ILD} \le 152.4 \text{ m}$: EQN V3.E3.T14-23

 $152.4 \ m < d_{IMD,ILD}$: EQN V3.E3.T14-24

For quantities less than 1,000 lbs [453.59 kg], the required distances are those specified for 1,000 lbs [453.59 kg]. The use of lesser distances may be approved when supported by test data or analysis.

NEWQD ^b	IBD/PTRD ^c	ILD ^{d, e}	AGS (L) IMD ^e	AGS(H) & (H/R) IMD ^{e, f}	ECM IMD ^e
(lbs)	(ft)	(ft)	(ft)	(ft)	(ft)
[kg]	[m]	[m]	[m]	[m]	[m]
≤ 3000 ^g	75	50	50		0 to and from the
\leq 1,360.8 ^g	22.9	15.3	15.3	- 0 to and from	sides and rear;
>3000 ^h	100	100/50 ⁱ	100/50 ⁱ		see Footnote j for
$>1,360.8^h$	30.5	$30.5/15.3^{i}$	30.5/15.3 ⁱ		the front

- a HD 1.4 AE may be stored in a general supplies warehouse area rather than in an AE storage area. When storing in a general supplies warehouse area, any weatherproof warehouse structure may serve as an HD 1.4 magazine. Such a structure will be separated from all other warehouses per the AGS (L) IMD column of this table.
- b See subparagraph V1.E7.2.3.1.1. for the applicability of HD 1.4 QD criteria and the determination of NEWQD when HD 1.4 and other HD AE are located in the same site.
- c IBD and PTRD are 50 ft [15.3 m] from the sides and rear of an ECM. IBD and PTRD are 50 ft [15.3 m] from an AGS (H), an AGS (H/R), and an ECM front that meets the definition of AGS (H); doors and other openings shall be barricaded IAW section V2.E5.4., or the IBD or PTRD column of this table applied from these doors and openings.
- d ILD is 0 ft from the sides and rear of an ECM. ILD is 0 ft from an AGS (H), an AGS (H/R), and an ECM front that meets the definition of AGS (H); doors and other openings shall be barricaded IAW section V2.E5.4., or the ILD column of this table applied from these doors and openings.
- e Magazines storing only HD 1.4 AE may be located at these IMD or ILD from all other magazines or operating buildings regardless of the HD or NEWQD authorized in those adjacent structures. Because the HD 1.4 AE may be destroyed as the result of an accident involving the assets in those adjacent structures, the DoD Component on a case-by-case basis must accept application of this provision with consideration given to the value of HD 1.4 assets at risk.
- f Doors and other openings shall be barricaded IAW section V2.E5.4., or the AGS (L) IMD column of this table applied to and from these doors and openings.
- g For reasons of operational necessity, and IAW DoD Component-defined procedures, limited quantities of HD 1.4 AE (e.g., small arms AE and riot control munitions) may be stored IAW DoD Component fire protection requirements within facilities (e.g., hangars, arms rooms, security alert force rooms, and manufacturing or operating buildings) without the need for siting as a PES. Alternatively, operationally necessary HD 1.4 AE may be stored in small magazines external to those facilities without the need for an explosives site plan. Operations involving limited quantities of HD 1.4 items are also permitted without the need for siting as a PES, IAW DoD Component-defined procedures and for reasons of operational necessity. DoD Component procedures should address items such as NEWQD limits, documentation requirements, approval process, and LPS requirements.
- h There is no upper limit on the NEWOD specifically required for safety reasons.
- i Use the smaller distance when the ES is of non-combustible construction.
- j Apply the appropriate AGS column of this table based on whether the ECM front meets the definition of AGS (L) or AGS (H).

- V3.E3.4.2. In mixed storage, the NEWQD of HD 1.4 is not additive (see subparagraph V1.E7.2.3.1.1.). However, QD criteria for each HD present, including HD 1.4, must be determined and the largest value shall be used.
- V3.E3.4.3. HD 1.4S AE (see paragraph V1.E8.5.5.) may be stored (including associated handling) without regard to the QD criteria in Table V3.E3.T15.
- V3.E3.5. <u>HD 1.6</u>. QD separations for HD 1.6 AE shall be based on the storage location and configuration. This information is detailed in Table V3.E3.T16. A maximum of 500,000 lbs [226,795 kg] NEWQD shall be permitted at any one location. Any special storage configuration and siting approved for HD 1.1 AE may be used for storage of like explosive weights of HD 1.6 AE.

V3.E3.6. HD 6.1

- V3.E3.6.1. HD 6.1 includes items that contain only toxic chemical or riot control agents. AE containing both explosives and toxic chemical or riot control agents may be hazard classified as HD 1.1 through HD 1.4, based on testing IAW parts 171-177 of title 49, Code of Federal Regulations (Reference (g)).
- V3.E3.6.2. Hazard zones for toxic chemical agents are determined by the relative toxicity of the agents, the amount released to the atmosphere and the rate at which they are released (that is, evaporation, pressure, or explosive dispersal), terrain features, and meteorological conditions. Hazard zone calculations are based on MCE, using DDESB Technical Paper No. 10 (Reference (h)). (See Volume 6, Enclosure 4, for specific criteria associated with toxic chemical agents.)
- V3.E3.6.3. When siting AE containing toxic chemical agents, both the explosives and toxic chemical agent hazards shall be evaluated with the greatest QD governing siting.

Table V3.E3.T16. HD 1.6 QD

Aboveground		ECM			
NEWQD	IBD or PTRD ^{a, b, c}	IMD or ILD ^{a, c, d}	IBD or PTRD	ILD	IMD
(lbs)	(ft)	(ft)	(ft)	(ft)	(ft)
[kg]	[m]	[m]	[m]	[m]	[m]
≤100 ^e	37	23	Footnote c	Footnote c	Footnote c
$< 45.4^{e}$	11.3	7.0			
150	43	27			
68.0	12.9	8.1			
200	47	29			
90.7	14.3	8.9			
300	54	33			
136.1	16.3	10.2			
500	63	40			
226.8	19.4	12.1			
700	71	44			
317.5	21.7	13.5			
1,000	80	50			
453.6	24.4	15.2			
1,500	92	57			
680.4	27.9	17.4			
2,000	101	63			
907.2	30.7	19.2			
3,000	115	72			
1,360.8	35.2	22.0			
5,000	137	85			
2,268.0	41.7	26.1			
7,000	153	96			
3,175.1	46.6	29.2			
10,000	172	108			
4,535.9	52.5	32.8			
15,000	197	123			
6,803.9	60.1	37.6			
20,000	217	136			
9,071.8	66.2	41.4			
30,000	249	155			
13,607.7	75.8	47.4			
50,000	295	184			
22,679.5	89.8	56.1			
70,000	330	206			
31,751.3	100.5	62.8	*		

Table V3.E3.T16. HD 1.6 QD, Continued

	Aboveground		ECM		
NEWQD	IBD or PTRD ^{a, b, c}	IMD or ILD ^{a, c, d}	IBD or PTRD	ILD	IMD
(lbs)	(ft)	(ft)	(ft)	(ft)	(ft)
[kg]	[m]	[m]	[m]	[m]	[m]
100,000	371	232	Footnote c	Footnote c	Footnote c
45,359.0	113.2	70.7			
150,000	425	266			
68,038.5	129.6	81.0			
200,000	468	292			
90,718.0	142.6	89.1			
300,000	536	335			
136,077.0	163.2	102.0			
500,000	635	397			
226,795.0	193.5	121.0	+	+	₩

a | Applicable minimum distances:

English EQNs (D in ft, NEWQD in lbs)

For IBD or PTRD, based on the NEWQD for the largest single round of AE:

 $D_{IBD,PTRD} = 40*W^{1/3}$ EQN V3.E3.T16-1

For IMD or ILD, based on the NEWQD for the largest single round of AE:

 $D_{IMD, ILD} = 18*W^{1/3}$ EQN V3.E3.T16-32

Metric EQNs (D in m, NEWQD in kg)

For IBD or PTRD, based on the NEWQD for the largest single round of AE:

 $D_{IBD,PTRD} = 15.87*Q^{1/3}$ EQN V3.E3.T16-23

For IMD or ILD, based on the NEWQD for the largest single round of AE:

 $D_{IMD, ILD} = 7.14 * Q^{1/3}$ EQN V3.E3.T16-4

b English EQNs (D in ft, NEWQD in lbs)

 $D_{IBD,PTRD} = 8*W^{1/3}$ EQN V3.E3.T16-5 NEWQD = $(D_{IBD,PTRD})^3/512$ EQN V3.E3.T16-6

Metric EQNs (D in m, NEWQD in kg)

 $D_{IBD,PTRD} = 3.17*Q^{1/3}$ EQN V3.E3.T16-7

 $NEWQD = (D_{IBD,PTRD})^3/31.86$

ECM. provided it is

For HD 1.6 AE packed in non-flammable pallets or packing and stored in an ECM, provided it is acceptable to the DoD Component and the DDESB on a site-specific basis, these QD apply unless a lesser distance is permitted by this table for aboveground sites (These lesser distances can be applied to ECM storage):

 $D_{IBD,PTRD} = 100 \text{ ft } [30.5 \text{ m}];$

 $D_{ILD} = 50 \text{ ft } [15.2 \text{ m}];$

 D_{IMD} = no specific requirement.

Table V3.E3.T16. HD 1.6 QD, Continued

d	English EQNs (D in ft, NEWQD in lbs)	
	$D_{IMD, ILD} = 5*W^{1/3}$	EQN V3.E3.T16-9
	$NEWQD = (D_{IMD, ILD})^3 / 125$	EQN V3.E3.T16-10
	Metric EQNs (D in m, NEWQD in kg)	
	$D_{IMD, ILD} = 1.98*Q^{1/3}$	EQN V3.E3.T16-11
	$NEWQD = (D_{IMD, ILD})^3 / 7.76$	EQN V3.E3.T16-12
e	For quantities less than 100 lbs [45.4 kg], the required distances are those	specified for 100 lbs
	[45.4 kg]. The use of lesser distances may be approved when supported by	y test data or analyses.

Appendix

Figures Cited in Enclosure 3

APPENDIX TO ENCLOSURE 3

FIGURES CITED IN ENCLOSURE 3

Figure V3.E3.F1. ECM Orientation Effects on IMD: Side-to-Side Orientation^a

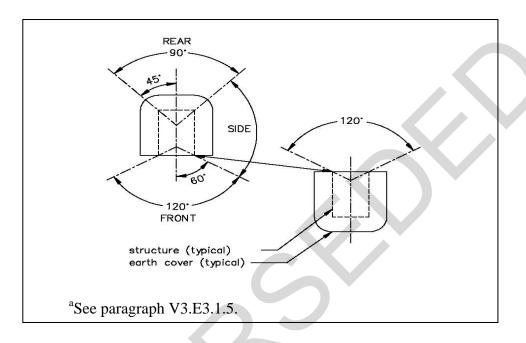


Figure V3.E3.F2. HPM Orientation Effects^{a,b,c}

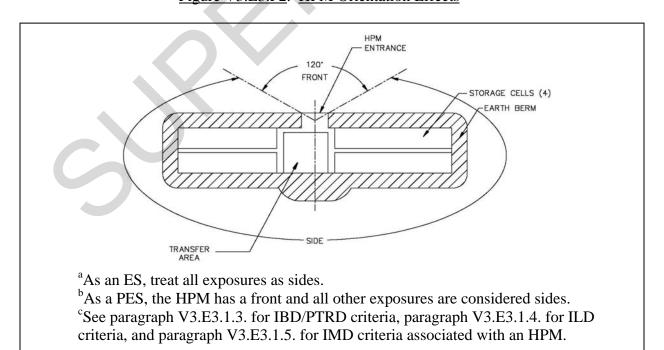


Figure V3.E3.F3. ECM Orientation Effects on IMD: Side-to-Side Orientation^a

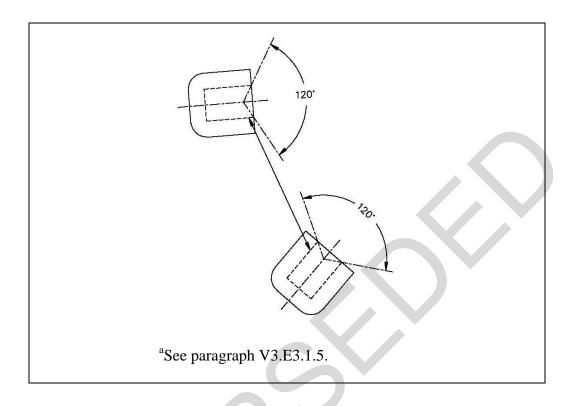


Figure V3.E3.F4. ECM Orientation Effects on IMD^{a, b, c}

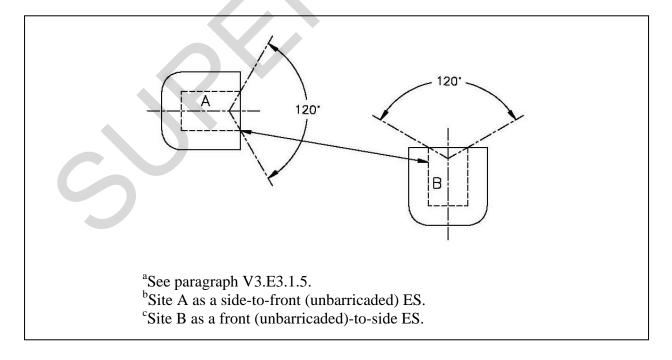


Figure V3.E3.F5. ECM Orientation Effects on IMD^{a, b}

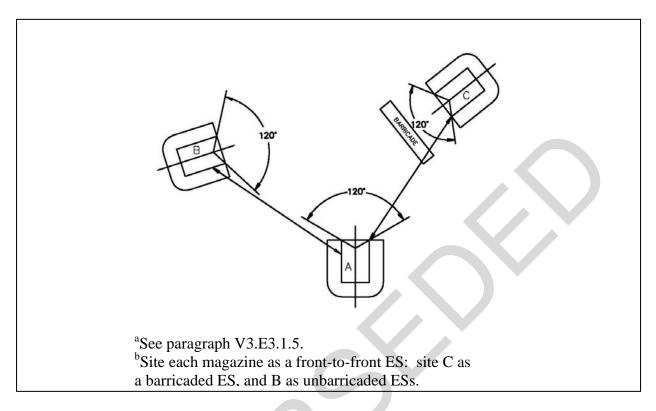
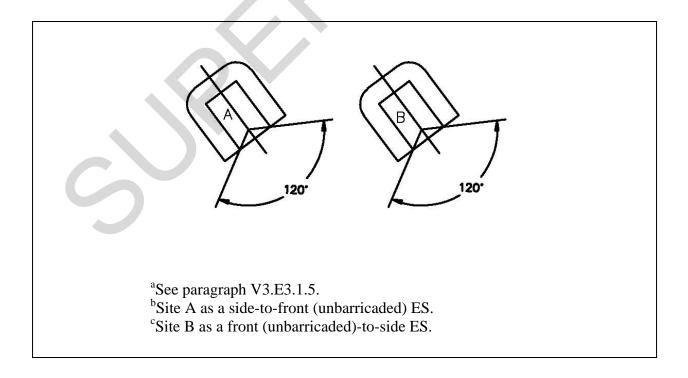
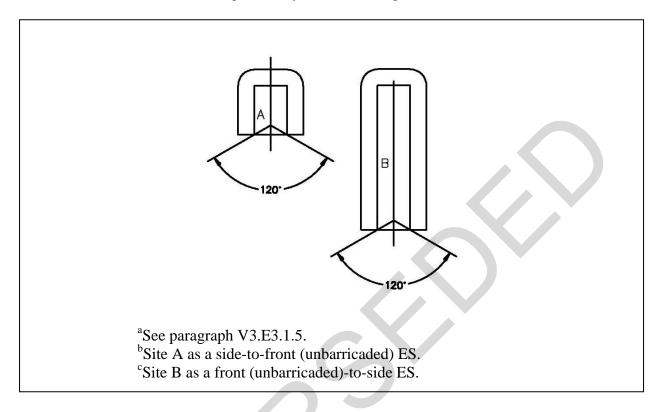


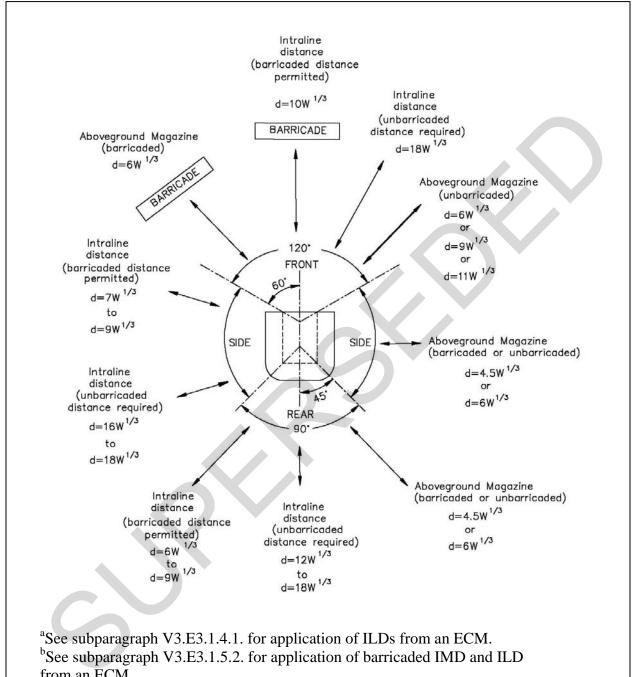
Figure V3.E3.F6. ECM Orientation Effects on IMD: Canted ECMs^{a, b, c}



<u>Figure V3.E3.F7.</u> ECM Orientation Effects on IMD: ECMs of Significantly Different Lengths^{a, b, c}







from an ECM.

^cSee Table V3.E3.T6. for application of IMDs between ECMs and AGMs.

GLOSSARY

ABBREVIATIONS AND ACRONYMS

AE ammunition and explosives
AGM aboveground magazine

AGS aboveground structure or site

AGS (H) AGS, heavy wall

AGS (H/R) AGS, heavy wall and roof

AGS (L) AGS, light

DDESB Department of Defense Explosives Safety Board

DUSD(I&E) Deputy Under Secretary of Defense for Installations and Environment

ECM earth-covered magazine

ES exposed site

ESQD explosives safety quantity-distance

ft foot or feet ft² square feet ft³ cubic feet

HD hazard division

HDD hazardous debris distance HFD hazardous fragment distance HPM high performance magazine

IAW in accordance with

IBD inhabited building distance

ILD intraline distance IMD intermagazine distance

JHCS Joint Hazard Classification System

kg kilogram kPa kilopascal

kph kilometers per hour

lbs pounds

LPS lightning protection system

m meter

m² square meter cubic meter

MCE maximum credible event

mm millimeter mph miles per hour

MWR morale, welfare, and recreation

NEW net explosive weight

NEWQD net explosive weight for quantity-distance

PES potential explosion site
POV privately owned vehicle
psi pounds per square inch
PTR public traffic route

PTRD public traffic route distance

QD quantity-distance

UN United Nations

USD(AT&L) Under Secretary of Defense for Acquisition, Technology, and Logistics



Department of Defense MANUAL

NUMBER 6055.09-M, Volume 4 February 29, 2008 Administratively Reissued August 4, 2010 Incorporating Change 1, March 12, 2012

USD(AT&L)

SUBJECT: DoD Ammunition and Explosives Safety Standards: Quantity-Distance Criteria for

Airfields and Heliports, Piers and Wharfs, and Specific Facilities

References: See Enclosure 1

V4.1. PURPOSE

- V4.1.1. <u>Manual</u>. This Manual is composed of several volumes, each containing its own purpose, and administratively reissues DoD 6055.09-STD (Reference (a)). The purpose of the overall Manual, in accordance with the authority in DoD Directives 5134.01 and 6055.9E (References (b) and (c)), is to establish explosives safety standards (hereafter referred to as "standards") for the Department of Defense.
- V4.1.1.1. These standards are designed to manage risks associated with DoD-titled ammunition and explosives (AE) by providing protection criteria to minimize serious injury, loss of life, and damage to property.
- V4.1.1.2. Due to the size and complexity of this Manual, alternate paragraph numbering has been approved for use throughout. The initial numeric set (V#) refers to the volume number within the Manual; the second set (E#) refers to the enclosure number; and subsequent numbers refer to the section, paragraph, and subparagraph numbers. If there is no E#, the reference is to a section above the signature of the volume.
- V4.1.2. <u>Volume</u>. This Volume provides quantity-distance (QD) criteria for airfields and heliports, piers and wharfs, and specific facilities.

V4.2. APPLICABILITY. This Volume:

V4.2.1. Applies to:

V4.2.1.1. OSD, the Military Departments, the Office of the Chairman of the Joint Chiefs of Staff and the Joint Staff, the Combatant Commands, the Office of the Inspector General of the

Department of Defense, the Defense Agencies, the DoD Field Activities, and all other organizational entities within the Department of Defense (hereafter referred to collectively as the "DoD Components").

- V4.2.1.2. DoD-titled AE wherever it is located.
- V4.2.1.3. DoD personnel and property when potentially endangered by known host-nation or off-installation AE hazards.
 - V4.2.1.4. DoD facilities siting and construction, except as indicated in V4.2.2.
- V4.2.1.5. The evaluation of non-DoD explosives siting submissions on DoD installations (see section V4.E5.21.).
- V4.2.2. Provided the documentation requirements of paragraph V4.E2.3.5. are met, does not apply to:
- V4.2.2.1. Existing facilities, or those approved for construction under then-current editions of these standards. This exception applies for the balance of the useful lives of such facilities provided:
 - V4.2.2.1.1. The facility continues to be used for its intended purpose.
 - V4.2.2.1.2. The explosives safety hazards are not increased.
 - V4.2.2.1.3. Redesign or modification is not practicable.
- V4.2.2.1.4. The quantity of AE cannot be reduced for reasons of operational necessity.
- V4.2.2.2. Those planned facilities that do not meet these standards, but have been certified by the Heads of the DoD Components (see section V1.E.3.4.) as essential for operational or other compelling reasons.
- V4.2.2.3. Other situations that, upon analysis by the Heads of the DoD Components and the Department of Defense Explosives Safety Board (DDESB), are determined to provide the required degree of safety through use of protective construction or other specialized safety features.

V4.3. DEFINITIONS

- V4.3.1. Abbreviations and Acronyms. See Glossary.
- V4.3.2. Terms. See Volume 8 of this Manual.

- V4.4. <u>POLICY</u>. As established in Reference (c) and consistent with peacetime, contingency, or wartime operational requirements and corresponding DoD military munitions requirements from the broadest and most fundamental explosives safety management perspective, it is DoD policy to:
- V4.4.1. Provide the maximum possible protection to people and property from the potential damaging effects of DoD military munitions (explosive and chemical). Applying the standards herein provides only the minimum protection criteria for personnel and property, and greater protection should always be provided when practicable.
- V4.4.2. Minimize exposures consistent with safe and efficient operations (i.e., expose the minimum number of people for the minimum time to the minimum amount of explosives or chemical agents).
- V4.5. RESPONSIBILITIES. See Enclosure 2.
- V4.6. <u>PROCEDURES</u>. See Enclosures 3 through 5. Criteria provided in this Manual are given in English units (e.g., foot or feet (ft), pounds (lbs), pounds per square inch (psi)), with metric equivalents shown in brackets (e.g., meters (m), kilograms (kg), kilopascals (kPa)).
- V4.7. <u>RELEASABILITY</u>. UNLIMITED. This Volume is approved for public release and is available on the Internet from the DoD Issuances Website at http://www.dtic.mil/whs/directives.
- V4.8. <u>EFFECTIVE DATE</u>. This Volume is effective upon its publication to the DoD Issuances Website.

Enclosures

- 1. References
- 2. Responsibilities
- 3. Airfields and Heliports
- 4. Piers and Wharfs
- 5. Specific Facilities

Glossary

TABLE OF CONTENTS

ENCLOSURE 1: REFERENCES	6
ENCLOSURE 2: RESPONSIBILITIES	7
UNDER SECRETARY OF DEFENSE FOR ACQUISITION, TECHNOLOGY, AND	
LOGISTICS (USD(AT&L))	7
CHAIRMAN, DDESB	7
HEADS OF THE DoD COMPONENTS	7
ENCLOSURE 3: AIRFIELDS AND HELIPORTS	8
SCOPE AND APPLICATION	8
MEASUREMENT OF SEPARATION DISTANCES	8
AE PROHIBITED AREAS	8
AE PROHIBITED AREASADDITIONAL SITING CRITERIA	8
AIRCRAFT PARKING AREAS	
COMBAT AIRCRAFT SUPPORT FACILITIES	9
HAS	
HELICOPTER LANDING AREAS FOR AE OPERATIONS	
ENCLOSURE 4: PIERS AND WHARFS	28
SCOPE AND APPLICATION	
DETERMINING THE QUANTITY OF EXPLOSIVES IN A SHIP	28
MEASUREMENT OF SEPARATION DISTANCES	
SITING CRITERIA AND APPLICATION OF QD	29
QD TABLES	
GENERAL CARGO AND VEHICLES AT AE TERMINALS	33
ENCLOSURE 5: SPECIFIC FACILITIES	3 5 6
SCOPE AND APPLICATION	3 <mark>5</mark> 6
ADMINISTRATION AND INDUSTRIAL AREAS AND AUXILIARY FACILITIES.	
CLASSIFICATION YARD	
INERT STORAGE	3 5 7
INTERCHANGE YARDS	
INTER-DoD COMPONENT SUPPORT AND TACTICAL FACILITIES	
DETACHED LOADING DOCKS	
HOLDING YARDS FOR RAILCARS AND TRUCKS CONTAINING AE	
INSPECTION STATIONS FOR RAILCARS AND TRUCKS CONTAINING AE	
HOLDING AREAS FOR SUSPECT RAILCARS OR TRUCKS CONTAINING AE	
AE TRANSPORTATION MODE CHANGE LOCATIONS	
SECURE HOLDING AREA	3840

STORAGE TANKS FOR HAZARDOUS MATERIALS	39 40
STORAGE TANKS FOR WATER	4 0 1
UNDERGROUND TANKS OR PIPELINES FOR NON-HAZARDOUS MATERIAL	S4 <mark>01</mark>
TEMPORARY CONSTRUCTION OR MAINTENANCE OPERATIONS	4 0 1
MILITARY WORKING DOG (MWD) EXPLOSIVES SEARCH TRAINING	4 <mark>12</mark>
DEMILITARIZATION PROCESSING EQUIPMENT AND OPERATIONS FOR	
EXPENDED .50-CALIBER AND SMALLER CARTRIDGE CASINGS	4 1 3
CONVEYANCE LOADING AND UNLOADING AT A MAGAZINE	434
REDUCED QD MAGAZINES	4 34
CRITERIA FOR NON-DoD EXPLOSIVES ACTIVITIES (AE OPERATIONS AND	
STORAGE) ON DoD INSTALLATIONS	
GLOSSARY	
ABBREVIATIONS AND ACRONYMS	489
TABLES	
V4.E3.T1. Application of AE Separation Distances for Airfields and Heliports	10
V4.E3.T2. HD 1.1 QD for Military Aircraft Parking Areas	12
V4.E3.T3. Minimum Hazard Factor for HASs to Prevent Simultaneous Detonation,	
Part 1	17
V4.E3.T4. Minimum Hazard Factor for HASs to Prevent Simultaneous Detonation,	
Part 2	19
V4.E3.T5. Minimum Hazard Factor for HASs for Asset Preservation, Part 1	21
V4.E3.T6. Minimum Hazard Factor for HASs for Asset Preservation, Part 2	
V4.E3.T7. QD from a Third Generation HAS PES to an Unhardened ES	25
V4.E3.T8. QD from a First Generation HAS PES to an Unhardened ES	26
V4.E4.T49. Variation of MPS QD Factors with Loadout	30
V4.E5.T10. Criteria for Non-DoD Explosives Activities on DoD Installations	4 <mark>7</mark> 8
FIGURES	
VA E2 E1 HAG Q : 4 / E66	4.4
V4.E3.F1. HAS Orientation Effects	
V4.E4.F42. Application of Separation Distances for Ship or Barge	345

ENCLOSURE 1

REFERENCES

- (a) DoD 6055.09-STD, "DoD Ammunition and Explosives Safety Standards," February 29, 2008 (cancelled by Volume 1 of this Manual)
- (b) DoD Directive 5134.01, "Under Secretary of Defense for Acquisition, Technology, and Logistics (USD(AT&L))," December 9, 2005
- (c) DoD Directive 6055.9E, "Explosives Safety Management and the DoD Explosives Safety Board," August 19, 2005
- (d) Part 77 of title 14, Code of Federal Regulations
- (e) DoD S-5210.41-M-V1, "Nuclear Weapon Security Manual: The DoD Nuclear Weapon Security Program (U)," July 13, 2009
- (ef) Defense Transportation Regulation 4500.9-R, "Defense Transportation Regulation," "Part II, Cargo Movement," June 2008
- (fg) National Fire Protection Association 30, "Flammable and Combustible Liquids Code," current version¹
- (gh) Department of Defense Explosives Safety Board, Technical Paper 15, Revision 3, "Approved Protective Construction," May 2010

 $^{^1\,}$ NFPA, 1 Batterymarch Park, Quincy, MA 02169-7471; Phone: 617-770-3000; Fax: 617-770-0700

ENCLOSURE 2

RESPONSIBILITIES

- V4.E2.1. <u>UNDER SECRETARY OF DEFENSE FOR ACQUISITION, TECHNOLOGY, AND LOGISTICS (USD(AT&L))</u>. The USD(AT&L) shall provide overall policy guidance for the DoD Explosives Safety Management Program.
- V4.E2.2. <u>CHAIRMAN, DDESB</u>. The Chairman, DDESB, shall report to the Deputy Under Secretary of Defense for Installations and Environment (DUSD(I&E)) and, on behalf of the USD(AT&L) and the DUSD(I&E), shall collaborate with the Military Service-appointed voting DDESB members to maintain explosives safety standards.
- V4.E2.3. HEADS OF THE DoD COMPONENTS. The Heads of the DoD Components shall:
 - V4.E2.3.1. Implement these DoD explosives safety standards.
- V4.E2.3.2. Comply with applicable Federal and State laws and regulations. Where this Volume conflicts with such laws and regulations, ensure the safety of DoD personnel and the public while complying and notify the Chairman, DDESB, through the Component's board member, of the conflict. These standards are not intended to be so rigid as to prevent the DoD Components from accomplishing their assigned missions.
- V4.E2.3.3. Issue DoD Component guidance that implements these standards and provides DoD Component unique requirements.
- V4.E2.3.4. Send a copy of any implementing and supplementary guidance to these standards to the Chairman, DDESB.
- V4.E2.3.5. Document the exceptions described in paragraph V4.2.2. in permanent records. These records must include:
- V4.E2.3.5.1. The effective date the applicable DoD explosives safety standards were first published.
- V4.E2.3.5.2. The date the deviant facility was either approved, from an explosives safety viewpoint, for use or was first used in a manner deviating from the standard.

ENCLOSURE 3

AIRFIELDS AND HELIPORTS

V4.E3.1. <u>SCOPE AND APPLICATION</u>. This enclosure:

- V4.E3.1.1. Applies to AE that is under the control and custody of DoD personnel at airfields and heliports. Enclosure 3 of Volume 6 of this Manual applies when these requirements cannot be met for contingencies, combat operations, and military operations other than war.
- V4.E3.1.2. Does not apply to AE installed on aircraft (e.g., egress system components, squibs, and detonators for jettisoning external stores, engine-starter cartridges, fire extinguisher cartridges, and destructors in electronic equipment), contained in survival and rescue kits (e.g., flares, signals, explosives components of emergency equipment), and other such items or materials necessary for safe flight operations.
- V4.E3.2. <u>MEASUREMENT OF SEPARATION DISTANCES</u>. In applying Tables V4.E3.T1. and V4.E3.T2., measure distances as follows:
- V4.E3.2.1. <u>Loaded Aircraft to Loaded Aircraft</u>. Measure the shortest distance between AE on one aircraft to AE on the adjacent aircraft.
- V4.E3.2.2. <u>AE Location to Taxiways and Runways</u>. Measure from the nearest point of the AE location to the:
 - V4.E3.2.2.1. Nearest point of the taxiway.
 - V4.E3.2.2.2. Centerline of the runway.
- V4.E3.3. <u>AE PROHIBITED AREAS</u>. Areas immediately beyond the ends of runways and along primary flight paths are subject to more aircraft accidents than other areas. For this reason, AE is prohibited from accident potential zones I and II and clear zones of all aircraft landing facilities, as designated and described in detail in the DoD Component airfield and airspace criteria directives.
- V4.E3.4. <u>ADDITIONAL SITING CRITERIA</u>. This enclosure's QD criteria shall be applied with the airfield clearance criteria that is prescribed by the DoD Component and Federal Aviation Administration (FAA) regulations (part 77 of title 14, Code of Federal Regulations (Reference (d))). For airfields and heliports:
- V4.E3.4.1. <u>Used Exclusively by the DoD Components and Allied Nation Military</u> <u>Components</u>. Combat aircraft parking areas, AE cargo areas, alert hangars, and shelters may be

located within the airfield clearance zone, with the exception of AE prohibited areas (see section V4.E3.3.).

V4.E3.4.2. <u>Not Used Exclusively by the DoD Components and Allied Nation Military Components</u>. Combat aircraft parking areas, AE cargo areas, alert hangars, and shelters shall be located as prescribed in Tables V4.E3.T1. and V4.E3.T2.

V4.E3.5. AIRCRAFT PARKING AREAS

V4.E3.5.1. Uploading and downloading of AE shall be conducted at explosives-sited aircraft parking areas.

V4.E3.5.2. QD is not required for:

V4.E3.5.2.1. Aircraft loaded with AE shown in subparagraphs V4.E3.5.2.1.1. through V4.E3.5.2.1.3. and parked in designated aircraft parking areas that meet airfield criteria when evaluated as a potential explosion site (PES):

V4.E3.5.2.1.1. Hazard division (HD) 1.2.2: gun AE, 30 millimeter or less.

V4.E3.5.2.1.2. HD 1.3: Captive missiles, aircraft defensive flares or chaff.

V4.E3.5.2.1.3. HD 1.4 AE.

V4.E3.5.2.2. Uploading and downloading AE listed in subparagraph V4.E3.5.2.1., at a designated aircraft parking area, provided the quantity of AE involved in the operation is limited to a single aircraft load.

V4.E3.6. <u>COMBAT AIRCRAFT SUPPORT FACILITIES</u>. See subparagraph V3.E3.1.1.2.1.11 for separation distance criteria associated with such facilities. When operational necessity dictates, separation distances less than K18 [7.14] may be approved; however, it must be demonstrated that K18 [7.14] equivalent protection is provided.

Table V4.E3.T1. Application of AE Separation Distances for Airfields and Heliports

From → To ↓	Hardened Aircraft Shelter	Combat Aircraft Parking Area	AE Cargo Area	AE Storage Facility	AE Operating Facility	Ready Ammunition Storage Facility		
Hardened Aircraft Shelter (HAS)	a	b	b	С	С	d		
Maintenance HAS	e	f	f	С	С	g		
Combat Aircraft Parking Area	h	h	h	i	i	h		
AE Cargo Area	h	h	h	h	h	h		
AE Storage Facility	h	h	h	h	h	h		
AE Operating Facility	j	j	j	j	j	j		
Ready Ammunition Storage Facility	d	h	h	h	h	h		
Inhabited Building	k	k	k	k	k	k		
Public Traffic Route and Taxiway (joint DoD-Non DoD use)	1	1	1	l	1	1		
Runway (joint DoD- Non DoD use)	k	k	k	k	k	k		
Runway/Taxiway (DoD Component use only)	None	None	None	m	1	None		
Aircraft Parking Area	n	n	n	0	0	n		
Aircraft Passenger Loading/Unloading Area	p	p	p	p	p	p		
Recreation Area	q	q	r	r	r	q		

- a | See paragraph V4.E3.7.3.
- b If the PES Net Explosive Weight for Quantity-Distance (NEWQD) is < 22,000 lbs [9,979 kg], see paragraph V4.E3.7.3.; treat the PES as a HAS Ready Service aboveground magazine (AGM) for application of Tables V4.E3.T4. and V4.E3.T6. If the PES NEWQD is > 22,000 lbs [9,979 kg], apply footnote h.
- c Apply the storage area earth-covered magazine (ECM) or AGM (as applicable) column of Table V4.E3.T6.
- d For HAS Ready Service AGM or ECM, apply TableV4.E3.T4. for HD 1.1 and apply footnote n for HD 1.2. For any other ready ammunition storage facility, apply footnote h.
- e | See paragraph V4.E3.7.5.
- f See paragraph V4.E3.7.5. If the PES NEWQD is ≤ 22,000 lbs [9,979 kg], the PES may be treated as a HAS Ready Service AGM for application of Table V4.E3.T6. If the PES NEWQD is > 22,000 lbs [9,979 kg], or Table V4.E3.T6. is not applied for aircraft survivability, then intraline distance (ILD) equivalent protection (3.5 psi [24 kPa]) will be provided to personnel within the maintenance HAS.
- g See paragraph V4.E3.7.5. For HAS Ready Service AGM or ECM, Tables V4.E3.T5. and V4.E3.T6. may be applied. For any other ready ammunition storage facility, or if Tables V4.E3.T5. and V4.E3.T6. are not applied for aircraft survivability, then ILD equivalent protection (3.5 psi [24 kPa]) will be provided to personnel within the maintenance HAS.

Table V4.E3.T1. Application of AE Separation Distances for Airfields and Heliports, Continued

h	For HD 1.1, use applicable intermagazine distance (IMD). For HD 1.2, apply footnote n. Protects against
	simultaneous detonation of AE on adjacent aircraft, but does not prevent serious damage to aircraft and possible
	propagation of detonation due to fragments, debris, or fire. A HAS arch or rear wall may be considered as a barricade for application of K6 [K_m 2.38].
i	Use Table V4.E3.T2. distances for mass-detonating items and applicable public traffic route distance (PTRD)
1	for nonmass-detonating items.
j	Use applicable ILD. Apply ILD per paragraph V4.E3.7.4. when the PES is a HAS.
k	Use applicable inhabited building distance (IBD). Apply IBD per paragraph V4.E3.7.4. when the PES is a
1	HAS.
1	Use applicable PTRD. Apply PTRD per paragraph V4.E3.7.4. when the PES is a HAS.
m	Use 18W ^{1/3} [7.14Q ^{1/3}] distancesFor HD 1.1, use unbarricaded ILD per Table V3.E3.T4. from side or rear of
	ECMs to taxiways; for HD 1.2, HD 1.3 or HD 1.4, no separation is required from side or rear of ECMs to
	taxiways. #Use PTRD from front of ECMs or any other storage locations to taxiways. and #Use PTRD from
	all storage locations to runways.
n	Within these areas of airfields and heliports exclusively used by the DoD Components, the separation of aircraft
	parking areas from combat aircraft parking areas and their ready AE storage facilities and AE cargo areas are
	considered to be a command function. At joint DoD/non-DoD use airfields and heliports, the combat aircraft
	parking areas and their ready AE storage facilities and AE cargo area shall be separated from non-DoD aircraft as specified in footnote o.
0	Use Table V4.E3.T2. distances for the DoD Components' aircraft parking areas. Use applicable IBD for
0	non-DoD entity aircraft parking areas; apply IBD per paragraph V4.E3.7.4. when the PES is a HAS.
р	Use applicable PTRD for locations in the open where passengers enplane and deplane; apply PTRD per
P	paragraph V4.E3.7.4. when the PES is a HAS. Use applicable IBD if a structure is included where passengers
	assemble, such as a passenger terminal building; apply IBD per paragraph V4.E3.7.4. when the PES is a HAS.
q	No distance required to recreational areas that are used exclusively for alert personnel manning the
	combat-loaded aircraft. Other recreational areas where people are in the open shall be at applicable PTRD;
	apply PTRD per paragraph V4.E3.7.4. when the PES is a HAS. When structures, including bleacher stands, are
	a part of such areas, applicable IBD shall be used; apply IBD per paragraph V4.E3.7.4. when the PES is a HAS.
r	Recreational areas, where people are in the open, shall be at applicable PTRDs. When structures, including
	bleacher stands are part of such areas, applicable IBDs shall be used.

Table V4.E3.T2. HD 1.1 QD for Military Aircraft Parking Areas

NEWQD	Distance for Specific Targets Indicated in Table V4.E3.T1. ^{a, b, c}
(lbs)	(ft)
[kg]	[m]
50	111
22.7	33.7
70	124
31.8	37.7
100	139
45.4	42.4
150	159
68.0	48.6
200	175
90.7	53.5
300	201
136.1	61.2
500	238
226.8	72.6
700	266
317.5	81.2
1,000	300
453.6	91.4
1,500	343
680.4	104.7
2,000	378
907.2	115.2
3,000	433
1,360.8	131.9
5,000	513
2,268.0	156.4
7,000	574
3,175.1	174.9
10,000	646
4,535.9	197.0
15,000	740
6,803.9	225.5
20,000	814
9,071.8	248.2
30,000	932
13,608	284.1
50,000	1,105
22,680	336.9

Table V4.E3.T2. HD 1.1 QD for Military Aircraft Parking Areas, Continued

	NEWQD	Distance for Specific Targets Indicated in Table V4.E3.T1. ^{a,b,c}						
	(lbs)	(ft)						
	[kg]	[m]						
	70,000	1,236						
	31,751	376.9						
	100,000	1,392						
	45,359	424.4						
	150,000	1,594						
	68,039	485.8						
	200,000	1,754						
	90,718	534.7						
	300,000	2,008						
	136,077	612.1						
	500,000	2,381						
	226,795	725.8						
a	English equations (EQNs) (D in ft, NEWQD	in lbs)						
	$D = 30*W^{1/3}$ with a minimum distance of 111	ft EQN V4.E3.T2-1						
	$NEWQD = D^3/27,000$ with a minimum NEW	QD of 50 lbs EQN V4.E3.T2-2						
	Metric EQNs (D in m, NEWQD in kg)							
	$D = 11.9*Q^{1/3}$ with a minimum distance of 33							
	$NEWQD = D^3/1,685.2$ with a minimum $NEWQD$ of 22.7 kg EQN V4.E3.T2-4							
b		HD 1.1 (see paragraph V3.E3.1.2. of Enclosure						
	3 of this Manual) do not apply to targets for v							
c		ments, barricades should be provided; however,						
	these distances shall not be reduced.							

V4.E3.7. HAS

V4.E3.7.1. General

V4.E3.7.1.1. All HASs, except Korean Theatre Air Base Vulnerability (TAB VEE) HAS fronts and Korean Flow-Through HAS fronts and rears, are structures capable of stopping primary fragments when doors are properly secured. HD 1.1 *and HD 1.2.3* parenthetical (xx) fragment distances do not apply except out the front of a Korean TAB VEE and out the front/rear of a Korean Flow-Through HAS.

V4.E3.7.1.2. The front, side, or rear sectors of a HAS as either a PES or an exposed site (ES) are illustrated in Figure V4.E3.F1.

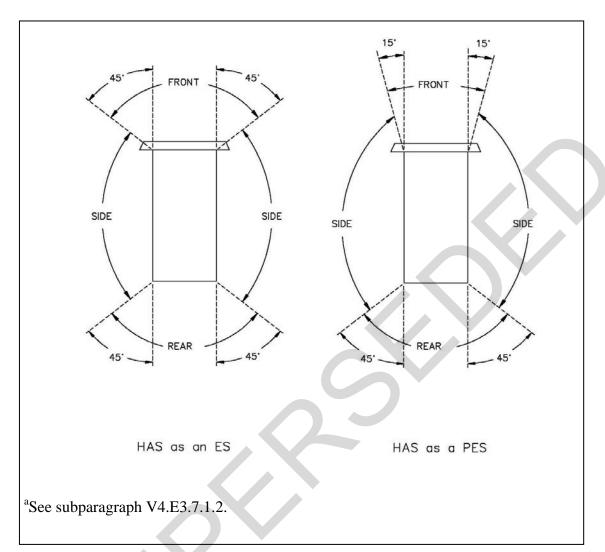


Figure V4.E3.F1. HAS Orientation Effects^a

V4.E3.7.2. <u>Allowable NEWQD</u>. First generation and Korean TAB VEE HASs are limited to a maximum NEWQD of 5,863 lbs [2,659.4 kg]. Second generation, third generation, and Korean flow-through HASs are limited to a maximum NEWQD of 11,000 lbs [4,989.5 kg]. Flow-Through HAS Pairs are limited to a maximum NEWQD of 4,800 lbs [2,177.2 kg] in each HAS. HAS Pairs with rear walls or with front and rear walls are limited to a maximum NEWQD of 2,390 lbs [1,084.1 kg] in each HAS. HAS Ready Service ECM and AGM are limited to a maximum NEWQD of 22,000 lbs [9,979 kg].

V4.E3.7.3. HAS Separation for IMD and Asset Preservation

V4.E3.7.3.1. HASs shall be separated according to Tables V4.E3.T3. and V4.E3.T4, which provides IMD (or equivalent) protection. For first, second, and third generation HASs, and Korean TAB VEE modified (with hardened front closure) HASs, these distances will also provide a high degree of protection against delayed propagation of explosion when HAS doors

- are properly secured. However, the exposed shelter may be damaged heavily and aircraft and AE therein may be rendered unserviceable. For Korean TAB VEE HAS front and Korean flow-through HAS front/rear (due to openings) at these distances there may be serious damage to aircraft and possible delayed propagation of detonation due to fragments, debris, or fire.
- V4.E3.7.3.2. HASs separated according to Tables V4.E3.T5. and V4.E3.T6. (and with HAS doors properly secured) shall be provided a higher degree of asset preservation (K30 or equivalent overpressure) than that provided in Tables V4.E3.T3. and V4.E3.T4. An explosion in one shelter or ready storage facility may destroy it and its contents, but aircraft within adjacent shelters will be undamaged provided the doors are closed. These aircraft may not be immediately accessible due to debris.
- V4.E3.7.3.3. Tables V4.E3.T3., V4.E3.T4., V4.E3.T5., and V4.E3.T6. criteria are based on first, second, and third generation HAS doors remaining closed, except for aircraft towing, fueling, servicing, run up, or taxi, and during integrated combat turnarounds or short periods when maintenance equipment or munitions are being moved into or out of shelters. If doors are left open for extended periods, apply the following criteria:
- V4.E3.7.3.3.1. For prevention of simultaneous detonation, apply default IMD to or from an open front. A HAS arch or rear wall may be considered as a barricade for application of K6 *to or from a "door open" HAS front*. No reduction from K11 is allowed between "door open" HAS front-to-front exposures.
- V4.E3.7.3.3.2. For aircraft survivability, apply Table V4.E3.T2. to or from an open front, and to the arch of a HAS with an open front; apply K25, with a minimum distance of 111 ft [33.8 m], to the rear of a HAS with an open front.

V4.E3.7.4. HAS Separation to Unhardened ESs

- V4.E3.7.4.1. Apply Table V4.E3.T7. for separation of unhardened ESs from third generation HASs, provided the NEWQD limitation of paragraph V4.E3.7.2. is met. Lesser distances may be permitted to hardened ESs that provide equivalent protection when approved by the DDESB.
- V4.E3.7.4.2. Provided the NEWQD limitations of paragraph V4.E3.7.2. are met, apply Table V4.E3.T7. for separation of unhardened ESs from second generation and Korean flow-through HASs:
 - V4.E3.7.4.2.1. To the front, sides, and rear of a second generation HAS.
- V4.E3.7.4.2.2. To the sides of a Korean flow-through HAS. For the front and rear, apply default QD criteria.
- V4.E3.7.4.3. Provided the NEWQD limitations of paragraph V4.E3.7.2. are met, apply Table V4.E3.T8. for separation of unhardened ESs from first generation and Korean TAB VEE HASs:

- V4.E3.7.4.3.1. To the front, sides, and rear of a first generation HAS.
- V4.E3.7.4.3.2. To the sides and rear of a Korean TAB VEE HAS. For the front, apply default QD criteria.
- V4.E3.7.4.4. Apply Table V4.E3.T7. or V4.E3.T8. for separation of unhardened ESs from HAS pairs, as appropriate, for the HAS pair design involved.
- V4.E3.7.4.5. First, second, and third generation and Korean TAB VEE HASs sited for HD 1.2, HD 1.3, or HD 1.4 explosives, *as shown in subparagraphs V4.E3.7.4.5.1. through V4.E3.7.4.5.5.*, do not generate a QD arc out the sides or rear. Korean flow-through HASs sited for HD 1.2, HD 1.3, or HD 1.4 explosives, *as shown in subparagraphs V4.E3.7.4.5.1. through V4.E3.7.4.5.5.*, do not generate a QD arc out the sides. For HAS pairs, apply the requirements for the HAS pair design involved. Default QD criteria apply out the front of all HASs, and out the front and rear of Korean flow-through HASs.
- V4.E3.7.4.5.1. HD 1.2.1, with a maximum credible event (MCE) less than 110 lbs [50 kg], and an NEWQD subject to the limitations in paragraph V4.E3.7.2.
 - V4.E3.7.4.5.2. Mission essential quantities of HD 1.2.2.
- V4.E3.7.4.5.3. HD 1.2.3, with a largest single round NEWQD less than 110 lbs [50 kg], and an NEWQD subject to the limitations in paragraph V4.E3.7.2.
 - V4.E3.7.4.5.4. Mission essential quantities of HD 1.3.
 - V4.E3.7.4.5.5. Mission essential quantities of HD 1.4.
- V4.E3.7.5. <u>Maintenance HASs</u>. A HAS used solely as a maintenance facility would normally be classified as a related facility and would require ILD separation from a supported PES. As an ES, a first, second, or third generation maintenance HAS will provide K30 equivalent protection at the reduced distances shown in Tables V4.E3.T5. and V4.E3.T6. with doors properly secured. If Tables V4.E3.T5. and V4.E3.T6. are not applied for aircraft survivability, then at a minimum, ILD equivalent protection (3.5 psi [24 kPa]) will be provided to personnel within the maintenance HAS.

<u>Table V4.E3.T3.</u> <u>Minimum Hazard Factor for HASs to Prevent</u> Simultaneous Detonation, Part 1^{a, b, c, d}

From →		1 st Ge	eneration	HAS	2 nd and	l 3 rd Gen HAS	eration	Kor	ean TAI HAS ^e	3 VEE
10 🗸		S	R	F	S	R	F	S	R	F
	S	2	2	2.75	2	2	2.75	2	2	4.5
	5	0.79	0.79	1.09	0.79	0.79	1.09	0.79	0.79	1.79
1 st Generation	R	2	2	2.75	2	2	2.75	2	2	4.5
HAS	K	0.79	0.79	1.09	0.79	0.79	1.09	0.79	0.79	1.79
	F	6	4.5	8	6	4.5	9	6	4.5	11
	Г	2.38	1.79	3.17	2.38	1.79	3.57	2.38	1.79	4.36
	S	2	2	2.75	2	2	2.75	2	2	4.5
2 nd and 3 rd	. S	0.79	0.79	1.09	0.79	0.79	1.09	0.79	0.79	1.79
Generation	R	2	2	2.75	2	2	2.75	2	2	4.5
HAS	K	0.79	0.79	1.09	0.79	0.79	1.09	0.79	0.79	1.79
IIAS	F	4.5	2.75	5	4.5	2.75	6	4.5	2.75	11
	Г	1.79	1.09	1.98	1.79	1.09	2.38	1.79	1.09	4.36
	S	2	2	2.75	2	2	2.75	2	2	4.5
Korean		0.79	0.79	1.09	0.79	0.79	1.09	0.79	0.79	1.79
TAB VEE	R	2	2	2.75	2	2	2.75	2	2	4.5
HAS ^e		0.79	0.79	1.09	0.79	0.79	1.09	0.79	0.79	1.79
IIAS	F	6	6	11	6	6	11	6	6	11
	1	2.38	2.38	4.36	2.38	2.38	4.36	2.38	2.38	4.36
Korean	S	2	2	2.75	2	2	2.75	2	2	4.5
Flow-Through		0.79	0.79	1.09	0.79	0.79	1.09	0.79	0.79	1.79
HAS	F/R	6	6	11	6	6	11	6	6	11
IIAS	171	2.38	2.38	4.36	2.38	2.38	4.36	2.38	2.38	4.36
	S	2	2	2.75	2	2	2.75	2	2	6
		0.79	0.79	1.09	0.79	0.79	1.09	0.79	0.79	2.38
	R	2	2	2.75	2	2	2.75	2	2	6
HAS Ready	K	0.79	0.79	1.09	0.79	0.79	1.09	0.79	0.79	2.38
Service ECM	FB	2.75	2.75	5	2.75	2.75	6	2.75	2.75	6
	1.0	1.09	1.09	1.98	1.09	1.09	2.38	1.09	1.09	2.38
	FU	6	4.5	8	6	4.5	9	6	4.5	11
	1.0	2.38	1.79	3.17	2.38	1.79	3.57	2.38	1.79	4.36
	В	2.75	2.75	6	2.75	2.75	6	6	6	6
HAS Ready	ъ	1.09	1.09	2.38	1.09	1.09	2.38	2.38	2.38	2.38
Service AGM	U	11	11	11	11	11	11	11	11	11
		4.36	4.36	4.36	4.36	4.36	4.36	4.36	4.36	4.36

a Separations are based on first, second, and third generation HAS doors remaining closed, except for aircraft towing, fueling, servicing, run up, or taxi, and during integrated combat turnarounds or short periods when maintenance equipment or munitions are being moved into or out of shelters. If doors are left open for extended periods, apply default IMD to or from an open front. A HAS arch or rear wall may be considered as a barricade for application of K6 [K_m 2.38] *to or from a "door open" HAS front*. No reduction from K11 is allowed between "door open" HAS front-to-front exposures.

<u>Table V4.E3.T3</u>. <u>Minimum Hazard Factor for HASs to Prevent</u> Simultaneous Detonation, Part 1, a, b, c, d Continued

- b First generation and Korean TAB VEE HASs are limited to a maximum NEWQD of 5,863 lbs [2,659.4 kg]. Second generation, third generation, and Korean flow-through HASs are limited to a maximum NEWQD of 11,000 lbs [4,989.5 kg]. HAS ready service ECMs and AGMs are limited to a maximum NEWQD of 22,000 lbs [9,979 kg].
- c Flow-through HAS pairs are limited to a maximum NEWQD of 4,800 lbs [2,177.2 kg] in each HAS. For this NEWQD, IMD equivalent protection is provided between each HAS in a HAS pair. IMD equivalent protection between a HAS pair and adjacent HASs and HAS ready service ECMs and AGMs shall be in accordance with (IAW) this table or Table V4.E3.T4. for the HAS designs involved.
- d HAS pairs with rear walls or with front and rear walls are limited to a maximum NEWQD of 2,390 lbs [1,084.1 kg] in each HAS. For this NEWQD, IMD equivalent protection is provided between each HAS in a HAS pair. IMD equivalent protection between a HAS pair and adjacent HASs and HAS ready service ECMs and AGMs shall be IAW this table or Table V4.E3.T4. for the HAS designs involved.
- e A Korean TAB VEE HAS that has been modified to incorporate the hardened front closure of the first generation TAB VEE or TAB VEE modified HAS may be treated as a first generation HAS, provided the doors remain closed except for aircraft towing, fueling, servicing, run up, or taxi, and during integrated combat turnarounds or short periods when maintenance equipment or munitions are being moved into or out of the shelter.

 $\frac{\text{Table V4.E3.T4. } \underline{\text{Minimum Hazard Factor for HASs to Prevent}}{\underline{\text{Simultaneous Detonation, Part 2}^{a, b, c, d}}$

From →		Korear Throug		HAS Ready Service ECM				HAS Ready Service AGM	
10 ▼		S	F/R	S	R	FB	FU	В	U
	a	2	4.5	2^{f}	2^{f}	2.75	2.75	2.75	2.75
	S	0.79	1.79	$0.79^{\rm f}$	$0.79^{\rm f}$	1.09	1.09	1.09	1.09
1 st Generation	D	2	4.5	2^{f}	2^{f}	2.75	2.75	2.75	2.75
HAS	R	0.79	1.79	$0.79^{\rm f}$	$0.79^{\rm f}$	1.09	1.09	1.09	1.09
	Б	6	11	2^{f}	2.75	6	9	6	9
	F	2.38	4.36	$0.79^{\rm f}$	1.09	2.38	3.57	2.38	3.57
	C	2	4.5	2^{f}	2^{f}	2.75	2.75	2.75	2.75
2 nd and 3 rd	S	0.79	1.79	$0.79^{\rm f}$	$0.79^{\rm f}$	1.09	1.09	1.09	1.09
Generation	R	2	4.5	2^{f}	2^{f}	2.75	2.75	2.75	2.75
HAS	K	0.79	1.79	$0.79^{\rm f}$	$0.79^{\rm f}$	1.09	1.09	1.09	1.09
паз	F	4.5	11	2^{f}	2 ^f	2.75	2.75	2.75	2.75
	F	1.79	4.36	$0.79^{\rm f}$	$0.79^{\rm f}$	1.09	1.09	1.09	1.09
	C	2	4.5	2^{f}	2^{f}	2.75	2.75	2.75	2.75
V	S	0.79	1.79	$0.79^{\rm f}$	$0.79^{\rm f}$	1.09	1.09	1.09	1.09
Korean TAB VEE	R	2	4.5	2^{f}	2^{f}	2.75	2.75	2.75	2.75
HAS e		0.79	1.79	$0.79^{\rm f}$	$0.79^{\rm f}$	1.09	1.09	1.09	1.09
IIAS	F	6	11	6	6	6	11	6	11
		2.38	4.36	2.38	2.38	2.38	4.36	2.38	4.36
Korean	S	2	4.5	$2^{\rm f}$	≥ 2 ^f	2.75	2.75	2.75	2.75
Flow-Through	ာ	0.79	1.79	$0.79^{\rm f}$	$0.79^{\rm f}$	1.09	1.09	1.09	1.09
HAS	F/R	6	11	6	6	6	11	6	11
IIAS	171	2.38	4.36	2.38	2.38	2.38	4.36	2.38	4.36
	S	2	6						
	3	0.79	2.38						
	R	2	6						
HAS Ready	K	0.79	2.38						
Service ECM	FB	2.75	6						
	TD	1.09	2.38						
	FU	6	11		S	ee Table \	V3.E3.T6.		
	1.0	2.38	4.36						
	В	6	6						
HAS Ready	ע	2.38	2.38						
Service AGM	U	11	11			Ţ			
		4.36	4.36			▼			

Separations are based on first, second, and third generation HAS doors remaining closed, except for aircraft towing, fueling, servicing, run up, or taxi, and during integrated combat turnarounds or short periods when maintenance equipment or munitions are being moved into or out of shelters. If doors are left open for extended periods, apply default IMD to or from an open front. A HAS arch or rear wall may be considered as a barricade for application of K6 [K_m 2.38] *to or from a "door open" HAS front*. No reduction from K11 is allowed between "door open" HAS front-to-front exposures.

EQN V4.E3.T4-2

<u>Table V4.E3.T4.</u> <u>Minimum Hazard Factor for HASs to Prevent Simultaneous Detonation, Part 2, a, b, c, d</u> Continued

b	First generation and Korean TAB VEE HASs are limited to a maximum NEWQD of 5,863 lbs [2,659.4 kg].								
	Second generation, third generation, and Korean flow-through HASs are limited to a maximum NEWQD of								
	11,000 lbs [4,989.5 kg]. HAS ready service ECMs and AGMs are limited to a maximum NEWQD of 22,000								
	lbs [9,979 kg].								
c	Flow-through HAS pairs are limited to a maximum NEWQD of 4,800 lbs [2,177.2 kg] in each HAS. For this								
	NEWQD, IMD equivalent protection is provided between each HAS in a HAS pair. IMD equivalent								
	protection between a HAS pair and adjacent HASs and HAS ready service ECMs and AGMs shall be IAW								
	this table or Table V4.E3.T3. for the HAS designs involved.								
d	HAS pairs with rear walls or with front and rear walls are limited to a maximum NEWQD of 2,390 lbs								
	[1,084.1 kg] in each HAS. For this NEWQD, IMD equivalent protection is provided between each HAS in a								
	HAS pair. IMD equivalent protection between a HAS pair and adjacent HASs and HAS ready service ECMs								
	and AGMs shall be IAW this table or Table V4.E3.T3. for the HAS designs involved.								
e	A Korean TAB VEE HAS that has been modified to incorporate the hardened front closure of the first								
	generation TAB VEE or TAB VEE modified HAS may be treated as a first generation HAS, <i>provided the</i>								
	doors remain closed except for aircraft towing, fueling, servicing, run up, or taxi, and during integrated								
	combat turnarounds or short periods when maintenance equipment or munitions are being moved into or out								
	of the shelter.								
f	If the ECM loading density is ≤ 1.25 lbs/cubic feet (ft ³) [20 kg/cubic meter (m ³)], use:								
	English EQN (W in lbs, d in ft)								
	$d = 1.25*W^{1/3}$ EQN V4.E3.T4-1								

 $\frac{Metric EQN (Q in kg, d in m)}{d = 0.5*Q^{1/3}}$

Table V4.E3.T5. Minimum Hazard Factor for HASs for Asset Preservation, Part 1^{a, b, c}

From →		1 st /2 nd /	3 rd Gene HAS	ration	Korean TAB VEEHAS ^d		Korean Flow- Through HAS		HAS Ready Service ECM				
		S	R	F	S	R	F	S	F/R	S	R	FB	FU
	a	9	6	9	9	6	11	9	11	2.75	2.75	8	8
	S	3.57	2.38	3.57	3.57	2.38	4.36	3.57	4.36	1.09	1.09	3.17	3.17
1 st Generation	ъ	8	5	8	8	5	11	8	11	2.75	2.75	8	8
HAS	R	3.17	1.98	3.17	3.17	1.98	4.36	3.17	4.36	1.09	1.09	3.17	3.17
	Г	18	18	18	18	18	24	18	24	11	9	18	18
	F	7.14	7.14	7.14	7.14	7.14	9.52	7.14	9.52	4.36	3.57	7.14	7.14
	C	9	6	9	9	6	11	9	11	2.75	2.75	8	8
2 nd and 3 rd	S	3.57	2.38	3.57	3.57	2.38	4.36	3.57	4.36	1.09	1.09	3.17	3.17
	D	8	5	8	8	5	11	8	11	2.75	2.75	8	8
Generation HAS	R	3.17	1.98	3.17	3.17	1.98	4.36	3.17	4.36	1.09	1.09	3.17	3.17
паз	Е	11	9	18	11	9	18	11	18	2.75	2.75	8	8
	F	4.36	3.57	7.14	4.36	3.57	7.14	4.36	7.14	1.09	1.09	3.17	3.17
	S	30	24	24	30	24	30	30	30	30	24	30	30
17	3	11.9	9.52	9.52	11.9	9.52	11.9	11.9	11.9	11.9	9.52	11.9	11.9
Korean TAB VEE	R	30	24	24	30	24	30	30	30	30	24	30	30
HAS d	R	11.9	9.52	9.52	11.9	9.52	11.9	11.9	11.9	11.9	9.52	11.9	11.9
IIAS	F	30	24	24	30	24	30	30	30	30	24	30	30
	Г	11.9	9.52	9.52	11.9	9.52	11.9	11.9	11.9	11.9	9.52	11.9	11.9
17	S	30	24	24	30	24	30	30	30	30	24	30	30
Korean Flow-Through	2	11.9	9.52	9.52	11.9	9.52	11.9	11.9	11.9	11.9	9.52	11.9	11.9
HAS	F/R	30	24	24	30	24	30	30	30	30	24	30	30
IIAS	171	11.9	9.52	9.52	11.9	9.52	11.9	11.9	11.9	11.9	9.52	11.9	11.9
	S	9	8	9	9	8	. 11	9	11	8	8	8	8
1st Generation	ა	3.57	3.17	3.57	3.57	3.17	4.36	3.57	4.36	3.17	3.17	3.17	3.17
Maintenance	R	8	8	8	8	8	11	8	11	8	8	8	8
HAS ^e	IX	3.17	3.17	3.17	3.17	3.17	4.36	3.17	4.36	3.17	3.17	3.17	3.17
	F	18	18	18	18	18	24	18	24	11	9	18	18
	1.	7.14	7.14	7.14	7.14	7.14	9.52	7.14	9.52	4.36	3.57	7.14	7.14
	S	9	8	9	9	8	11	9	11	8	8	8	8
2nd and 3rd		3.57	3.17	3.57	3.57	3.17	4.36	3.57	4.36	3.17	3.17	3.17	3.17
Generation	R	8	8	8	8	8	11	8	11	8	8	8	8
Maintenance	IV.	3.17	3.17	3.17	3.17	3.17	4.36	3.17	4.36	3.17	3.17	3.17	3.17
HAS ^e	F	11	9	18	11	9	18	11	18	8	8	8	8
	,	4.36	3.57	7.14	4.36	3.57	7.14	4.36	7.14	3.17	3.17	3.17	3.17

a Separations are based on first, second, and third generation HAS doors remaining closed, except for aircraft towing, fueling, servicing, run up, or taxi, and during integrated combat turnarounds or short periods when maintenance equipment or munitions are being moved into or out of shelters. If doors are left open for extended periods, apply Table V4.E3.T2. to or from an open front, and to the arch of a HAS with an open front; apply K25, with a minimum distance of 111 ft [33.8 m], to the rear of a HAS with an open front.

b First generation and Korean TAB VEE HASs are limited to a maximum NEWQD of 5,863 lbs [2,659.4 kg]. Second generation, third generation, and Korean flow-through HASs are limited to a maximum NEWQD of 11,000 lbs [4,989.5 kg]. HAS Ready Service ECMs used to support daily loading are limited to a maximum NEWQD of 22,000 lbs [9,979 kg] and a loading density of not more than 1.25 lbs/ft³ [20 kg/m³]. HAS ready service AGMs are limited to a maximum NEWQD of 22,000 lbs [9,979 kg].

Asset preservation is not provided between each HAS in a HAS pair. Flow-through HAS pairs are limited to a maximum NEWQD of 4,800 lbs [2,177.2 kg] in each HAS. HAS Pairs with rear walls or with front and rear walls are limited to a maximum NEWQD of 2,390 lbs [1,084.1 kg] in each HAS. Asset preservation distances between a HAS pair and adjacent HASs and HAS ready service ECMs and AGMs shall be IAW this table or Table V4.E3.T6. for the HAS designs involved.

<u>Table V4.E3.T5</u>. <u>Minimum Hazard Factor for HASs for Asset Preservation,</u> <u>Part 1</u>, a, b, c Continued

- d A Korean TAB VEE HAS that has been modified to incorporate the hardened front closure of the first generation TAB VEE or TAB VEE Modified HAS may be treated as a first generation HAS, provided the doors remain closed except for aircraft towing, fueling, servicing, run up, or taxi, and during integrated combat turnarounds or short periods when maintenance equipment or munitions are being moved into or out of the shelter.
- e These distances reflect K30 [K_m 11.9] equivalent protection (when doors are closed) for the aircraft. If this table or Table V4.E3.T6. is not applied for aircraft survivability, then ILD equivalent protection (3.5 psi [24 kPa]) must be provided to personnel.

Table V4.E3.T6. Minimum Hazard Factor for HASs for Asset Preservation, Part 2^{a, b, c}

From →			Ready e AGM		Storage A	Storag AC	e Area GM		
To ↓		В	U	S	R	FB	FU	В	U
	C	8	8	5	5	8	8	8	8
	S	3.17	3.17	1.98	1.98	3.17	3.17	3.17	3.17
1 st Generation	R	8	8	5	5	8	8	8	8
HAS	K	3.17	3.17	1.98	1.98	3.17	3.17	3.17	3.17
	F	18	18	18	18	18	18	18	18
	Г	7.14	7.14	7.14	7.14	7.14	7.14	7.14	7.14
	S	8	8	5	5	8	8	8	8
2 nd and 3 rd	3	3.17	3.17	1.98	1.98	3.17	3.17	3.17	3.17
Generation	R	8	8	5	5	8	8	8	8
HAS	K	3.17	3.17	1.98	1.98	3.17	3.17	3.17	3.17
паз	F	8	8	5	5	8	8	8	8
	Г	3.17	3.17	1.98	1.98	3.17	3.17	3.17	3.17
	S	30	30	30	24	30	30	30	30
V		11.9	11.9	11.9	9.52	11.9	11.9	11.9	11.9
Korean TAB VEE	R	30	30	30	24	30	30	30	30
HAS d		11.9	11.9	11.9	9.52	11.9	11.9	11.9	11.9
паз	F	30	30	30	24	30	30	30	30
		11.9	11.9	11.9	9.52	11.9	11.9	11.9	11.9
17	S	30	30	30	24	30	30	30	30
Korean	3	11.9	11.9	11.9	9.52	11.9	11.9	11.9	11.9
Flow-Through HAS	F/R	30	30	30	24	30	30	30	30
паз	F/K	11.9	11.9	11.9	9.52	11.9	11.9	11.9	11.9
	C	8	8	5	5	8	8	8	8
1	S	3.17	3.17	1.98	1.98	3.17	3.17	3.17	3.17
1st Generation	D	8	8	5	5	8	8	8	8
Maintenance HAS ^e	R	3.17	3.17	1.98	1.98	3.17	3.17	3.17	3.17
паз		18	18	18	18	18	18	18	18
	F	7.14	7.14	7.14	7.14	7.14	7.14	7.14	7.14
	0	8	8	5	5	8	8	8	8
0 1 10 1	S	3.17	3.17	1.98	1.98	3.17	3.17	3.17	3.17
2nd and 3rd	D	8	8	5	5	8	8	8	8
Generation	R	3.17	3.17	1.98	1.98	3.17	3.17	3.17	3.17
HASe	Г	8	8	5	5	8	8	8	8
	F	3.17	3.17	1.98	1.98	3.17	3.17	3.17	3.17

a Separations are based on first, second, and third generation HAS doors remaining closed, except for aircraft towing, fueling, servicing, run up, or taxi, and during integrated combat turnarounds or short periods when maintenance equipment or munitions are being moved into or out of shelters. If doors are left open for extended periods, apply Table V4.E3.T2. to or from an open front, and to the arch of a HAS with an open front; apply K25, with a minimum distance of 111 ft [33.8 m], to the rear of a HAS with an open front.

<u>Table V4.E3.T6.</u> <u>Minimum Hazard Factor for HASs for Asset Preservation,</u> <u>Part 2</u>, a, b, c Continued

- b First generation and Korean TAB VEE HASs are limited to a maximum NEWQD of 5,863 lbs [2,659.4 kg]. Second generation, third generation, and Korean flow-through HASs are limited to a maximum NEWQD of 11,000 lbs [4,989.5 kg]. HAS ready service ECMs used to support daily loading are limited to a maximum NEWQD of 22,000 lbs [9,979 kg] and a loading density of not more than 1.25 lbs/ft³ [20 kg/m³]. HAS Ready Service AGMs are limited to a maximum NEWQD of 22,000 lbs [9,979 kg].
- c Asset preservation is not provided between each HAS in a HAS Pair. flow-through HAS pairs are limited to a maximum NEWQD of 4,800 lbs [2,177.2 kg] in each HAS. HAS pairs with rear walls or with front and rear walls are limited to a maximum NEWQD of 2,390 lbs [1,084.1 kg] in each HAS. Asset preservation distances between a HAS pair and adjacent HASs and HAS Ready Service ECMs and AGMs shall be IAW this table or Table V4.E3.T5. for the HAS designs involved.
- d A Korean TAB VEE HAS that has been modified to incorporate the hardened front closure of the first generation TAB VEE or TAB VEE modified HAS may be treated as a first generation HAS, provided the doors remain closed except for aircraft towing, fueling, servicing, run up, or taxi, and during integrated combat turnarounds or short periods when maintenance equipment or munitions are being moved into or out of the shelter.
- e These distances reflect K30 [K_m 11.9] equivalent protection (when doors are closed) for the aircraft. If this table or Table V4.E3.T5. is not applied for aircraft survivability, then ILD equivalent protection (3.5 psi [24 kPa]) must be provided to personnel.

Table V4.E3.T7. QD from a Third Generation HAS PES to an Unhardened ESa, b, c, d

NEWQD	Front	Sides	Rear
(lbs)	(ft)	(ft)	(ft)
[kg]	[m]	[m]	[m]
≤ 5.0 ^e	50	50	50
$\leq 2.3^e$	15.2	15.2	15.2
$5 < \text{NEWQD} \le 500$	230	50	50
$2.3 < NEWQD \le 226.8$	70.1	15.2	15.2
$500 < NEWQD \le 1,100$	230	394	164
$226.8 < NEWQD \le 498.9$	70.1	120.1	50
$1,100 < \text{NEWQD} \le 11,000^{\text{f}}$	K50	K62	K40
$498.9 < NEWQD \le 4,989.5^f$	K _m 19.84	$K_m 24.60$	K _m 15.86

- a This table may be applied to the front, sides, and rear of a second generation HAS, and to the sides of a Korean flow-through HAS, as allowed per subparagraph V4.E3.7.4.2.; it may be applied to HAS pairs as allowed per subparagraph V4.E3.7.4.4.
- b Separation distances are based on shelter doors remaining closed, except for aircraft towing, fueling, servicing, run-up, or taxiing and during integrated combat turnarounds or short periods when maintenance equipment or munitions are being moved into or out of the shelter. Where doors are left open for extended periods, normal combat aircraft parking area criteria of Table V4.E3.T1. apply from the front.
- c Separate AE from the HAS walls by a distance sufficient to prevent breaching. For less than 1,100 lbs [498.9 kg] NEWQD, a 3-ft [0.91 m] separation from the wall is sufficient.
- d These QD criteria apply to IBD, PTRD, and ILD exposures for quantities ≤ 1,100 lbs [498.9 kg] NEWQD.
- e The 50-ft [15.2 m] distance shown is not for QD purposes, but represents a minimum fire separation distance.
- For quantities > 1,100 to 11,000 lbs [498.9 to 4,989.5 kg] NEWQD, these QD only apply to IBD exposures. Use 50 percent of the IBD criteria for PTRD exposures with a 300-ft [91.4 m] minimum distance out the front or rear or a 394-ft [120.1 m] minimum distance off the sides. Use 35 percent of the IBD criteria for intraline exposures with a 300-ft [91.4 m] minimum distance out the front and rear or a 394-ft [120.1 m] minimum distance off the sides.

Table V4.E3.T8. QD from a First Generation HAS PES to an Unhardened ESa, b, c, d

NEWQD	Front	Sides	Rear
(lbs)	(ft)	(ft)	(ft)
[kg]	[m]	[m]	[m]
≤ 2.63 ^e	50	50	50
$\leq 1.19^{e}$	15.2	15.2	15.2
$2.63 < NEWQD \le 263.8$	230	50	50
1.19 < NEWQD ≤ 119.6	70.1	15.2	15.2
$263.8 < NEWQD \le 586.3$	230	394	164
$119.6 < NEWQD \le 265.9$	70.1	120.1	50
$586.3 < NEWQD \le 5,863^{f}$	K50	K62	K40
$265.9 < NEWQD \le 2,659.4^f$	$K_m 19.84$	$K_m 24.60$	K_m 15.86

- a This table may be applied to the front, sides, and rear of a first generation HAS, and to the sides and rear of a Korean TAB VEE HAS, as allowed per subparagraph V4.E3.7.4.3.; it may be applied to HAS pairs as allowed per subparagraph V4.E3.7.4.4.
- b Separation distances are based on shelter doors remaining closed, except for aircraft towing, fueling, servicing, run-up, or taxiing and during integrated combat turnarounds or short periods when maintenance equipment or munitions are being moved into or out of the shelter. Where doors are left open for extended periods, normal combat aircraft parking area criteria of Table V4.E3.T1. apply from the front.
- c Separate AE from the HAS walls by a distance sufficient to prevent breaching. For less than 1,100 lbs [498.9 kg] NEWQD, a 3-ft [0.91 m] separation from the wall is sufficient.
- d These QD criteria apply to IBD, PTRD, and ILD exposures for quantities ≤ 586.3 lbs [265.9 kg] NEWQD.
- e The 50-ft [15.2 m] distance shown is not for QD purposes, but represents a minimum fire separation distance.
- For quantities > 586.3 to 5,863 lbs [265.9 to 2,659.4 kg] NEWQD, these QD only apply to IBD exposures. Use 50 percent of the IBD criteria for PTRD exposures with a 300-ft [91.4 m] minimum distance out the front or rear or a 394-ft [120.1 m] minimum distance off the sides. Use 35 percent of the IBD criteria for intraline exposures with a 300-ft [91.4 m] minimum distance out the front and rear or a 394-ft [120.1 m] minimum distance off the sides.

- V4.E3.8. <u>HELICOPTER LANDING AREAS FOR AE OPERATIONS</u>. Helicopter landing areas for loading and unloading AE within storage sites and quick reaction alert sites shall be considered AGMs and may be sited at IMD based only upon the NEWQD carried by the helicopter. Such helicopter landing areas shall meet the following requirements:
 - V4.E3.8.1. Flight clearance criteria are met.
 - V4.E3.8.2. Landing and takeoff approaches shall not be over any AE facilities.
 - V4.E3.8.3. Helicopter operations are to be limited to AE support of the facilities concerned.
 - V4.E3.8.4. Carrying of passengers is not permitted.
- V4.E3.8.5. During helicopter takeoff, landing, or loading or unloading, AE operations shall not be conducted at any PES located within IBD of the helicopter landing area. During landing or takeoff, PES doors shall be closed.
 - V4.E3.8.6. Safety precautions normal to other modes of transportation are to be observed.

ENCLOSURE 4

PIERS AND WHARFS

- V4.E4.1. <u>SCOPE AND APPLICATION</u>. QDs herein are for HD 1.1 AE. If only AE of other HDs are involved, the applicable QD shall be applied. This enclosure:
 - V4.E4.1.1. Applies to:
 - V4.E4.1.1.1. Ship and barge units, hereafter referred to as ships.
- V4.E4.1.1.2. Piers, wharfs, and associated facilities where AE may be handled or may be present in ships' holds or conveyances.
 - V4.E4.1.1.3. Loading, off-loading, stowing, and shifting of AE from ships' magazines.
 - V4.E4.1.2. Does not apply to (i.e., no QD is required for):
- V4.E4.1.2.1. AE in static storage in ships' magazines and intended for the service of shipboard armament or aircraft, provided the Secretary of the Military Department concerned formally accepts any explosives risk associated with such storage.
- V4.E4.1.2.2. Handling \leq 300 lbs [136.1 kg] net explosive weight (NEW) of combined HD 1.3 and HD 1.4 AE that are necessary for ship security and safety at sea.

V4.E4.2. DETERMINING THE QUANTITY OF EXPLOSIVES IN A SHIP

- V4.E4.2.1. The NEWQD on board a ship shall be determined per section V1.E7.2.
- V4.E4.2.2. When ships are separated by $11W^{1/3}$ [4.36Q^{1/3}] distances or greater, QD shall be based individually on the quantity of each ship. Lesser separation distances require that the AE in all ships be totaled.

V4.E4.3. MEASUREMENT OF SEPARATION DISTANCES

V4.E4.3.1. Moored Ships

- V4.E4.3.1.1. Measurement of separation distances between ships or barges shall be from the nearest point of one ship's magazine (i.e., the PES) or the barge:
 - V4.E4.3.1.1.1. For IMD, to the nearest point of another ship's magazine or a barge.
 - V4.E4.3.1.1.2. For IBD and PTRD, to the nearest point of another ship or a barge.

- V4.E4.3.1.2. Measurement of separation distances between ships or barges and shore ESs shall be from the nearest point of a ship's magazine or the barge to the nearest point of the ES.
- V4.E4.3.2. <u>Pier Operations</u>. Measurement of separation distances from piers to surrounding facilities shall be from the nearest point that AE will be handled to the nearest point of an ES. Movement of railcars or trucks passing through the clear space between ships at a pier or between piers is considered an operational risk. It is generally impracticable to separate berths at a single pier by enough distance to prevent mass detonation of HD 1.1. To the extent operationally feasible, the number of such exposures and total time required should be reduced to the maximum extent practicable through scheduling.
- V4.E4.3.3. <u>Anchorages</u>. Measurements from anchorages generally shall be from the boundary of the area designated for the explosives anchorage. The explosives anchorage for a single ship is a circle, the radius of which is the distance from the mooring buoy or a ship's anchor to the stern of the ship or of the AE lighters alongside when riding to the full scope of the chain. For an explosives anchorage, the separation distance to an ES will depend upon whether any ships are separated properly (see section V4.E4.2.2.).

V4.E4.4. SITING CRITERIA AND APPLICATION OF QD

V4.E4.4.1. Maritime Pre-positioning Ships (MPSs)

- V4.E4.4.1.1. Reduced QD criteria may be applied to those MPSs that contain up to 1,300,000 lbs [589,667 kg] NEWQD of AE stored in standard International Standardization Organization (ISO) shipping containers.
- V4.E4.4.1.2. IBD and PTRD for MPSs can be determined using K = 40.85 [16.21] with a 3,700-ft [1,128-m] minimum fragment distance for IBD and K = 24.01 [9.52] with a 2,220-ft [677-m] minimum fragment distance for PTRD for MPS loads where no more than 52 percent of the NEWQD is HD 1.1. When the percentage of HD 1.1 is:
- V4.E4.4.1.2.1. Between 52 and 65 percent, use the IBD and PTRD columns of Table V4.E4.T49.
- V4.E4.4.1.2.2. Above 65 percent, use the Other PES columns of Table V3.E3.T1. with a 3,700-ft [1,128-m] minimum fragment distance for IBD and a 2,220-ft [677-m] minimum fragment distance for PTRD.
- V4.E4.4.1.3. The QD between applicable MPS piers/anchorages and non-explosives loading piers/anchorages can be determined using K = 32 [12.69] with a 3,500-ft [1,067-m] minimum fragment distance for MPS loads, where no more than 52 percent of the total NEWQD is HD 1.1. (An exception for non-explosive MPSs is provided in subparagraph V4.E4.4.8.1.) When the percentage of HD 1.1 is:

V4.E4.4.1.3.1. Between 52 and 65 percent, use the ship-to-ship column in Table V4.E4.T19.

V4.E4.4.1.3.2. Above 65 percent, use $K = 40 \, [15.87]$ with a minimum fragment distance of 3,500 ft [1,067 m].

Table V4.E4.T19. Variation of MPS QD Factors with Loadout

	IBD ^a	PTRD ^b	Ship-to-Ship ^c						
Percentage of HD 1.1	$(ft/1b^{1/3})$	$(ft/1b^{1/3})$	$(ft/1b^{1/3})$						
	$[m/kg^{1/3}]$	$[m/kg^{1/3}]$	$[m/kg^{1/3}]$						
up to 52	40.85	24.01	32.00						
up to 32	16.21	9.52	12.69						
53	40.97	24.08	32.10						
33	16.25	9.55	12.73						
54	41.10	24.16	32.19						
34	16.30	9.58	12.77						
55	41.22	24.23	32.29						
33	16.35	9.61	12.81						
56	41.35	24.30	32.39						
30	16.40	9.64	12.85						
57	41.47	24.37	32.48						
37	16.45	9.67	12.88						
58	41.59								
36	16.50	9.70	12.92						
59	41.71 24.52		32.67						
39	16.55	9.73	12.96						
60	41.83	24.59	32.77						
00	16.59	9.75	13.00						
61	41.95	24.66	32.86						
01	16.64	9.78	13.04						
62	42.07	24.73	32.95						
02	16.69	9.81	13.07						
63	42.19	24.80	33.05						
03	16.74	9.84	13.11						
64	42.30	24.86	33.14						
04	16.78	9.86	13.15						
65	42.42	24.93	33.23						
03	16.83 9.89		13.18						
	a With a minimum fragment distance of 3,700 ft [1,128 m].								
b With a minimum fragment di	· · · · · · · · · · · · · · · · · · ·								
c With a minimum fragment di	stance of 3,500 ft [1,067	m].							

- V4.E4.4.2. <u>Scuttling Site</u>. A properly located scuttling site will, when feasible, be provided for positioning a ship for its flooding or sinking in the event it catches fire and must be moved to avert damage to other ships or piers. The location of a scuttling site shall depend on the greatest NEWQD that may be in a single ship *to be scuttled* at any one time. (<u>Table V3.E3.T1.Figure V4.E4.F2</u>. provides the applicable QD.) Additional considerations for the scuttling site include:
- V4.E4.4.2.1. The site should have sufficient maneuvering room and depth to permit sinking the largest vessel that may be handled at the installation so that the holds will be flooded completely at low tide.
- V4.E4.4.2.2. The scuttling site should provide the best available protection to other ships, piers, and shore installations in the event of a mass explosion.

V4.E4.4.3. Explosives Anchorages

- V4.E4.4.3.1. <u>Separation of Explosives Anchorages from Main Ship Channels</u>. Explosives anchorage shall be separated from the main ship channel and from normally traversed routes of ships entering or leaving the harbor by the following distances (occasional watercraft passing through the arcs, while outside both the main ship channel and normally traversed routes of ships entering and leaving the harbor, are not subject to QD requirements):
- V4.E4.4.3.1.1. The PTRD from "Other PES" column of Table V3.E3.T1 (*regardless* of traffic density).
- V4.E4.4.3.1.2. The turning circles and stopping distances of other ships passing the anchorage but not less than 3,000 ft [914.4 m].
- V4.E4.4.3.2. <u>Separation of Ships at Explosives Anchorages</u>. When explosives anchorages are used for both loading and unloading ships and for mooring loaded ships, they shall be separated as follows:
- V4.E4.4.3.2.1. Loaded ships shall be separated one from another by $18W^{1/3}$ [7.14Q^{1/3}].
- V4.E4.4.3.2.2. Loading and unloading ships shall be separated one from another by $11W^{1/3}$ [4.36Q^{1/3}] and, when possible, by $18W^{1/3}$ [7.14Q^{1/3}].
- V4.E4.4.3.2.3. Loaded ships shall be separated from ships loading and unloading by $40W^{1/3}$ [15.87Q^{1/3}].
- V4.E4.4.3.3. <u>Separation of Explosives Anchorages from Explosives Piers</u>. Explosives anchorages shall be separated from explosives piers by $40W^{1/3}$ [15.87Q^{1/3}] except when the anchorage is used only for the loading or unloading of ships. In that case, $18W^{1/3}$ [7.14Q^{1/3}] may be used.

V4.E4.4.4. <u>Separation Distances of Ships at the Same Pier</u>

- V4.E4.4.4.1. Berthing of two ships in tandem helps decrease the fragment hazard to the AE cargo of the second ship because of the additional protection afforded by the bow or stern.
- V4.E4.4.4.2. When two ships, which cannot be separated by 11W^{1/3} [4.36Q^{1/3}], are being loaded through all hatches at the same time, the spotting of railcars or trucks and the loading of hatches in both ships should be planned in a manner that puts the greatest possible distance both between the open hatches and the trucks and railcars serving the two ships. When possible, the loading of the ships shall be staggered.
- V4.E4.4.5. <u>Separation of Wharf Yard from the Pier</u>. A wharf yard shall be separated from the pier, which it serves, by $11W^{1/3}$ [4.36Q^{1/3}] to prevent propagation. If this separation distance cannot be met, then the wharf yard shall be considered as part of the ship or barge and added to it for computation of the total amount of explosives for QD purposes.
- V4.E4.4.6. <u>Separation of Explosives Ships from Other Ships</u>. Explosives ships being loaded or unloaded shall be separated from non-explosives carrying ships and from loaded explosives ships that are not underway by $40W^{1/3}$ [15.87Q^{1/3}] distances. The PTRD from "Other PES" column of Table V3.E3.T1. shall be used for protection of ships that are underway.

V4.E4.4.7. Barge Piers and Anchorages

- V4.E4.4.7.1. <u>Barge Piers</u>. Piers and wharfs used exclusively for loading or unloading AE on barges or utility craft may be sited from other shore facilities as loading docks IAW section V4.E5.7. Shore facilities shall be sited under the same criteria as pier and wharf facilities, in relation to barge piers(i.e., barge piers) shall be sited at IMD from all other PESs (to include from another barge pier or a barge anchorage). As a PES, barge piers and anchorages shall be sited in accordance with Figure V4.E4.F2.
- V4.E4.4.7.2. <u>Barge Anchorages</u>. Anchorages used only to moor AE-loaded barges and where AE loading or unloading is not permitted (i.e., barge anchorages) shall be sited at IMD from all other PESs (to include from another barge anchorage or a barge pier). As a PES, barge anchorages shall be sited in accordance with Figure V4.E4.F2. See subparagraph V4.E4.4.3. for criteria to apply to anchorages used for AE loading or unloading.
- V4.E4.4.8. <u>Separation of Pre-position Program Ships at Anchorages</u>. The Military Sealift Command's Pre-positioning Program (i.e., Combat Pre-positioning Force, Maritime Pre-positioning Force, Logistics Pre-positioning Ships) operates both explosives-loaded and non-explosives carrying ships that are then deployed to key locations around the world. These ships are pre-loaded with military equipment and supplies necessary to support military forces on a short-notice basis and thus support a common mission. The following criteria apply to Pre-positioning Program ships at anchorage:
- V4.E4.4.8.1. Non-explosives carrying ships shall be separated from explosives-loaded ships by a minimum of $18W^{1/3}$ [7.14Q^{1/3}].

- V4.E4.4.8.2. Non-explosives carrying ships shall be separated from non-Pre-positioning Program explosives-loaded ships by $40W^{1/3}$ [15.87Q^{1/3}].
- V4.E4.4.8.3. Non-explosives carrying ships not associated with the Pre-positioning Program shall be separated from all explosives carrying ships by $40W^{1/3}$ [15.87Q^{1/3}].
- V4.E4.4.8.4. All non-explosives carrying ships shall be separated from explosives ships being loaded or unloaded by $40W^{1/3}$ [15.87Q^{1/3}].

V4.E4.5. QD TABLES

- V4.E4.5.1. Figure V4.E4.F42. illustrates required hazard factors. Table V3.E3.T8. provides the corresponding separation distances.
- V4.E4.5.2. Table V3.E3.T1. separation distances shall be maintained between explosives pier and wharf facilities and other ESs (e.g., administration and industrial areas, terminal boundaries, main ship channels, and public traffic routes).
- V4.E4.5.3. As an ES, ships must be separated from AE operating and storage facilities (including holding yards) by the "Other PES appropriate IBD" column of Table V3.E3.T1.
- V4.E4.5.4. As a PES, ships must be separated from AE operating facilities by either the barricaded IMD (K6 [2.38]) or unbarricaded IMD (K11 [4.36]) of Table V3.E3.T6., as applicable. An exception (see subparagraph V3.E3.1.1.2.1.10.) is permitted when the ES is a container stuffing and unstuffing operation that routinely supports AE ship loading and unloading operations. QD requirements of paragraph V4.E4.5.3. shall apply from such container stuffing and unstuffing operations (as a PES) to an AE ship (as an ES).

V4.E4.6. GENERAL CARGO AND VEHICLES AT AE TERMINALS

- V4.E4.6.1. Concurrent movements of mission-related general cargo, vehicles, and AE through a terminal may be conducted for the purpose of loading or unloading the same ship.
- V4.E4.6.2. Concurrent operations involving other ships shall be conducted at applicable QD separations. (See Figure V4.E4.F12.)
- V4.E4.6.3. Separation of inert materials and equipment in holding areas shall be consistent with section V4.E5.4.
- V4.E4.6.3.1. Personnel entering inert holding areas that are located within explosives safety QDs shall be limited both in number and time of exposure.
 - V4.E4.6.3.2. Any labor intense activity shall take place at IBD or PTRD, as applicable.

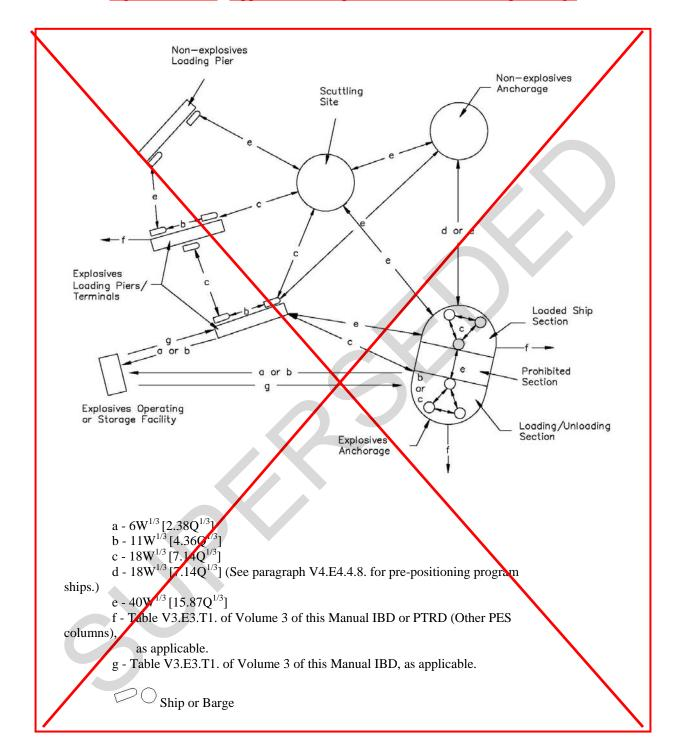
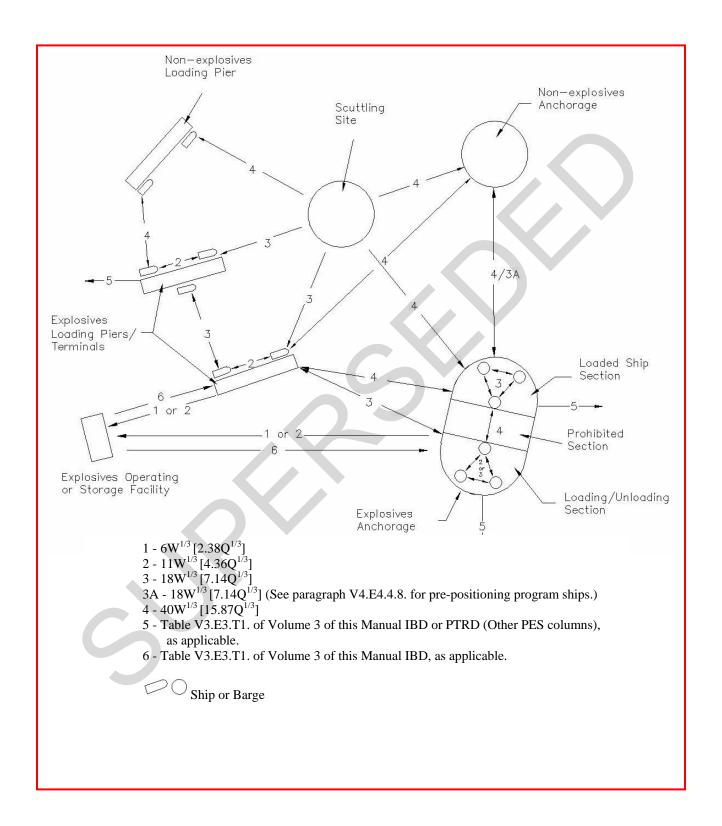


Figure V4.E4.F1. Application of Separation Distances for Ship or Barge





ENCLOSURE 5

SPECIFIC FACILITIES

V4.E5.1. <u>SCOPE AND APPLICATION</u>. This enclosure establishes criteria for siting specific AE and non-AE facilities with respect to PESs.

V4.E5.2. ADMINISTRATION AND INDUSTRIAL AREAS AND AUXILIARY FACILITIES

- V4.E5.2.1. Administration and industrial areas shall be separated from a PES by IBD.
- V4.E5.2.2. Auxiliary facilities (e.g., heating plants, line offices, break areas, briefing rooms for daily work schedules or site safety matters, joiner shops, security posts, and similar functions) located at or near AE operations and servicing only one building or operation may be located at fire protection distance (50 ft [15.2 m] for non-combustible structures, 100 ft [30.5 m] for combustible structures) from the building or operation they support.
- V4.E5.2.3. Security response facilities that support response force personnel meeting DoD S-5210.41-M-V1(Reference (e)) mission requirements, and are hardened against small arms fire, require no QD separation from the PESs they support.

V4.E5.3. CLASSIFICATION YARD

- V4.E5.3.1. For protection of the classification yard from a PES, separation distances shall be at least the applicable IMD.
- V4.E5.3.2. Specific QD separation is not required from the classification yard to ESs when the classification yard is used exclusively for:
 - V4.E5.3.2.1. Receiving, dispatching, classifying, and switching of cars.
- V4.E5.3.2.2. Interchanging of trucks, trailers, or railcars between the common carrier and the DoD activity.
- V4.E5.3.2.3. Conducting external inspection of motor vehicles or railcars, or opening of free-rolling doors of railcars for the purpose of removing documents and making a visual inspection of the cargo.
- V4.E5.3.3. Specific QD separation applies if the classification yard is used for any other purpose.

- V4.E5.4. <u>INERT STORAGE</u>. Locations for inert storage shall be determined only after consideration of personnel exposure, the importance of the materiel in relation to the explosives mission, the operational conditions, and the availability of space.
- V4.E5.4.1. The DoD Components shall determine acceptable locations for inert storage that is directly related to the explosives mission, and for inert storage that is not directly related but where control of and access to such inert storage is restricted only to personnel directly related to the explosives mission. The DoD Components shall determine what constitutes "directly related." Site plans meeting these conditions are not required to be submitted to the DDESB for review and approval (see paragraph V1.E5.2.8.).
- V4.E5.4.2. Inert storage that will be accessed by personnel not related to the explosives mission shall be sited per subparagraphs V3.E3.1.1.4.7. and V3.E3.1.1.6.9. (based on blast only). Minimum fragment distances do not apply (see subparagraph V3.E3.1.2.1.3.4.).

V4.E5.5. INTERCHANGE YARDS

- V4.E5.5.1. Truck, trailer, or railcar interchange yards are not subject to QD requirements, when used exclusively:
- V4.E5.5.1.1. For the interchange of vehicles or railcars containing AE between the commercial carrier and DoD activities.
- V4.E5.5.1.2. To conduct external inspection of the trucks, trailers, or railcars containing AE.
- V4.E5.5.1.3. To conduct visual inspection of the external condition of the cargo in vehicles (e.g., trucks, trailers, and railcars) that passed the external inspection.
- V4.E5.5.2. Truck, trailer, or railcar interchange used, at any time, for any purpose other than those listed in subparagraphs V4.E5.5.1.1. through V4.E5.5.1.3. are subject to applicable QD tables. (See paragraph V1.E7.4.3.)

V4.E5.6. INTER-DoD COMPONENT SUPPORT AND TACTICAL FACILITIES

V4.E5.6.1. General

- V4.E5.6.1.1. The separation distances in paragraph V4.E5.6.2. shall apply between facilities of one DoD Component to those of another DoD Component regardless of the location of the boundaries.
- V4.E5.6.1.2. Other safety criteria (e.g., toxicity, noise, radiation, flight trajectory) may require greater distances. In these situations, the predominant hazard criteria shall apply.

- V4.E5.6.2. Minimum QD Relationships. The following minimum QD relationships apply:
 - V4.E5.6.2.1. AE storage facilities shall be separated by IMD.
- V4.E5.6.2.2. AE storage or operating locations of one DoD Component shall be separated from AE operating locations of another DoD Component by IBD. (See subparagraph V4.E5.6.2.3. for an exception to this criterion.)
- V4.E5.6.2.3. Explosive operations that present a similar degree of hazard or involve joint or support operations shall be separated by ILD.
- V4.E5.6.2.4. AE storage or operating locations of one DoD Component shall be separated from AE tactical facilities of another DoD Component by IBD. For joint or support operations, determine the separation distance as though both facilities belonged to a single DoD Component.
- V4.E5.7. <u>DETACHED LOADING DOCKS</u>. Detached loading docks that service multiple facilities shall be sited based on use with regard to the facilities serviced. They shall be sited as AGMs with regard to all other facilities.
- V4.E5.7.1. When servicing magazines, such docks must be separated from magazines by IMD based only on the explosives limit of the loading dock.
- V4.E5.7.2. When servicing operating buildings, such docks must be separated from the operating buildings by ILD based only on the explosives limit of the loading dock.

V4.E5.8. HOLDING YARDS FOR RAILCARS AND TRUCKS CONTAINING AE

- V4.E5.8.1. Railcar groups containing AE shall be separated from each other by AGM distance in a railcar-holding yard. For example:
- V4.E5.8.1.1. If the railcar-holding yard is formed by two parallel ladder tracks connected by diagonal spurs, the parallel tracks and the diagonal spurs shall be separated by AGM distance for the quantities of AE involved.
- V4.E5.8.1.2. If the railcar-holding yard is a "Christmas tree" arrangement, consisting of a ladder track with diagonal dead-end spurs projecting from each side at alternate intervals, the spurs shall be separated by AGM distance for the quantities of AE involved.
- V4.E5.8.2. Truck groups containing AE in holding yards shall be separated from each other by AGM distance.
- V4.E5.8.3. Railcar and truck holding yards containing AE shall be separated from other facilities by the applicable IBD, PTRD, ILD, or IMD.

V4.E5.8.4. In addition to the temporary parking of railcars, trucks, or trailers containing AE, holding yards may be used to interchange truck, trailers, or railcars between the commercial carrier and the DoD activity, and also to conduct visual inspections.

V4.E5.9. INSPECTION STATIONS FOR RAILCARS AND TRUCKS CONTAINING AE

- V4.E5.9.1. Inspection stations for railcars and trucks containing AE that are used exclusively for the activities listed in subparagraphs V4.E5.9.1.1. through V4.E5.9.1.3. are not subject to QD criteria. However, these stations should be located as far as practical from other hazards or populated areas. Allowable activities are:
 - V4.E5.9.1.1. External visual inspection of the railcars or motor vehicles.
- V4.E5.9.1.2. Visual inspection of the external condition of the cargo packaging in vehicles that have passed the external inspection indicated in subparagraph V4.E5.9.1.1.
- V4.E5.9.1.3. Interchange of trucks, trailers, or railcars between the common carrier and the DoD activity.
- V4.E5.9.2. Inspection stations used for any other purpose shall comply with applicable QD criteria.
- V4.E5.10. <u>HOLDING AREAS FOR SUSPECT RAILCARS OR TRUCKS CONTAINING AE</u>. Railcars or trucks that are suspected of being in a hazardous condition shall be separated (isolated) from other PESs or ESs by the applicable QD before any other action.
- V4.E5.11. <u>AE TRANSPORTATION MODE CHANGE LOCATIONS</u>. Movement and transfer of DoD-titled AE must comply with national, international, and host country-specific transportation regulations. QD criteria apply to all transfer operations involving DoD-titled AE, except roll-on/roll-off (RO/RO) operations that meet these requirements:
- V4.E5.11.1. If a sited location is available, it shall be used. If a sited location is not available, then the location selected shall be as remote as practicable from populated areas to minimize exposure of unrelated personnel.
 - V4.E5.11.2. The total NEWQD present shall not exceed 30,000 lbs.
- V4.E5.11.3. All AE present (e.g., trailers, trucks, barges) must be associated only with the RO/RO operation being conducted.
- V4.E5.11.4. AE should be located on-site for the minimum time necessary, but the operations shall not exceed 24 hours following arrival of the AE.

- V4.E5.12. <u>SECURE HOLDING AREA</u>. An area designated for the temporary parking of commercial carriers' motor vehicles transporting DoD-owned arms, ammunition, and explosives; classified (Secret or Confidential) materials; and controlled cryptographic items. There are two types of secure holding areas and the criteria for each are provided in subparagraphs V4.E5.12.1. and V4.E5.12.2. (Although the intent of such areas is to provide a secure storage location for commercial carriers while in transit, or during emergencies or other circumstances that are beyond a carrier's control, this Manual imposes no requirement for installations to have such areas. The term "secure holding area" is applicable to areas (continental United States, Hawaii, Alaska, and Puerto Rico) governed by Defense Transportation Regulation 4500.9-R (Reference (ef))).
 - V4.E5.12.1. Secure Explosives Holding Area. Site as a holding yard per section V4.E5.8.
- V4.E5.12.2. <u>Secure Non-explosives Holding Area</u>. No siting required if located outside all QD arcs. If located within a QD arc, site as an administrative parking lot per subparagraph V3.E3.1.1.4.6. The holding of HD 1.4S materials, without regard to QD, is permitted at this location.

V4.E5.13. STORAGE TANKS FOR HAZARDOUS MATERIALS

- V4.E5.13.1. Unprotected, aboveground bulk storage tanks shall be separated from PESs by IBD per Table V3.E3.T1. A dike system satisfying National Fire Protection Association (NFPA) 30 (Reference (fg)) is required. Aboveground storage tanks that are provided protection against rupture or collapse from blast and fragment hazards may be sited at distances less than Table V3.E3.T1. when supported by testing or analysis.
- V4.E5.13.2. For installation of smaller bulk storage tanks, weigh the cost of distance or protective construction against the strategic value of the stored material, the ease of replacement in the event of an accident, and the potential environmental impact. Reduced distances may be approved if:
 - V4.E5.13.2.1. The losses are accepted by the DoD Component.
 - V4.E5.13.2.2. The tanks are sited.
 - V4.E5.13.2.3. Spill containment is provided so other exposures are not endangered.
- V4.E5.13.3. Unprotected service tanks solely supporting AE storage or operating complexes that are supplied by a pipe system designed to resist blast and fragments may be sited at IBD based on blast only with a minimum distance of 400 ft [121.9 m] if:
 - V4.E5.13.3.1. A dike system meeting the requirements of Reference ($\frac{fg}{g}$) is provided.

- V4.E5.13.3.2. The DoD Component accepts the possible loss of the tanks and any collateral damage that a fire might cause as a result of the tanks being punctured by fragments.
- V4.E5.13.4. A service tank supporting a single PES shall be separated from that PES by the applicable NFPA fire protection distance. The distance from this service tank to any other PES shall be the larger of the required distance between the two PESs or the applicable NFPA fire protection distance.
- V4.E5.13.5. Buried tanks and buried pipelines should be separated from all PESs containing HD 1.2, HD 1.3, HD 1.4, or HD 1.6 AE by at least 80 ft [24.4 m]. The required separation distance for HD 1.1 or HD 1.5 AE is K3 [1.19] with a minimum of 80 ft [24.4 m]. If the PES is designed to contain the effects of an explosion, then no QD is required.
- V4.E5.13.6. Small quantities of petroleum, oils, and lubricants or other hazardous materials used for operational purposes require no specific separation distance for explosives safety; however, operating procedures shall be implemented to limit adverse environmental impacts in the event of an accidental explosion.
- V4.E5.13.7. For underground AE facilities, it is not practical to specify QD criteria that cover all tank storage configurations. The DoD Component shall assess each configuration per, Enclosure 5 of Volume 5 of this Manual, to ensure that equivalent protection of paragraphs V4.E5.13.1. through V4.E5.13.6. is provided.

V4.E5.14. STORAGE TANKS FOR WATER

- V4.E5.14.1. Unprotected aboveground water storage tanks shall meet the siting requirements of paragraph V4.E5.13.1. if loss of the tank is unacceptable to the DoD Component. Buried tanks and associated components of like value shall meet the siting requirements of paragraph V4.E5.13.5. Aboveground storage tanks that are provided protection against rupture or collapse from blast and fragment hazards may be sited at distances less than Table V3.E3.T1. when supported by testing or analysis. No dike is required.
- V4.E5.14.2. QD criteria do not apply to water storage tanks and associated components if loss is acceptable to the DoD Component.

V4.E5.15. <u>UNDERGROUND TANKS OR PIPELINES FOR NON-HAZARDOUS MATERIALS</u>. See paragraph V4.E5.13.5.

V4.E5.16. <u>TEMPORARY CONSTRUCTION OR MAINTENANCE OPERATIONS</u>. Construction and maintenance personnel who are temporarily near a PES to perform their job shall be provided the maximum practicable protection from the effects of an explosion if one occurs at a PES. The DoD Component shall determine the minimum practicable separation distance from PESs for such personnel and shall control operations at the PES to minimize

exposure of these personnel to hazards from an explosion. Documentation of the rationale for the control measures taken shall be maintained until construction or maintenance operations are completed.

- V4.E5.17. MILITARY WORKING DOG (MWD) EXPLOSIVES SEARCH TRAINING. MWD training involves searches to detect explosives that have been hidden in various public places. These training operations typically include handling explosives, cutting or dividing explosive training aids, removing explosives from shipping and storage containers, and repackaging explosives into other containers. For these reasons, training operations shall:
 - V4.E5.17.1. Be conducted by personnel meeting the DoD Component qualifications.
 - V4.E5.17.2. Be conducted in facilities that meet the requirements of this Manual.
 - V4.E5.17.3. Store explosives in facilities that meet the requirements of this Manual.
 - V4.E5.17.4. Provide non-essential personnel:
- V4.E5.17.4.1. 40W^{1/3} [15.87Q^{1/3}] separation distance from the training site if more than 15 lbs [6.8 kg] NEWQD are being used for the exercise.
- V4.E5.17.4.2. 100-ft [30.5 m] separation distance from the training site for NEWQD \leq 15 lbs [6.8 kg].
- V4.E5.17.5. Minimize the number of samples and the quantity of explosives for each sample. The DoD Component shall determine the total quantity of explosives permitted during an exercise considering:
 - V4.E5.17.5.1. The value and importance of the exposed facilities.
 - V4.E5.17.5.2. The exercise operating conditions.
 - V4.E5.17.5.3. The available separation distance for nonessential personnel.
- V4.E5.17.6. Separate samples a sufficient distance apart to prevent an explosion from propagating from one sample to another.
 - V4.E5.17.7. Not use any initiating devices or initiating explosives.
- V4.E5.17.8. Not place explosives near any heat or spark producing items (e.g., bare electrical wiring, radiators, electric heaters, heating vents).
- V4.E5.17.9. Not place explosives in metal containers or other means of confinement that could produce fragments in the event of an accidental explosion.

V4.E5.18. <u>DEMILITARIZATION PROCESSING EQUIPMENT AND OPERATIONS FOR</u> EXPENDED .50-CALIBER AND SMALLER CARTRIDGE CASINGS

- V4.E5.18.1. A demilitarization operation for processing expended .50-caliber and smaller cartridge cases can be treated as a non-explosive operation provided:
- V4.E5.18.1.1. Cartridge casings to be processed are screened prior to processing. Screening is intended to ensure that only .50-caliber and smaller are processed, and to remove unused .50-caliber and smaller cartridges.
- V4.E5.18.1.2. Demilitarization processing equipment is tested to be capable of containing overpressure, fragment, and thermal hazards associated with a worst-case reaction involving a single live round of the most energetic cartridge that could be processed in the equipment.
- V4.E5.18.1.3. Demilitarization processing equipment is operated within the manufacturer's specifications and restricted only to the processing of expended .50-caliber and smaller cartridge casings.
- V4.E5.18.1.4. Demilitarization processing equipment is inspected and maintained to ensure safe operation.
 - V4.E5.18.2. The DoD Components shall:
 - V4.E5.18.2.1. Approve the use of specific demilitarization processing equipment.
 - V4.E5.18.2.2. Establish and implement procedures for:
 - V4.E5.18.2.2.1. Screening and segregating the material to be processed.
- V4.E5.18.2.2.2. Operating, inspecting, and maintaining the demilitarization processing equipment to ensure safe operation.
 - V4.E5.18.2.2.3. Dispositioning of processed material.
 - V4.E5.18.3. Explosives safety siting requirements are as follows:
- V4.E5.18.3.1. Demilitarization processing operation locations meeting paragraphs V4.E5.18.1. and V4.E5.18.2., and located outside of IBD from all PESs, do not require submission of a site plan to the DDESB (see paragraph V1.E5.2.9.).
- V4.E5.18.3.2. Locations used for demilitarization processing operations that are located within IBD arcs:
 - V4.E5.18.3.2.1. Require submission of a site plan to the DDESB.

V4.E5.18.3.2.2. Shall be sited at ILD, except from the PES to which it is integral.

V4.E5.19. CONVEYANCE LOADING AND UNLOADING AT A MAGAZINE. A conveyance (e.g., truck, trailer, railcar, ISO, or military van container) loading and unloading operation is permitted at a magazine without regard to QD between the magazine and the operation. "At a magazine" means loading and unloading operations at a loading dock attached to the magazine, or on the pad or apron in front of the magazine, or within the established boundaries of an AGM. Detached ramps or loading docks that normally service multiple facilities will be sited IAW section V4.E5.7.

V4.E5.20. <u>REDUCED QD MAGAZINES</u>. The criteria in this section address the use of DDESB-approved reduced QD magazines (e.g., GOLAN 5, 10, and 15, NABCO SV-23 and SV-50, Explosive Ordnance Disposal (EOD) Magazine, Advanced EOD Magazine, and other similar magazines listed in Table AP1-4. of DDESB Technical Paper 15 (Reference (gh))) for AE storage.

V4.E5.20.1. Siting of Reduced QD Magazines

- V4.E5.20.1.1. Reduced QD magazines shall be sited as AGMs, using the reduced QD distances established as part of the DDESB approval package for each type of magazine.
- V4.E5.20.1.2. A DDESB-approved site plan is required prior to the use of a reduced QD magazine for AE storage. However, when circumstances dictate, use of a magazine may proceed before DDESB approval provided the Service-level explosives safety office (i.e., U.S. Army Technical Center for Explosives Safety; Naval Ordnance Safety & Security Activity; Marine Corps Systems Command, Program Manager, Ammunition; or Air Force Safety Center) has reviewed and approved the submission, the submission is at the DDESB for review and approval, and the DoD Component accepts that the DDESB approval process may impose different or additional requirements.
- V4.E5.20.1.3. Siting of reduced QD magazines shall comply with specific provisions for their use (e.g., venting, grounding) identified as part of the DDESB approval package for each type of magazine.
- V4.E5.20.1.4. The QD distances approved by the DDESB for reduced QD magazines do not account for the hazards presented to surrounding exposures when the magazine door is open or when authorized AE operations are conducted at the magazine. The following criteria are intended to minimize these hazards:
- V4.E5.20.1.4.1. The reduced QD magazine should be located and oriented to maximize protection of surrounding exposures. The selection of a location for the reduced QD magazine shall not be simply for convenience, but shall consider the direction of the door, planned operations, and the need to minimize exposure of personnel and facilities.

- V4.E5.20.1.4.2. The reduced QD magazine door should be directed away from occupied spaces and facilities, or at a minimum directed away from the highest exposures.
- V4.E5.20.1.4.3. For a reduced QD magazine authorized to contain up to 30 lbs [13.60 kg] NEWQD of HD 1.1, a minimum 50-ft [15.24-m] separation distance should be maintained from the door of the magazine, and from any authorized AE operation at the magazine, to the nearest occupied space or facility. For a reduced QD magazine authorized to contain 30 to 50 lbs [13.60 to 22.68 kg] NEWQD of HD 1.1, a minimum 100-ft [30.50-m] separation distance should be maintained from the door of the magazine, and from any authorized AE operation at the magazine, to the nearest occupied space or facility. At these separation distances, only minor damage to exposed facilities is expected as a result of blast overpressure; however, window breakage will likely occur and may present some risk to personnel in exposed facilities. Fragmentation hazards are not addressed by these separation distances. Barricades (see subparagraph V4.E5.20.2.2.6.) may be used to stop low-angle, high-velocity fragments, which present the greatest threat to surrounding exposures.
- V4.E5.20.2. <u>Authorized Operations at Reduced QD Magazines</u>. Significant personnel exposure and risk reductions are obtained by the use of reduced QD magazines for AE storage, even when short-duration explosives operations are conducted at such magazines. Therefore, certain AE operations are authorized at a reduced QD magazine, without regard to QD. AE operations not authorized in subparagraphs V4.E5.20.2.1.1. through V4.E5.20.2.1.9. require siting as an operating location.
- V4.E5.20.2.1. The following AE operations may be conducted at reduced QD magazines, without regard to QD, provided the requirements of subparagraph V4.E5.20.2.2. are met (the criteria and guidance in subparagraphs V4.E5.20.2.1.1. through V4.E5.20.2.1.9. and subparagraph V4.E5.20.2.2. modify the criteria and guidance for AE operations identified as part of the DDESB approval package for each type of magazine):
- V4.E5.20.2.1.1. The movement of packaged AE into and out of reduced QD magazines.
- V4.E5.20.2.1.2. The removal of internal packaged AE items from outer packaging (e.g., removal of individually packaged dog scent kit samples from their larger shipping container).
- V4.E5.20.2.1.3. The rotation and replacement of dynamite samples in dog scent kits, as required to meet DoD criteria.
- V4.E5.20.2.1.4. The issuance of security or reaction force AE for installation force protection, antiterrorism, or other similar mission.
- V4.E5.20.2.1.5. The removal and replacement of EOD materials contained in the large pumice containers in the advanced EOD magazine (because the pumice containers are too large to transport in and out of the magazine).

- V4.E5.20.2.1.6. The conduct of surveillance or inventory inspections that only involve a visual serviceability inspection of AE.
- V4.E5.20.2.1.7. The placement of munitions and explosives of concern that EOD personnel or unexploded ordnance-qualified personnel have assessed and determined acceptable for movement and storage in an appropriate reduced QD magazine located at a munitions response site.
 - V4.E5.20.2.1.8. The conduct of other similar AE operations provided:
- V4.E5.20.2.1.8.1. No direct energy is applied to the AE being handled (e.g., cutting, dividing, or crushing), except as allowed in subparagraph V4.E5.20.2.1.9.
- V4.E5.20.2.1.8.2. The AE being handled have not been sensitized or made more sensitive to initiation (e.g., primed).
- V4.E5.20.2.1.8.3. The AE being handled are not in a configuration that makes them more susceptible to an unintentional detonation.
- V4.E5.20.2.1.9. The cutting of non-fragmenting AE (e.g., detonation cord, C4) designed to be cut using authorized cutting tools, provided all nonessential personnel are removed to a $40W^{1/3}$ [15.87Q^{1/3}] separation distance with a 100-ft [30.5 m] minimum.
- V4.E5.20.2.2. The following requirements apply to authorized AE operations at reduced QD magazines:
- V4.E5.20.2.2.1. The total NEWQD present (i.e., within the magazine and involved in the operation) shall not exceed the rated NEWQD of the reduced QD magazine.
- V4.E5.20.2.2.2. To minimize the size and effects of an unintentional detonation, operations conducted at reduced QD magazines shall be limited to the smallest MCE possible.
- V4.E5.20.2.2.3. AE operations should not be conducted inside reduced QD magazines unless necessary (as in the case of the advanced EOD magazine). Conducting AE operations inside a magazine increases the MCE and the directional effects of an internal explosion out the door.
- V4.E5.20.2.2.4. AE operations at reduced QD magazines should be conducted at times when the exposure of unrelated personnel is at a minimum (i.e., at night, before or after work shifts, on weekends).
- V4.E5.20.2.2.5. To take advantage of the barricade-type protection offered by the reduced QD magazine structure, AE operations outside of reduced QD magazines shall be conducted:

- V4.E5.20.2.2.5.1. As close to the base of the magazine as possible, with the magazine door closed and secured (not required if the magazine does not contain AE).
- V4.E5.20.2.2.5.2. On the side of the magazine that is oriented away from the surrounding area having the greatest exposure to be protected.
- V4.E5.20.2.2.6. Consideration should be given to constructing a barricade (to defeat high-velocity, low-angle fragments) for AE operations at reduced QD magazines. Acceptable barricading materials include sandbags and timber sand-filled walls; the barricade shall not generate additional debris hazards. The barricade must be at least 6 ft [1.83 m] high, provide line-of-sight protection between AE operations and exposures to be protected, and be the equivalent of two side-by-side sandbags.

V4.E5.21. <u>CRITERIA FOR NON-DoD EXPLOSIVES ACTIVITIES (AE OPERATIONS AND STORAGE) ON DoD INSTALLATIONS</u>

- V4.E5.21.1. Non-DoD explosives activities shall only be conducted on DoD property per Table V4.E5.T10. These non-DoD explosives activities must also comply with Bureau of Alcohol, Tobacco, Firearms and Explosives, FAA, and other Federal, State, and local regulations. Definitions for the terminology used in Table V4.E5.T10. can be found in Volume 8.
- V4.E5.21.2. For these types of non-DoD explosives activities, the Department of Defense shall be responsible for ensuring that IMD requirements only, as outlined in explosives site plan submissions, are met. DoD oversight of these non-DoD explosives activities is not intended.
- V4.E5.21.3. Non-DoD, explosives activities shall be evaluated based on IMD between multiple PES to ensure non-propagation. Where IMD is not met, then the NEW at each site not meeting IMD separation requirements shall be added together to determine the basis for the applicable IMD or IBD to use for separation of DoD sites.
- V4.E5.21.4. In Table V4.E5.T10., "Check for IMD" means that, if IMD is not maintained between each PES, explosives quantities shall be totaled.
 - V4.E5.21.5. IBD shall be determined based on the standards in this Manual.
- V4.E5.21.6. The DoD site approval for non-DoD explosives activities is limited to the area encumbered by the IBD arcs.
- V4.E5.21.7. Review of building design, lightning protection, etc., is not necessary unless design features are used as justification to reduce the IBD arc.

Table V4.E5.T10. Criteria for Non-DoD Explosives Activities on DoD Installations

From → To ↓	Non-DoD Storage	Non-DoD Operations	Shared Launch Facilities	DoD/Joint Storage	DoD Operations
Non-DoD Storage	Check for IMD	Check for IMD	IBD	IMD	IBD
DoD/Joint Storage	IMD	IBD	IBD	IMD	ILD
Non-DoD Operations	Check for IMD	Check for IMD	IBD	IBD	IBD
DoD Operations	IBD	IBD	IBD	ILD	ILD
Shared Launch Facilities	IBD	IBD	ILD	IBD	IBD
DoD Non-Explosives Facilities/Operations Non-Related	IBD	IBD	IBD	IBD	IBD

GLOSSARY

ABBREVIATIONS AND ACRONYMS

AE ammunition and explosives AGM aboveground magazine

DDESB Department of Defense Explosives Safety Board

DUSD(I&E) Deputy Under Secretary of Defense for Installations and Environment

ECM earth-covered magazine EOD explosive ordnance disposal

EQN equation ES exposed site

ft foot or feet cubic feet

FAA Federal Aviation Administration

HAS hardened aircraft shelter

HD hazard division

IAW in accordance with

IBD inhabited building distance

ILD intraline distance IMD intermagazine distance

ISO International Standardization Organization

kg kilogram kPa kilopascal

lbs pounds

m meter

m³ cubic meter

MCE maximum credible event MPS maritime pre-positioning ship

MWD military working dog

NEW net explosive weight

NEWQD net explosive weight for quantity-distance

NFPA National Fire Protection Association

PES potential explosion site psi pounds per square inch PTRD public traffic route distance

QD quantity-distance

RO/RO roll-on/roll-off

TAB VEE Theatre Air Base Vulnerability

USD(AT&L) Under Secretary of Defense for Acquisition, Technology, and Logistics



Department of Defense MANUAL

NUMBER 6055.09-M, Volume 5 February 29, 2008

Administratively Reissued August 4, 2010 Incorporating Change 1, September 2, 2011

USD(AT&L)

SUBJECT: DoD Ammunition and Explosives Safety Standards: Quantity-Distance Criteria for

Intentional Burns or Detonations, Energetic Liquids, and Underground Storage

References: See Enclosure 1

V5.1. PURPOSE

- V5.1.1. <u>Manual</u>. This Manual is composed of several volumes, each containing its own purpose, and administratively reissues DoD 6055.09-STD (Reference (a)). The purpose of the overall Manual, in accordance with the authority in DoD Directives 5134.01 and 6055.9E (References (b) and (c)), is to establish explosives safety standards (hereafter referred to as "standards") for the Department of Defense.
- V5.1.1.1. These standards are designed to manage risks associated with DoD-titled ammunition and explosives (AE) by providing protection criteria to minimize serious injury, loss of life, and damage to property.
- V5.1.1.2. Due to the size and complexity of this Manual, alternate paragraph numbering has been approved for use throughout. The initial numeric set (V#) refers to the volume number within the Manual; the second set (E#) refers to the enclosure number; and subsequent numbers refer to the section, paragraph, and subparagraph numbers. If there is no E#, the reference is to a section above the signature of the volume.
- V5.1.2. <u>Volume</u>. This Volume provides quantity-distance (QD) criteria for intentional burning or detonation of AE, storage and operations involving energetic liquids, and underground storage of AE.

V5.2. APPLICABILITY. This Volume:

V5.2.1. Applies to:

- V5.2.1.1 OSD, the Military Departments, the Office of the Chairman of the Joint Chiefs of Staff and the Joint Staff, the Combatant Commands, the Office of the Inspector General of the Department of Defense, the Defense Agencies, the DoD Field Activities, and all other organizational entities within the Department of Defense (hereafter referred to collectively as the "DoD Components").
 - V5.2.1.2. DoD-titled AE wherever it is located.
- V5.2.1.3. DoD personnel and property when potentially endangered by known host-nation or off-installation AE hazards.
 - V5.2.1.4. DoD facilities siting and construction, except as indicated in paragraph V5.2.2.
- V5.2.1.5. The evaluation of non-DoD explosives siting submissions on DoD installations (see section V4.E5.21.).
- V5.2.2. Provided the documentation requirements of paragraph V5.E2.3.5. are met, does not apply to:
- V5.2.2.1. Existing facilities, or those approved for construction under then-current editions of these standards. This exception applies for the balance of the useful lives of such facilities provided:
 - V5.2.2.1.1. The facility continues to be used for its intended purpose.
 - V5.2.2.1.2. The explosives safety hazards are not increased.
 - V5.2.2.1.3. Redesign or modification is not practicable.
- V5.2.2.1.4. The quantity of AE cannot be reduced for reasons of operational necessity.
- V5.2.2.2. Those planned facilities that do not meet these standards, but have been certified by the Heads of the DoD Components (see section V1.E3.4.) as essential for operational or other compelling reasons.
- V5.2.2.3. Other situations that, upon analysis by the Heads of the DoD Components and the Department of Defense Explosives Safety Board (DDESB), are determined to provide the required degree of safety through use of protective construction or other specialized safety features.

V5.3. DEFINITIONS

V5.3.1. Abbreviations and Acronyms. See Glossary.

- V5.3.2. Terms. See Volume 8 of this Manual.
- V5.4. <u>POLICY</u>. As established in Reference (c) and consistent with peacetime, contingency, or wartime operational requirements and corresponding DoD military munitions requirements from the broadest and most fundamental explosives safety management perspective, it is DoD policy to:
- V5.4.1. Provide the maximum possible protection to people and property from the potential damaging effects of DoD military munitions (explosive and chemical). Applying the standards herein provides only the minimum protection criteria for personnel and property, and greater protection should always be provided when practicable.
- V5.4.2. Minimize exposures consistent with safe and efficient operations (i.e., expose the minimum number of people for the minimum time to the minimum amount of explosives or chemical agents).
- V5.5. <u>RESPONSIBILITIES</u>. See Enclosure 2.
- V5.6. <u>PROCEDURES</u>. See Enclosures 3 through 5. Criteria provided in this Manual are given in English units (e.g., foot or feet (ft), pounds (lbs), pounds per square inch (psi)), with metric equivalents shown in brackets (e.g., meters (m), kilograms (kg), kilopascals (kPa)).
- V5.7. <u>RELEASABILITY</u>. UNLIMITED. This Volume is approved for public release and is available on the Internet from the DoD Issuances Website at http://www.dtic.mil/whs/directives.
- V5.8. <u>EFFECTIVE DATE</u>. This Volume is effective upon its publication to the DoD Issuances Website.

Enclosures

- 1. References
- 2. Responsibilities
- 3. Areas Used for Intentional Burns and Detonations
- 4. Energetic Liquids
- 5. Underground Storage of AE

Glossary

TABLE OF CONTENTS

ENCLOSURE 1: REFERENCES	6
ENCLOSURE 2: RESPONSIBILITIES	7
UNDER SECRETARY OF DEFENSE FOR ACQUISITION, TECHNOLOGY, AND LOGISTICS (USD(AT&L))	
CHAIRMAN, DDESB	7 7
ENCLOSURE 3: AREAS USED FOR INTENTIONAL BURNS AND DETONATIONS	8
AREAS FOR BURNING AEAREAS USED FOR INTENTIONAL DETONATIONS	8
ENCLOSURE 4: ENERGETIC LIQUIDS	21
SCOPE AND APPLICATION	
DETERMINATION OF ENERGETIC LIQUIDS QUANTITYMEASUREMENT OF SEPARATION DISTANCES	22
HAZARD CLASSIFICATION OF ENERGETIC LIQUIDSQD STANDARDS	41
CONTAMINATED ENERGETIC LIQUIDS ENCLOSURE 5: UNDERGROUND STORAGE OF AE	
GENERALGENERAL	
EXTERNAL QD DETERMINATIONS	42
GLOSSARY	58
ABBREVIATIONS AND ACRONYMS	58
TABLES	
V5.E3.T1. Default Maximum Case Fragment Distances Versus Diameter for Intentional Detonations	11
V5.E3.T2. Default Maximum Case Fragment Distances Versus Net Explosive Weight (NEW) for Intentional Detonations	15
V5.E4.T ¹³ . Hazard Classifications and Minimum QD For Energetic Liquids	23
V5.E4.T35. Energetic Liquid Equivalent Explosive Weights	

V5.E4.T46. QD Criteria for OSHA/NFPA Class I-III Flammable and Combustible	Energetic
Liquids Storage in Detached Buildings or Tanks	34
V5.E4.T57. QD Criteria for Energetic Liquid Oxidizer (Excluding LO ₂) Storage in	
Detached Buildings or Tanks	35
V5.E4.T68. QD Criteria for LO ₂ Storage in Detached Buildings or Tanks	
V5.E4.T 79 . QD Criteria for LH ₂ and Bulk Quantities of Hydrazines	
V5.E5.T 1 10. Distances to Protect Against Ground Shock	
V5.E5.T211. Functions of Loading Density	47
V5.E5.T 3 12. Debris Dispersal Function	
V5.E5.T413. Off-axis Distance Ratios	53
V5.E5.T615. Values for Ratio, $R(\theta)/(D_{HYD}/V_E^{1/2.8})$, Without Mitigating Devices	55
FIGURES	
V5.E5.F1. D_{ig} , Moderately Strong to Strong Rock ($w \le 3.0 \text{ lb/ft}^3 \text{ [}48.1 \text{ kg/m}^3\text{]})$ V5.E5.F2. D_{ig} , Moderately Strong to Strong Rock ($w \ge 3.0 \text{ lb/ft}^3 \text{ [}48.1 \text{ kg/m}^3\text{]})$ and	
Materials	44
V5.E5.F3. Decoupling Factor, f_g V5.E5.F4. D_{id} , $C_c < 2.5W^{1/3}$ [1.0 $Q^{1/3}$]) V5.E5.F5. Decoupling Factor, f_d	44
V5.E5.F4. D_{id} , $C_c < 2.5W^{1/3} [1.0Q^{1/3}])$	45
V5.E5.F5. Decoupling Factor, f _d	45
V5.E5.F6. Distance Versus Overpressure Along the Centerline Axis	50
V5.E5.F7. Distance Versus Overpressure Off the Centerline Axis	
V5.E5.F8. Overpressure at IBD	51
V5.E5.F9. On-axis IBD	

REFERENCES

- (a) DoD 6055.09-STD, "DoD Ammunition and Explosives Safety Standards," February 29, 2008 (cancelled by Volume 1 of this Manual)
- (b) DoD Directive 5134.01, Under Secretary of Defense for Acquisition, Technology, and Logistics (USD(AT&L))," December 9, 2005
- (c) DoD Directive 6055.9E, "Explosives Safety Management and the DoD Explosives Safety Board," August 19, 2005
- (d) Department of Defense Explosives Safety Board, Technical Paper 16, "Methodologies for Calculating Primary Fragment Characteristics," April 1, 2009¹
- (e) Part 1910.106 of title 29, Code of Federal Regulations
- (f) National Fire Protection Association 30, "Flammable and Combustible Liquids Code," current version²
- (g) National Fire Protection Association 430, "Code for the Storage of Liquid and Solid Oxidizers," current version²
- (h) Parts 171-177 of title 49, Code of Federal Regulations, current edition
- (i) Army Technical Bulletin 700-2, Naval Sea Systems Command Instruction 8020.8B, Technical Order 11A-1-47, Defense Logistics Agency Regulations 8220.1, "Department of Defense Ammunition and Explosives Hazard Classification Procedures," January 5, 1998¹
- (j) American Society of Mechanical Engineers, Boiler and Pressure Vessel Code, "Section VIII, Rules for Construction of Pressure Vessels, Division 1/Division 2," current version³
- (k) Wilton, C., "Investigation of the Explosive Potential of the Hybrid Propellant Combinations N₂O₄/PBAN and CTF/PBAN," AFRPL-TR-67-124, 1967 (AD A003 595)⁴
- (l) National Fire Protection Association 251, "Standard Methods of Tests of Fire Resistance of Building Construction and Materials," current version²
- (m) National Fire Protection Association 50, "Standard for Bulk Oxygen Systems at Consumer Sites," current version²
- (n) Zabetakis, M. G. and Burgess, D. S., "Research on the Hazards Associated With the Production and Handling of Liquid Hydrogen," U.S. Department of the Interior, Bureau of Mines Report 5707, 1961⁵

¹ Available from DDESB, Room 856C, Hoffman Building I, 2461 Eisenhower Avenue, Alexandria, VA 22331-0600; Phone: 703-325-0891; Fax: 703-325-6227

NFPA, 1 Batterymarch Park, Quincy, MA 02169-7471; Phone: 617-770-3000; Fax: 617-770-0700
 ASME International, 22 Law Drive, Box 2900, Fairfield, NJ 07007-2900; Phone: 800-843-2763; International: 973-882-1167; Fax: 973-882-1717

⁴ Defense Technical Information Center, Fort Belvoir, VA; Phone: 800-225-3842

⁵ Chemical Propulsion Information Agency (CPIA) Accession Number 1964-0291, CPIA, The Johns Hopkins University, 10630 Little Patuxent Parkway, Suite 202, Columbia, MD 21044-3204; Phone: 410-992-7300; Fax: 410-730-4969

RESPONSIBILITIES

- V5.E2.1. <u>UNDER SECRETARY OF DEFENSE FOR ACQUISITION, TECHNOLOGY, AND LOGISTICS (USD(AT&L))</u>. The USD(AT&L) shall provide overall policy guidance for the DoD Explosives Safety Management Program.
- V5.E2.2. <u>CHAIRMAN, DDESB</u>. The Chairman, DDESB, shall report to the Deputy Under Secretary of Defense for Installations and Environment (DUSD(I&E)) and, on behalf of the USD(AT&L) and the DUSD(I&E), shall collaborate with the Military Service-appointed voting DDESB members to maintain explosives safety standards.
- V5.E2.3. HEADS OF THE DoD COMPONENTS. The Heads of the DoD Components shall:
 - V5.E2.3.1. Implement these DoD explosives safety standards.
- V5.E2.3.2. Comply with applicable Federal and State laws and regulations. Where this Volume conflicts with such laws and regulations, ensure the safety of DoD personnel and the public while complying and notify the Chairman, DDESB, through the Component's board member, of the conflict. These standards are not intended to be so rigid as to prevent the DoD Components from accomplishing their assigned missions.
- V5.E2.3.3. Issue DoD Component guidance that implements these standards and provides DoD Component unique requirements.
- V5.E2.3.4. Send a copy of any implementing and supplementary guidance to these standards to the Chairman, DDESB.
- V5.E2.3.5. Document the exceptions described in paragraph V5.2.2. in permanent records. These records must include:
- V5.E2.3.5.1. The effective date the applicable DoD explosives safety standards were first published.
- V5.E2.3.5.2. The date the deviant facility was either approved, from an explosives safety viewpoint, for use or was first used in a manner deviating from the standard.

AREAS USED FOR INTENTIONAL BURNS AND DETONATIONS

- V5.E3.1. <u>AREAS FOR BURNING AE</u>. Use the QD formula described in paragraph V1.E7.5.1. and the requirements in paragraphs V5.E3.1.1. through V5.E3.1.3. to determine safe locations for burning AE.
- V5.E3.1.1. Use K24 [9.52] in the QD formula to determine the minimum safe distance for either personnel burning AE or those conducting unrelated AE operations.
- V5.E3.1.2. Use K40 [15.87] in the QD formula to determine the safe distance for persons not performing AE operations. However, if the net explosive weight for quantity-distance (NEWQD) of burn material is more than 450 lbs [204 kg], the minimum safe distance shall be at least 1,250 ft [381 m]. If the NEWQD of burn material is \leq 450 lbs [204 kg], use the minimum hazardous fragment distance given in Table V3.E3.T2.
- V5.E3.1.3. Locate burning grounds at intraline distance (ILD) from other potential explosion sites (PESs).

V5.E3.2. AREAS USED FOR INTENTIONAL DETONATIONS

V5.E3.2.1. General

- V5.E3.2.1.1. Protective structures for personnel or measures to suppress blast or fragment effects may be used to reduce the required withdrawal distances.
- V5.E3.2.1.2. Control sites for intentional detonations for AE disposals, live-fire demonstrations, and explosive ordnance disposal (EOD) non-emergency operations must be at ILD from other PESs, based on the PES's NEWQD.
- V5.E3.2.2. <u>Separation Distances</u>. The minimum separation distances between areas used for intentional detonation (excluding hands-on training) and nonessential personnel are determined by application of the criteria given in subparagraphs V5.E3.2.2.1. through V5.E3.2.2.2.3.3. If the minimum separation distance requirements for previously approved DDESB sitings or those prescribed in subparagraphs V5.E3.2.2.1. through V5.E3.2.2.2.3.3. cannot be met, then personnel shall be provided the protection specified in paragraph V1.E9.3.2.
- V5.E3.2.2.1. For non-fragmenting AE, use $d = 328W^{1/3}$ but not less than 200 ft [$d = 130.1Q^{1/3}$, but not less than 61 m].
- V5.E3.2.2.2. For fragmenting AE use the larger of the two distances given in subparagraphs V5.E3.2.2.2.1. and V5.E3.2.2.2.2.

- V5.E3.2.2.2.1. The distance determined from the equation $d=328W^{1/3}$ but not less than 200 ft [$d=130.1Q^{1/3}$ but not less than 61 m].
- V5.E3.2.2.2.2. The distances given in Tables V5.E3.T1. or V5.E3.T2. A calculated (using DDESB Technical Paper 16 (Reference (d))) or measured maximum fragment throw distance (including the interaction effects for stacks of items or single items, whichever applies), with a safety factor determined by the DoD Component, may be used to replace these distances. Calculated case fragment maximum throw distances for selected munitions are given in the Fragmentation Database that is located on the DDESB secure Web page. A snapshot of this database is included in Reference (d). (Tables V5.E3.T1. and V5.E3.T2., as well as the Fragmentation Database and its snapshot in Reference (d), are for individual items. These distances do not directly apply to stacks of munitions. Further, these throw distances do not consider fragments that are produced by sections of nose plugs, base plates, boattails, or lugs. These fragments are sometimes referred to as "rogue" fragments. In addition, shaped charge jets or slugs from directed energy munitions can travel significantly greater distances than case fragments; therefore, these munitions require specific analysis.)
- V5.E3.2.2.2.1. "Rogue" fragments can travel significantly greater distances (> 10,000 ft [3,048 m]) than those shown in Tables V5.E3.T1. and V5.E3.T2, the Fragmentation Database, and its snapshot in Reference (d). Care must be taken either to properly orient the munition (e.g., lugs or strongbacks and nose or tail plate sections oriented away from personnel locations), or to minimize or eliminate the hazard of rogue fragments (e.g., sandbagging the munition prior to detonation).
 - V5.E3.2.2.2.2. For multiple munitions' detonation, the preferred approach is:
- V5.E3.2.2.2.2.1. Place the munitions in a single layer with their sides touching such that their axis is horizontal.
- V5.E3.2.2.2.2.2.2. Place the munitions so that the nose of each munition is pointing in the same direction.
- V5.E3.2.2.2.2.3. Orient the munitions so that lugs or strongbacks and nose or tail plate sections are facing away from areas to be protected.
- V5.E3.2.2.2.2.4. Initiate the stack detonation so that all munitions detonate simultaneously.
- V5.E3.2.2.2.3. Use the following when the procedures outlined in subparagraphs V5.E3.2.2.2.2.1. through V5.E3.2.2.2.2.4. cannot be met:
- V5.E3.2.2.2.3.1. If the orientation of potential rogue fragments cannot be controlled, fragment ranges must be evaluated on a case-by-case basis.
- V5.E3.2.2.2.3.2. If the orientation of the potential rogue fragments can be controlled, then the ranges given in the Fragmentation Database and its snapshot in Reference (d)

shall be increased by 33 percent to account for the interaction effects and/or non-design mode initiation.

V5.E3.2.2.2.3.3. If detonations involve stacks of mixed munitions, evaluate the distance for each munition separately using the procedures in subparagraph V5.E3.2.2.2. and select the largest distance.



<u>Table V5.E3.T1</u>. <u>Default Maximum Case Fragment Distances</u> <u>Versus Diameter for Intentional Detonations</u>^{a, b}

	Maximum Fragment Distance (MFD) ^c			
Diameter	Robust ^d	Extremely Heavy Case ^e	Non-robust ^f	
(in)	(ft)	(ft)	(ft)	
[mm]	[m]	[m]	[m]	
0.1	100	178	131	
2.54	30.5	54.2	40.0	
0.2	136	285	248	
5.08	41.4	86.9	75.6	
0.3	214	376	349	
7.62	65.1	114.6	106.4	
0.4	290	458	439	
10.16	88.5	139.5	133.7	
0.5	365	533	519	
12.70	111.3	162.4	158.4	
0.6	438	603	593	
15.24	133.5	183.9	180.9	
0.7	509	670	661	
17.78	155.1	204.3	201.7	
0.8	578	734	725	
20.32	176.1	223.8	221.0	
0.9	645	796	784	
22.86	196.6	242.5	239.1	
1.0	711	855	840	
25.40	216.5	260.5	256.1	
1.5	1,016	1,127	1,079	
38.10	309.4	343.5	328.9	
2.0	1,290	1,371	1,270	
50.80	392.8	418.0	387.3	
2.5	1,539	1,597	1,430	
63.50	468.7	486.7	436.2	
3.0	1,769	1,808	1,568	
76.20	538.6	551.1	478.2	
3.5	1,983	2,009	1,688	
88.90	603.5	612.2	514.9	
4.0	2,182	2,200	1,795	
101.60	664.2	670.6	547.6	
4.5	2,369	2,384	1,892	
114.30	721.1	726.7	576.9	
5.0	2,546	2,562	1,979	
127.00	774.9	780.9	603.5	

<u>Table V5.E3.T1</u>. <u>Default Maximum Case Fragment Distances</u> <u>Versus Diameter for Intentional Detonations</u>, a, b Continued

	Maximum Fragment Distance (MFD) ^c		
Diameter	Robust ^d	Extremely Heavy Case ^e	Non-robust ^f
(in)	(ft)	(ft)	(ft)
[mm]	[m]	$\lceil m \rceil$	$\lceil m \rceil$
5.5	2,713	2,734	2,058
139.70	825.8	833.3	627.7
6.0	2,872	2,901	2,131
152.40	874.2	884.2	650.0
6.5	3,024	3,064	2,198
165.10	920.3	933.9	670.5
7.0	3,169	3,223	2,261
177.80	964.4	982.3	689.5
7.5	3,307	3,378	2,319
190.50	1,006.6	1,029.6	707.3
8.0	3,440	3,530	2,373
203.20	1,047.1	1,075.9	723.8
8.5	3,568	3,679	2,424
215.90	1,086.0	1,121.3	739.3
9.0	3,691	3,825	2,472
228.60	1,123.4	1,165.9	753.9
9.5	3,810	3,969	2,517
241.30	1,159.5	1,209.7	767.6
10.0	3,924	4,110	2,559
254.00	1,194.4	1,252.8	780.6
10.5	4,035	4,249	2,599
266.70	1,228.0	1,295.2	792.9
11.0	4,142	4,386	2,637
279.40	1,260.6	1,336.9	804.5
11.5	4,246	4,521	2,674
292.10	1,292.2	1,378.1	815.5
12.0	4,347	4,654	2,708
304.80	1,322.8	1,418.6	826.0
12.5	4,444	4,786	2,741
317.50	1,352.5	1,458.7	836.0
13.0	4,539	4,916	2,772
330.20	1,381.3	1,498.2	845.5
13.5	4,631	5,044	2,802
342.90	1,409.4	1,537.3	854.6
14.0	4,721	5,170	2,830
355.60	1,436.7	1,575.9	863.3

<u>Table V5.E3.T1</u>. <u>Default Maximum Case Fragment Distances</u> <u>Versus Diameter for Intentional Detonations</u>, a, b Continued

	Maximum Fragment Distance (MFD) ^c		
Diameter	Robust ^d	Extremely Heavy Case ^e	Non-robust ^f
(in)	(ft)	(ft)	(ft)
[mm]	$\lceil m \rceil$	$\lceil m \rceil$	[m]
14.5	4,808	5,296	2,857
368.30	1,463.2	1,614.1	871.6
15.0	4,893	5,419	2,883
381.00	1,489.1	1,651.8	879.6
16.0	5,057	5,663	2,933
406.40	1,538.9	1,726.2	894.5
18.0	5,362	6,137	3,020
457.20	1,631.5	1,870.5	921.1
20.0	5,640*	6,594*	3,095*
508.00	1,716.2*	2,009.9*	944.0*
22.0	5,896*	7,037*	3,160*
558.80	1,794.0*	2,144.9*	963.9*
24.0	6,133*	7,467*	3,217*
609.60	1,866.0*	2,276*	981.4*
26.0	6,353*	7,886*	3,268*
660.40	1,932.8*	2,403.7*	996.8*
28.0	6,558*	8,295*	3,312*
711.20	1,995.2*	2,528.3*	1,010.5*
30.0	6,750*	8,695*	3,352*
762.00	2,053.6*	2,650.1*	1,022.7*
35.0	7,182*	9,659*	3,435*
889.00	2,184.9*	2,943.9*	1,047.9*
40.0	7,557*	10,580*	3,499*
1,016.00	2,298.9*	3,224.6*	1,067.4*
45.0	7,887*	11,465*	3,549*
1,143.00	2,399.2	3,494.3*	1,082.7*
50.0	8,180*	12,319*	3,588*
1,270.00	2,488.3*	3,754.7*	1,094.7*
55.0	8,443*	13,146*	3,619*
1,397.00	2,568.2	4,006.8*	1,104.2*
60.0	8,680*	13,950*	3644*
1,524.00	2,640.3*	4,251.8*	1,111.7*

^{* =} Extrapolated

a Use of equations given in footnotes d, e, and f to determine other diameter/MFD combinations is allowed.

b See subparagraph V5.E3.2.2.2.2. for ranges associated with multiple munitions detonation.

<u>Table V5.E3.T1</u>. <u>Default Maximum Case Fragment Distances</u> <u>Versus Diameter for Intentional Detonations</u>, a, b Continued

С	These calculated fragment throw distances are for individual munitions and do not apply to stacks.		
	They also do not address "rogue" (non-case) fragments that can be produced from sections of nose		
	plugs, base plates, boattails, or lugs. Rogue fragments can travel to significantly greater distances		
	(i.e., > 10,000 ft [3,048 m]) than those shown. Care must be taken to prop	erly orient the munition	
	or take other measures to minimize rogue fragment hazards.		
d	Robust munitions are defined in Volume 8.		
	English Equations (EQNs) (MFD in ft, Diameter (D) in inches; In is natural	al logarithm, exp [x] is	
	$\underline{e^{x}}$		
	$\overline{MFD} = 711 * D^{(0.91 - 0.073*ln(D))}$	EQN V5.E3.T1-1	
	$D = \exp[6.233 - \{128.804 - 13.699*ln(MFD)\}^{1/2}]$	EQN V5.E3.T1-2	
	Metric EQNs (MFD in m, Diameter (D) in millimeters (mm); ln is natural	logarithm, exp $[x]$ is e^x)	
	$MFD = 5.318*D^{(1.382-0.073*ln(D))}$	EQN V5.E3.T1-3	
	$D = exp[9.467 - \{112.531 - 13.699*ln(MFD)\}^{1/2}]$	EQN V5.E3.T1-4	
e	Extremely heavy case munitions are defined in Volume 8.		
	English EQNs (MFD in ft, Diameter (D) in inches)		
	$MFD = 854.8*D^{0.682}$	EQN V5.E3.T1-5	
	$D = (5.0243E-05)*MFD^{1.4663}$	EQN V5.E3.T1-6	
	Metric EQNs (MFD in m, Diameter (D) in mm)		
	$MFD = 28.693 * D^{0.682}$	EQN V5.E3.T1-7	
	$D = (7.2862E-03)*MFD^{1.4663}$	EQN V5.E3.T1-8	
f	Non-robust munitions are defined in Volume 8.		
	English EQNs (MFD in ft, Diameter (D) in inches; ln is natural logarithm, exp [x] is e ^x)		
	$MFD = 840*D^{(0.645 - 0.07*ln(D))}$	EQN V5.E3.T1-9	
	$D = \exp[4.607 - \{117.417 - 14.286*\ln(MFD)\}^{1/2}]$	EQN V5.E3.T1-10	
	Metric EQNs (MFD in m, Diameter (D) in mm; In is natural logarithm, ex	$p[x]$ is e^x)	
	$MFD = 15.278 * D^{(1.098 - 0.07*ln(D))}$	EQN V5.E3.T1-11	
	$D = exp[7.842 - \{100.448 - 13.699*ln(MFD)\}^{1/2}]$	EQN V5.E3.T1-12	

<u>Table V5.E3.T2</u>. <u>Default Maximum Case Fragment Distances</u> <u>Versus Net Explosive Weight (NEW) for Intentional Detonations</u>^{a, b}

	MFD ^c		
NEW	Robust ^d	Extremely Heavy Case ^e	Non-robust ^f
(lbs)	(ft)	(ft)	(ft)
[kg]	[m]	[m]	[m]
0.01	587	150	678
0.005	179.2	45.6	206.9
0.015	747	379	756
0.007	228.0	115.6	230.7
0.02	861	542	811
0.009	262.5	165.2	247.5
0.03	1,021	772	889
0.014	311.3	235.1	271.2
0.04	1,134	934	944
0.018	345.9	284.8	288.0
0.05	1,222	1,061	987
0.023	372.7	323.3	301.1
0.06	1,294	1,164	1,022
0.027	394.6	354.7	311.8
0.07	1,355	1,251	1,051
0.032	413.1	381.3	320.8
0.08	1,408	1,327	1,077
0.036	429.2	404.3	328.6
0.09	1,454	1,393	1,099
0.041	443.3	424.7	335.5
0.1	1,496	1,453	1,120
0.045	456.0	442.8	341.7
0.15	1,656	1,682	1,197
0.068	504.7	512.8	365.4
0.2	1,769	1,845	1,253
0.091	539.3	562.4	382.2
0.3	1,929	2,075	1,330
0.14	588.1	632.3	405.9
0.4	2,043	2,237	1,386
0.18	622.6	682.0	422.7
0.5	2,131	2,364	1,428
0.23	649.5	720.5	435.8
0.6	2,202	2,467	1,463
0.27	671.4	751.9	446.5
0.7	2,263	2,554	1,493
0.32	689.9	778.5	455.5

<u>Table V5.E3.T2.</u> <u>Default Maximum Case Fragment Distances</u> <u>Versus Net Explosive Weight (NEW) for Intentional Detonations, a, b</u> Continued

	MFD ^c		
NEW	Robust ^d	Extremely Heavy Case ^e	Non-robust ^f
(lbs)	(ft)	(ft)	(ft)
[kg]	[m]	[m]	$\lceil m \rceil$
0.8	2,316	2,630	1,519
0.36	706.0	801.5	463.3
0.9	2,362	2,696	1,541
0.41	720.1	821.9	470.2
1.0	2,404	2,756	1,561
0.45	732.8	840.0	476.4
1.5	2,564	2,985	1,639
0.68	781.5	910.0	500.1
2	2,677	3,148	1,694
0.91	816.1	959.6	516.9
3	2,837	3,378	1,772
1.36	864.8	1,029.5	540.6
4	2,951	3,541	1,827
1.81	899.4	1,079.2	557.5
5	3,039	3,667	1,870
2.27	926.2	1,117.7	570.5
6	3,111	3,770	1,905
2.72	948.1	1,149.1	581.2
7	3,172	3,857	1,935
3.18	966.7	1,175.7	590.2
8	3,224	3,933	1,960
3.63	982.7	1,198.7	598.0
9	3,271	3,999	1,983
4.08	996.9	1,219.0	604.9
10	3,312	4,059	2,003
4.54	1,009.5	1,237.2	611.1
15	3,472	4,288	2,081
6.80	1,058.3	1,307.2	634.8
20	3,586	4,451	2,136
9.07	1,092.9	1,356.8	651.6
30	3,746	4,681	2,214
13.61	1,141.6	1,426.7	675.3
50	3,947	4,970	2,312
22.68	1,203.0	1,514.9	705.2
70	4,080	5,160	2,376
31.75	1,243.4	1,572.9	724.9

<u>Table V5.E3.T2.</u> <u>Default Maximum Case Fragment Distances</u> <u>Versus Net Explosive Weight (NEW) for Intentional Detonations</u>, ^{a, b} Continued

	MFD ^c		
NEW	Robust ^d	Extremely Heavy Case ^e	Non-robust ^f
(lbs)	(ft)	(ft)	(ft)
[kg]	[m]	[m]	[m]
100	4,221	5,362	2,445
45.36	1,286.3	1,634.4	745.8
150	4,381	5,592	2,522
68.04	1,335.1	1,704.4	769.5
200	4,494	5,754	2,578
90.72	1,369.6	1,754.0	786.3
300	4,654	5,984	2,655
136.08	1,418.4	1,823.9	810.0
500	4,856	6,273	2,753
226.80	1,479.8	1,912.0	839.9
700	4,988	6,463	2,818
317.51	1,520.2	1,970.1	859.6
1,000	5,129	6,665	2,886
453.59	1,563.1	2,031.6	880.5
1,500	5,289*	6,895*	2,964*
680.39	1,611.8*	2,101.6*	904.2*
2,000	5,403*	7,057*	3,019*
907.18	1,646.4*	2,151.2*	921.0*
3,000	5,563*	7,287*	3,097*
1,360.8	1,695.1*	2,221.1*	944.7*
5,000	5,764*	7,576*	3,195*
2,268.0	1,756.5*	2,309.2*	974.6*
7,000	5,897*	7,766*	3,259*
3,175.1	1,797.0*	2,367.3*	994.3*
10,000	6,037*	7,968*	3,328*
4,535.9	1,839.9*	2,428.8*	1,015.2*
15,000	6,197*	8,198*	3,406*
6,803.9	1,888.6*	2,498.8*	1,038.9*
20,000	6,311*	8,360*	3,461*
9,071.8	1,923.2*	2,548.4*	1,055.7*
* = Extrapolated			

a Use of equations given in footnotes d, e, and f to determine other NEW/MFD combinations is allowed.

b See subparagraph V5.E3.2.2.2.2. for ranges associated with multiple munitions detonation.

<u>Table V5.E3.T2.</u> <u>Default Maximum Case Fragment Distances</u> <u>Versus Net Explosive Weight (NEW) for Intentional Detonations</u>, ^{a, b} Continued

c	These calculated fragment throw distances are for individual munitions and do no	ot apply to stacks.		
	They also do not address "rogue" (non-case) fragments that can be produced from sections of nose			
	plugs, base plates, boattails or lugs. Rogue fragments can travel to significantly a			
	(i.e., > 10,000 ft [3,048 m]) than those shown. Care must be taken to properly or	ient the munition or		
-	take other measures to minimize rogue fragment hazards.			
d	Robust munitions are defined in Volume 8.			
	English EQNs (MFD in ft, NEW (W) in lbs; ln is natural logarithm, exp [x] is e ^x)			
	MFD = 2404 + 394.5*ln(W)	EQN V5.E3.T2-1		
	$W = \exp[(MFD - 2404)/394.5]$	EQN V5.E3.T2-2		
	Metric EQNs (MFD in m, NEW (W) in kg; ln is natural logarithm, exp $[x]$ is e^x)			
	MFD = 827.8 + 120.2*ln(W)	EQN V5.E3.T2-3		
	W = exp[(MFD - 827.8)/120.2]	EQN V5.E3.T2-4		
e	Extremely heavy case munitions are defined in Volume 8.			
	English EQNs (MFD in ft, NEW (W) in lbs; ln is natural logarithm, exp [x] is e ^x)			
	MFD = 2756 + 565.9*ln(W)	EQN V5.E3.T2-5		
	$W = \exp[(MFD - 2756)/565.9]$	EQN V5.E3.T2-6		
	Metric EQNs (MFD in m, NEW (W) in kg; ln is natural logarithm, exp [x] is e^x)			
	MFD = 976.4 + 172.5*ln(W)	EQN V5.E3.T2-7		
	W = exp[(MFD - 976.4)/172.5]	EQN V5.E3.T2-8		
f	Non-robust munitions are defined in Volume 8.			
	English EQNs (MFD in ft, NEW (W) in lbs; ln is natural logarithm, exp [x] is e ^x)			
	MFD = $1561.3 + 191.8*ln(W)$, with a minimum distance of 100 ft	EQN V5.E3.T2-9		
	$W = \exp[(MFD - 1561.3)/191.8]$	EQN V5.E3.T2-10		
	Metric EQNs (MFD in m, NEW (W) in kg; In is natural logarithm, exp $[x]$ is e^x)			
	MFD = 522.6 + 58.5*ln(W), with a minimum distance of 30.5 m	EQN V5.E3.T2-11		
	W = exp[(MFD - 522.6)/58.5]	EQN V5.E3.T2-12		

V5.E3.2.3. <u>EOD Operations</u>

V5.E3.2.3.1. Nonessential Personnel

- V5.E3.2.3.1.1. EOD operational responses require the application of public withdrawal distances to all nonessential personnel per Table V1.E10.T410.
- V5.E3.2.3.1.2. EOD operations or demonstrations conducted on ranges require minimum separation distances (see paragraph V5.E3.2.2.) for nonessential personnel.
- V5.E3.2.3.2. <u>Essential Personnel</u>. EOD training operations, or operations involving demolition of AE, do not require minimum separation distances for essential personnel. The onsite DoD authority shall determine adequate protection for essential personnel.
- V5.E3.2.3.3. <u>EOD Proficiency Training Ranges</u>. EOD proficiency-training ranges are limited to a maximum of 5 lbs [2.27 kg] of demolition explosives (e.g., bare charges or items without a fragment hazard).
- V5.E3.2.3.3.1. <u>Separation Distances</u>. Facilities that require inhabited building distance (IBD), public traffic route distance (PTRD), and ILD protection must be located at the following minimum distances from the destruction point:
- V5.E3.2.3.3.1.1. If the destruction point is at least 500 ft [152.4 m] from these facilities, a 5-lb [2.27 kg] NEWQD limit applies.
- V5.E3.2.3.3.1.2. If the destruction point is less than 500 ft [152.4 m], but 300 ft [91.4 m] or more from these facilities, a 2.5-lb [1.13-kg] NEWQD limit applies.
- V5.E3.2.3.3.1.3. If the destruction point is less than 300 ft [91.4 m], but 200 ft [61 m] or more from these facilities, a 1.25-lb [0.57-kg] NEWQD limit applies.
- V5.E3.2.3.3.2. <u>Barricading of Destruction Point</u>. If the EOD Proficiency Training Range provides the 500-ft [152.4-m] protection distance specified in subparagraph V5.E3.2.3.3.1.1., then no barricading of the destruction point is required. If the EOD Proficiency Training Range provides less than 500-ft [152.4-m] protection distance, then the range's destruction point shall be constructed to control ejection of debris by:
- V5.E3.2.3.3.2.1. Constructing a barricade with two entrances, which surrounds the destruction point, that is the equivalent of at least two side-to-side sandbags, is at least 6-ft [1.83-m] high, and is constructed within about 10 ft [3.05 m] of the destruction point.
- V5.E3.2.3.3.2.2. Locating the barricade entrances at 180 degrees separation. These entrances shall be barricaded, as described in subparagraph V5.E3.2.3.3.2.1, to effectively block all debris.

- V5.E3.2.3.3.3. <u>Use of Items With a Fragment Hazard</u>. EOD proficiency training ranges used with other than bare charges or non-fragment producing items shall meet the requirements of paragraphs V5.E3.2.1. and V5.E3.2.2.
- V5.E3.2.3.3.4. <u>Use of Explosively Operated Tool Kits</u>. EOD proficiency training ranges on which explosively operated tool kits are used on inert AE only require 100-ft [30.5-m] separation distance between the destruction point and facilities that require IBD, PTRD, and ILD protection. The site shall be barricaded per subparagraph V5.E3.2.3.3.2.
- V5.E3.2.4. <u>Live-fire Demonstrations and Disposal Operations</u>. The appropriate DoD authority shall determine, on a case-by-case basis:
- V5.E3.2.4.1. Essential personnel required for the live-fire demonstrations or disposal operations.
- V5.E3.2.4.2. Other range safety considerations (e.g., personnel withdrawal distances and acceptable exposures).

ENERGETIC LIQUIDS

V5.E4.1. <u>SCOPE AND APPLICATION</u>

- V5.E4.1.1. This enclosure applies to the storage of energetic liquids, listed in Table V5.E4.T+3., in all types of containers, including rocket and missile tankage. Laboratory quantities shall be stored and handled as prescribed by the controlling DoD Component. The required QD in this enclosure are only based on the energetic liquids' energetic reaction (blast overpressure and container fragmentation). These QD requirements do not consider the toxicity or potential down-wind hazard. Therefore, QD may not be the only factor that needs to be considered when selecting a location for storage and operations of energetic liquids.
- V5.E4.1.2. This enclosure does not govern the storage or handling of energetic liquids for uses other than in space launch vehicles, rockets, missiles, associated static test apparatus, and AE.

V5.E4.2. CONCEPT

- V5.E4.2.1. These QD standards were developed on the premise that the controlling DoD Component shall ensure that the materials of construction are compatible with the energetic liquids, facilities are of appropriate design, fire protection and drainage control techniques are employed, and other specialized controls (e.g., nitrogen padding, blanketing, and tank cooling) are used, when required.
- V5.E4.2.2. When additional hazards associated with AE are involved, the safety distances prescribed in other enclosures of this volume, as well as other volumes of this Manual, shall be applied, as required.
- V5.E4.2.3. These standards are based upon the estimated credible damage resulting from an incident, without considering probabilities or frequency of occurrence.

V5.E4.3. DETERMINATION OF ENERGETIC LIQUIDS QUANTITY

V5.E4.3.1. The total quantity of energetic liquids in a tank, drum, cylinder, or other container shall be the net weight of the energetic liquids contained therein. Quantity of energetic liquids in the associated piping must be included to the points that positive means are provided for interrupting the flow through the pipe, or interrupting a reaction in the pipe in the event of an incident.

V5.E4.3.2. When the quantities of energetic liquids are given in gallons [liters], the conversion factors given in Table V5.E4.T24. may be used to determine the quantity in pounds [kg].

V5.E4.4. MEASUREMENT OF SEPARATION DISTANCES

- V5.E4.4.1. Measure from the closest controlling hazard source (e.g., containers, buildings, segment, or positive cutoff point in piping).
- V5.E4.4.2. Measure from the nearest container or controlling subdivision, when buildings containing a small number of cylinders or drums are present or when quantities of energetic liquids are subdivided effectively.

Table V5.E4.T13. Hazard Classifications and Minimum QD For Energetic Liquids

Energetic Liquid	OSHA/NFPA Fuel ^a or Oxidizer ^b Class	DoD Storage Hazard Class	Minimum QD ^c
H ₂ O ₂ , > 60%	3 or 4 ^d	5.1 (LA)	800° ft or Table V5.E4.T 5 7. 243.8° m or Table V5.E4.T 5 7.
IRFNA	3	8 (LA)	Table V5.E4.T 5 7.
N ₂ O ₄ /MON	2	2.3 (LA)	Table V5.E4.T 5 7.
LO ₂	N/A	2.2 (LA)	Table V5.E4.T68.
RP-1	II	3 (LB)	Table V5.E4.T46.
JP-10	II	3J (LB)	Table V5.E4.T46.
LH ₂	N/A	2.1 (LB)	Table V5.E4.T <mark>79</mark> .
N.H. > 640/	II	9 (I C)	800° ft or 300° ft or footnote g
$N_2H_4, > 64\%$	11	8 (LC)	243.8° m or 91.4° m or footnote g
Aerozine 50 (50%	I D	(1 (1-0)	800 ^e ft or 300 ^f ft or footnote g
N ₂ H ₄ /50% UDMH)	IΒ	6.1 (LC)	243.85 m or 91.4 m or footnote g
M 41 11 1 1	I.D.	(1)(I,C)	800 ^e ft or 300 ^f ft or footnote g
Methylhydrazine	IΒ	6.1 (LC)	243.8° m or 91.4° m or footnote g
UDMH	I B	6.1 (LC)	Table V5.E4.T46.
Ethylene Oxide	IA	2.3 (LD)	HD 1.1 QD ^h with TNT Equiv = 100%, or 800° ft or 300° ft HD 1.1 QD ^h with TNT Equiv = 100%, or 243.8° m or 91.4° m
Propylene Oxide	I A	3 (LD)	HD 1.1 QD ^h with TNT Equiv = 100%, or 800° ft or 300° ft HD 1.1 QD ^h with TNT Equiv = 100%, or 243.8° m or 91.4° m
Nitromethane	IC	3 (LE)	HD 1.1 QD with TNT Equiv = 100% ⁱ , or Table V5.E4.T46.
HAN	2	8 (LE)	800° ft or Table V5.E4.T \$ 7. 243.8° m or Table V5.E4.T \$ 7.
XM-46 (HAN Monopropellant)	N/A	1.3C (LE)	800° ft or use HD 1.3 QD 243.8° m or use HD 1.3 QD

Table V5.E4.T43. Hazard Classifications and Minimum QD For Energetic Liquids, Continued

OSHA/NFPA Fuel ^a or Oxidizer ^b Class	DoD Storage Hazard Class	Minimum QD ^c
III B	9 (LE)	HD 1.1 QD ^j with TNT Equiv = 100%, or 150^k ft or Table V5.E4.T46.
		HD 1.1 QD ^j with TNT Equiv = 100%, or 45.7^k m or Table V5.E4.T46.
4	2.3 (LE)	Table V5.E4.T 5 7.
4	2.3 (LE)	Table V5.E4.T 5 7.
4	2.2 (LE)	Table V5.E4.T 5 7.
N/A	1.1 D (LE)	HD 1.1 QD with TNT Equiv = 100%
	Fuel ^a or Oxidizer ^b Class III B 4 4 4	Fuel ^a or Oxidizer ^b Class Hazard Class 9 (LE) 4 2.3 (LE) 4 2.2 (LE) 4 2.2 (LE)

OSHA = Occupational Safety and Health Administration; NFPA = National Fire Protection Association; H_2O_2 = hydrogen peroxide; IRFNA = inhibited red fuming nitric acid; N_2O_4 = nitrogen tetroxide; MON = mixed oxides of nitrogen; LO_2 = liquid oxygen; RP = rocket propellant; JP = jet propellant; LH_2 = liquid hydrogen, N_2H_4 = hydrazine; UDMH = unsymmetrical dimethylhydrazine; HD = hazard division; TNT = trinitrotoluene; HAN = hydroxyl ammonium nitrate; ClF_3 = chlorine trifluoride; ClF_5 = chlorine pentafluoride; NG = nitroglycerin; TMETN = trimethylolethane trinitrate; DEGDN = diethylene glycol dinatrate; TEGDN = triethylene glycol dinitrate; BTTN = butane-trio-trinitrate

- Flammable or combustible liquid classification index based on flash point and boiling point versus criteria as specified in subpart 1910.106 of title 29, Code of Federal Regulations (CFR) (Reference (e)) and NFPA 30 (Reference (f)). Primary descriptor is a Roman numeral, possibly with an additional letter.
- b NFPA oxidizer classification index as described in NFPA 430 (Reference (g)). Descriptor is an ordinary number.
- c Positive measures for spill containment/control shall be taken for isolated storage of energetic liquids in accordance with applicable OSHA and NFPA guidance (referenced in Tables V5.E4.T46. through V5.E4.T68.). For flammable energetic liquids and liquid oxidizers where only minimum blast or fragment distances are specified, applicable OSHA and/or NFPA guidance referenced in Tables V5.E4.T46. and V5.E4.T57., respectively, should also be used.
- d H₂O₂ solutions of concentration greater than 91 percent are NFPA Class 4 oxidizers.
- e Should be used as a default value, unless otherwise hazard classified, when the material is packaged in small (non-bulk) shipping containers, portable ground support equipment, small aerospace flight vehicle propellant tanks, or similar pressure vessels that provide heavy confinement (burst pressure greater than 100 psi [690 kPa]).
- f Should be used as a default value, unless otherwise hazard classified, when the material is packaged in small (non-bulk) shipping containers (Department of Transportation (DoT) 5C or equivalent), portable ground support equipment, small aerospace flight vehicle propellant tanks, or similar pressure vessels providing a lower level of confinement (burst pressure less than or equal to 100 psi [690 kPa]) and if adequate protection from fragments is not provided from terrain, effective barricades, nets, or other physical means (lightweight building construction is not adequate). If protection from fragments is provided, use the IBD/PTRD "Protected" column of Table V5.E4.T79.
- g For large ready, bulk, or rest storage tanks (as defined in paragraphs V5.E4.5.7., V5.E4.5.9., and V5.E4.5.10.), use Table V5.E4.T79.
- h Where there is a reasonable risk of vapor cloud explosion of large quantities (for example, in bulk tank storage).

Table V5.E4.T43. Hazard Classifications and Minimum QD For Energetic Liquids, Continued

i	Technical grade nitromethane in unit quantities of 55 gallons [208.2 liters] or less in DoT-approved containers listed in subpart 173.202 of title 49, CFR (Reference (h)) may be stored as flammable liquids (Table V5.E4.T46.) provided the following apply: 1. Packages are stored only one tier high. 2. Packages are protected from direct rays of the sun. 3. Maximum storage life of 2 years, unless storage life tests indicate product continues to meet purchase specification. Such tests are to be repeated at 1-year intervals thereafter.
j	For underwater static test stands, when operated at hydrostatic pressure above 50 pounds per square inch gauge (psig) [345 kPa], or for propellant tanks or other vessels having burst pressures of greater than 100 psig [690 kPa] without acceptable pressure relief devices (unless otherwise hazard classified). For underwater test stands, the TNT equivalence (i.e., maximum credible event (MCE)) should include the total energetic liquids weight in all pumps and plumbing, as well as the weight of energetic liquids held in tankage (under the test cell hydrostatic pressure) unless acceptable mitigation measures such as fuel line detonation arrestors and/or fuel tank isolation/barricading are used (as determined by hazard analysis).
k	Should be used as a default value, unless otherwise hazard classified, when the material is packaged in small vehicle propellant tanks, small (non-bulk) shipping containers, portable ground support equipment, or similar pressure vessels that provide relatively heavy confinement (burst pressure between 50 – 100 psig [345 – 690 kPa]) without acceptable pressure relief devices.

Table V5.E4.T24. Factors to Use When Converting Energetic Liquid Densities^a

	Density	Temperature
Item	(lb/gallon)	degrees Fahrenheit (°F)
	[kg/liter]	degrees Celsius [°C]
CIE	14.8	77
ClF ₅	1.77	25.0
CIE	15.1	77
ClF ₃	1.81	25.0
E4h1 -111	6.6	68
Ethyl alcohol	0.79	20.0
E411	7.4	51
Ethylene oxide	0.89	10.6
E1 : (1: :1)	12.6	-306
Fluorine (liquid)	1.51	-187.8
11	11.9	77
HAN Monopropellants	1.43	25.0
XXXX 1 .: (25 25 20)	10.0 to 13.4	68
HAN solution (25 to 95 wt %)	1.20 to 1.61	20.0
	8.4	68
N_2H_4	1.01	20.0
TY 0 (000()	11.6	77
H ₂ O ₂ (90%)	1.39	25.0
ID 10	7.8	60
JP-10	0.93	15.6
***	0.59	-423
LH ₂	0.07	-252.8
1.0	9.5	-297
LO_2	1.14	-182.8
Monomethyl hydrazine	7.3	68
(MMH)	0.87	20.0
	12.1	68
N_2O_4	1.45	20.0
N. C. C.	12.8	-200
Nitrogen trifluoride	1.53	-128.9
711	9.5	68
Nitromethane	1.14	20.0
Out II III	10.3	77
Otto Fuel II	1.23	25.0
B 1 11	7.2	32
Propylene oxide	0.86	0.0
	12.9	77
IRFNA	1.55	25.0
1111 1111	1.00	23.0

Table V5.E4.T24. Factors to Use When Converting Energetic Liquid Densities, a Continued

Item		Density	Temperature		
		(lb/gallon)	(°F)		
		[kg/liter]	[°C]		
RP-1		6.8	68		
		0.81	20.0		
UDMH		6.6	68		
		0.79	20.0		
UDMH/ N ₂ H ₄		7.5	77		
		0.90	25.0		
a	Conversion of quantities of energetic liquids:				
	English EQNs				
	From gallons to lbs:	bs of energetic liquid = gallons*dens energetic liquid (lbs/gallon)	EQN V5.E4.T 24 -1		
	From lb/gallon to kg/liter:	lb/gallon = 8.345 kg/liter	EQN V5.E4.T 24 -2		
	Metric EQNs				
	From liters to kg:	g of energetic liquid = liters*density energetic liquid (kg/liter)	of EQN V5.E4.T 2 4-3		
	From kg/liter to lb/gallon:	kg/liter = 0.11983 lb/gallon	EQN V5.E4.T <mark>24</mark> -4		

V5.E4.5. HAZARD CLASSIFICATION OF ENERGETIC LIQUIDS

V5.E4.5.1. The main United Nations (UN) hazard classification designators for energetic liquids are indicated in subparagraph V5.E4.5.1.1. through V5.E4.5.1.8. The original liquid propellant hazard groups I - IV and compatibility groups (CGs) A - F are no longer used.

V5.E4.5.1.1. Class 1: Explosives.

V5.E4.5.1.2. Class 2: Compressed or liquefied gases.

V5.E4.5.1.3. Class 3: Flammable liquids.

V5.E4.5.1.4. Class 4: Flammable solids and self-reactive materials.

V5.E4.5.1.5. Class 5: Oxidizers.

V5.E4.5.1.6. Class 6: Toxic/infectious substances.

V5.E4.5.1.7. Class 8: Corrosive.

V5.E4.5.1.8. Class 9: Miscellaneous.

V5.E4.5.2. Because two energetic liquids might each be compatible with certain explosive AE stores, but incompatible with each other, a two-part CG designation is assigned to an

- energetic liquid. The design and logistics of modern weapons sometimes require that consideration be given to permitting storage or operations involving energetic liquids in a storage structure containing solid explosives. For example, it may be necessary to store hydrocarbon-fueled cruise missiles having high explosive warheads with fueled configurations not containing explosive warheads. Another example is the storage of liquid gun propellant with explosive AE components.
- V5.E4.5.2.1. The first element is the standard storage and transportation CG designation. The alpha designations are the same as the CG designations for UN Class 1 as given in Enclosure 6 of Volume 1. However, for storage and handling on DoD facilities, a CG may also be assigned to an energetic liquid in a Class other than Class 1. The absence of a CG indicates incompatibility with solid explosives.
- V5.E4.5.2.2. The second element is a new energetic liquid compatibility group (ELCG) designation. The ELCG applies to mixed storage of energetic liquids or AE containing energetic liquids. The ELCG is specified in parentheses as the last element of the hazard classification. The ELCG designations and definitions are:
- V5.E4.5.2.2.1. <u>LA</u>: Energetic liquids that are strong oxidizers, mainly of acidic character. These materials may cause or contribute to the combustion of other material, possibly resulting in serious flare fires or explosions. Includes, but is not limited to, N_2O_4 and MON, IRFNA, LO_2 , H_2O_2 , and gels, slurries, or emulsions of these chemicals.
- V5.E4.5.2.2.2. <u>LB</u>: Energetic liquids that are readily combustible when exposed to, or ignited in the presence of an oxidizing agent, but that are not strong reducing agents. Some may be hypergolic with group LA materials. Includes, but is not limited to, hydrocarbons such as kerosenes and strained ring ramjet fuels; LH₂; and gels, slurries, or emulsions of these chemicals.
- V5.E4.5.2.2.3. <u>LC</u>: Energetic liquids that are readily combustible when exposed to, or ignited in the presence of an oxidizing agent, and are also strong reducing agents. These will likely be hypergolic with group LA substances. Includes, but is not limited to, hydrazines and other amines; and gels, slurries, or emulsions of these chemicals.
- V5.E4.5.2.2.4. <u>LD</u>: Energetic liquids that act mainly as combustible fuels, similar to groups LB and LC, when exposed to or ignited in the presence of oxidizing agents but that may act as oxidizers in some combinations. They may be a monopropellant with the right catalyst, or may be pyrophoric and ignite upon release to the atmosphere. Examples are boranes and ethylene and propylene oxides.
- V5.E4.5.2.2.5. <u>LE</u>: Energetic liquids having characteristics that do not permit storage with any other energetic liquid. They may react adversely with either fuels (reducing agents) or oxidizers. Examples are nitromethane, nitrate ester-based formulations such as Otto Fuel II, liquid monopropellants containing HAN, halogen fluorides (ClF₃ and ClF₅) and fluorine, and gels, slurries, or emulsions of these chemicals.

- V5.E4.5.2.3. For mixing of energetic liquids:
 - V5.E4.5.2.3.1. Different energetic liquids in the same ELCG may be stored together.
- V5.E4.5.2.3.2. ELCG-LE may not be mixed with other ELCG or dissimilar ELCG-LE.
- V5.E4.5.2.3.3. Mixed storage is prohibited between energetic liquids of different ELCG designations with one exception. ELCG-LB and -LC should not be stored together, particularly when the majority of the material stored is ELCG-LB; however, mixed storage of ELCG-LB and -LC is permitted when operationally necessary.
- V5.E4.5.2.4. As an example, for the 1.3C(LE) hazard classification for HAN-based liquid gun propellant XM-46:
- V5.E4.5.2.4.1. "<u>C</u>": indicates the propellant can be stored in the same magazine with CG-C solid propellants. Because CG-C and CG-D can be mixed, CG-D high explosive projectiles could also be stored with the energetic liquid gun propellant.
- V5.E4.5.2.4.2. "<u>LE</u>": indicates that hydrocarbon fuel (e.g., JP-10), which is an ELCG-LB, would not be permitted in this storage scenario, because its ELCG-LB indicates incompatibility with ELCG-LE.
- V5.E4.5.3. Complete DoD hazard classification assignments for current energetic liquids are shown in Table V5.E4.T43. (Conversions for gallons of energetic liquids to pounds are provided in Table V5.E4.T24.)
- V5.E4.5.4. Each new energetic liquid, or new non-bulk packaging configuration of an energetic liquid, developed by a DoD Component or adopted for DoD use, must be examined and assigned a hazard classification per Army Technical Bulletin 700-2/Naval Sea Systems Command Instruction 8020.8B/Technical Order 11A-1-47/Defense Logistics Agency Regulations 8220.1 (Reference (i)).
- V5.E4.5.5. A different minimum distance may be assigned during the hazard classification process when the hazards of a particular new packaging configuration are not adequately addressed. This distance shall be indicated parenthetically, in hundreds of feet, as the first element of the hazard classification. For example, if a new liquid oxidizer pressure vessel configuration is hazard classified as (04)2.2(LA), then a minimum distance of 400 ft [122 m] would apply for IBD and PTRD, otherwise the prescribed liquid oxidizer QD criteria would apply.
- V5.E4.5.6. The predominant hazard of the individual energetic liquids at specific hazardous locations can vary depending upon the location of the energetic liquid storage and the operations involved. These locations are listed in subparagraphs V5.E4.5.6.1. and V5.E4.5.6.2. in the order of decreasing hazards.

- V5.E4.5.6.1. <u>Launch Pads</u>. Operations at these facilities are very hazardous because of the proximity of fuel and oxidizer to each other, the frequency of launchings, lack of restraint of the vehicle after liftoff, and the possibility of fallback with resultant dynamic mixing on impact. To compute the equivalent explosive weight for the launch pad, use Table V5.E4.T35. with the combined energetic liquids weight in the launch vehicle tanks and any energetic liquids in piping that are subject to mixing, except as indicated in subparagraph V5.E4.5.8.
- V5.E4.5.6.2. <u>Static Test Stands</u>. Operations at these facilities are less hazardous because test items are restrained and subject to better control than launch vehicles. As with launch pads, the proximity of fuel and oxidizer presents a significant hazard. To reduce this hazard, tankage should be separated and remotely located from the static test stand. The equivalent explosive weights of Table V5.E4.T35. shall be used, with the combined energetic liquids weight subject to mixing as determined by hazard analysis. The amount of energetic liquids held in run tanks can be excluded from consideration if the test stand meets all the following criteria, if applicable:
- V5.E4.5.6.2.1. All tanks are American Society of Mechanical Engineers (ASME) certified and maintained per ASME Boiler and Pressure Vessel Code, section VIII, Division 1 or Division 2 (Reference (j)).
- V5.E4.5.6.2.2. For cryogenic propellants, all tanks are constructed with double wall jacketing.
- V5.E4.5.6.2.3. Run tankage is protected from fragments produced by an engine malfunction.
- V5.E4.5.6.2.4. Both the fuel and oxidizer lines contain two (redundant), remotely-operated valves to shut off flow in the event of a malfunction.

<u>Table V5.E4.T35</u>. <u>Energetic Liquid Equivalent Explosive Weights</u>^{a, b, c, d, e}

F 4: I: :1	TNT Equivalence		
Energetic Liquids	Static Test Stands	Range Launch	
LO ₂ /LH ₂	See footnote f	See footnote f	
$LO_2/LH_2 + LO_2/RP-1$	Sum of (see footnote f for LO ₂ /LH ₂) + (10% for LO ₂ /RP-1)	Sum of (see footnote f for LO_2/LH_2) + (20% for $LO_2/RP-1$)	
LO ₂ /RP-1	10%	20% up to 500,000 lbs plus 10% over 500,000 lbs 20% up to 226,795 kg plus 10% over 226,795 kg	
IRFNA/UDMH ^g	10%	10%	
$N_2O_4/UDMH + N_2H_4^g$	5%	10%	
N ₂ O ₄ liquid oxidizer + polybutadiene-acrylic acid- acrolyonitrile (PBAN) solid fuel (Hybrid propellants)	15% ^h	15% ^h	
Nitromethane (alone or in combination)	100%	100%	
Otto Fuel II	100% ⁱ		
Ethylene Oxide	100% ^j	100% ^j	

- a The percentage factors given in this table are to be used to determine equivalent explosive weights of energetic liquids mixtures at static test stands and range launch pads when such energetic liquids are located aboveground and are unconfined except for their tankage. Other configurations shall be considered on an individual basis to determine equivalent explosive weights.
- b The equivalent explosive weight calculated by the use of this table shall be added to any non-nuclear explosive weight aboard before distances can be determined from Tables V3.E3.T1. and V3.E3.T5.
- c These equivalent explosive weights apply also for these substitutions:
 - 1. Alcohols or other hydrocarbons for RP-1.
 - 2. H₂O₂ for LO₂ (only when LO₂ is in combination with RP-1 or equivalent hydrocarbon fuel).
 - 3. MMH for N₂H₄, UDMH, or combinations of the two.
- d For quantities of energetic liquids up to but not over the equivalent explosive weight of 100 lbs [45.4 kg] of AE, the distance shall be determined on an individual basis by the DoD Component. All personnel and facilities, whether involved in the operation or not, shall be protected by operating procedures, equipment design, shielding, barricading, or other suitable means.
- e Distances less than intraline are not specified. Where a number of prepackaged energetic liquid units are stored together, separation distance to other storage facilities shall be determined on an individual basis by the DoD Component, taking into consideration normal hazard classification procedures.

<u>Table V5.E4.T35</u>. Energetic Liquid Equivalent Explosive Weights, a, b, c, d, e Continued

- f For siting launch vehicles and static test stands, equivalent explosive weight is the larger of:

 1. The weight equal to 8W^{2/3} [4.13Q^{2/3}] where W [Q] is the weight of LO₂/LH₂; or

 2. 14 percent of the LO₂/LH₂ weight.

 For these calculations, use the total weight of LO₂/LH₂ present in the launch vehicle, or the total weight in test stand run tankage and piping for which there is no positive means to prevent mixing in credible accidents.

 When it can be reliably demonstrated that the MCE involves a lesser quantity of energetic liquids subject to involvement in a single reaction, the lesser quantity may be used in determining the equivalent explosive weight. When siting is based on a quantity less than the total energetic liquids present, the MCE and associated explosive yield analysis must be documented in an approved site plan (section V1.E5.1.).

 g These are hypergolic combinations.

 h The equivalent explosive weight of the hybrid rocket system N₂O₄ liquid oxidizer combined with PBAN solid fuel was evaluated as 15 percent for an explosive donor accident scenario, 5 percent for a high-velocity impact scenario, and less than 0.01 percent (negligible) for static mixing (tower drop) failures (Air Force Rocket Propulsion Laboratory AFRPL-TR-67-124 (Reference (k))).

 i See footnote j of Table V5.E4.T+3.
- V5.E4.5.7. Ready storage is relatively close to the launch and static test stands; normally it is not involved directly in feeding the engine as in the case with run tankage, which is an integral part of all launch and test stand operations. The equivalent explosive weights of Table V5.E4.T35. shall be used with the combined energetic liquids weight subject to mixing if the facility design does not guarantee against fuel and oxidizer mixing and against detonation propagation to, or initiation at, the ready storage facility when an accident occurs at the test stand, on the ground at the launch pad, or at the ready storage areas. Otherwise, fire and fragment hazards shall govern (Tables V5.E4.T43., V5.E4.T46., V5.E4.T57., V5.E4.T68., and V5.E4.T79.).
- V5.E4.5.8. For cold-flow test operations, fire and fragment hazards govern (Tables V5.E4.T43., V5.E4.T46., V5.E4.T57., V5.E4.T68., and V5.E4.T79.) if the design is such that the system is closed except for approved venting; is completely airtight; fuel and oxidizer never are employed concurrently; and each has a completely separate isolated system and fitting types to preclude intermixing, and the energetic liquids are of required purity. Otherwise, equivalent explosive weights (Table V5.E4.T35.) shall be used with the combined energetic liquids weight.
- V5.E4.5.9. Bulk storage is the most remote storage with respect to launch and test operations. It consists of the area, tanks, and other containers therein, used to hold energetic liquids for supplying ready storage and, indirectly, run tankage where no ready storage is available. Fire and fragment hazards govern (Tables V5.E4.T43., V5.E4.T46., V5.E4.T57., V5.E4.T68., and V5.E4.T79.) except in special cases as indicated in Tables V5.E4.T13. and V5.E4.T35.
- V5.E4.5.10. Rest storage is temporary-type storage and most closely resembles bulk storage. It is a temporary parking location for barges, trailers, tank cars, and portable hold tanks used for topping operations when these units actually are not engaged in the operation, and for such vehicles when they are unable to empty their cargo promptly into the intended storage container. Fire and fragment hazards govern (Tables V5.E4.T43., V5.E4.T46., V5.E4.T57., V5.E4.T68.,

See footnote h of Table V5.E4.T+3.

and V5.E4.T⁷⁹.) except in special cases as indicated in Tables V5.E4.T¹³. and V5.E4.T³⁵. The transporter becomes a part of that storage to which it is connected during energetic liquids transfer.

V5.E4.5.11. Run tankage (operating tankage) consists of the tank and other containers and associated piping used to hold the energetic liquids for direct feeding into the engine or device during operation. The contents of properly separated "run tanks" (operating tankage) and piping are normally considered on the basis of the pertinent hazards for the materials involved, except for quantities of incompatible materials that are or can be in a position to become mixed. Equivalent explosive weights shall be used (Table V5.E4.T35.) for quantities of such materials subject to mixing unless provisions of subparagraphs V5.E4.5.6.2.1. through V5.E4.5.6.2.4. are satisfied.

V5.E4.5.12. A 25-ft [7.6-m] clear zone to inhabited buildings shall be maintained, as a minimum, on each side of pipelines used for energetic liquids (excluding flammable or combustible liquids that exhibit normal fire hazards such as RP-1, JP-10, and Otto Fuel II). Tables V5.E4.T43., V5.E4.T57., V5.E4.T68., and V5.E4.T79. apply, as appropriate.

<u>Table V5.E4.T46</u>. <u>QD Criteria for OSHA/NFPA Class I-III Flammable and Combustible Energetic Liquids Storage in Detached Buildings or Tanks</u>^{a, b}

	0 4'4	IBD/PTRD	ILD/Aboveground Intermagazine Distance (IMD)
	Quantity	(ft)	(ft)
		[m]	[m]
Į	Unlimited ^c	50 ^{d, e} 15.2 ^{d, e}	Footnote f
a	apply (except for further gu	nes for diking, tank or container construction, to for Class III B combustible liquids, e.g., Otto didance on liquid storage and fire protection.	Fuel II). Refer to References (e) and (f)
b	flammable ar	erences (e) and (f) for definition and explanation and combustible liquids.	
d e	Guidelines on interior storage configuration (for container storage inside buildings) also apply with these exceptions: 1. If the storage building is located at least 100 ft [30.5 m] from any exposed building (under the direct jurisdiction of a fire protection organization) or property line; or 2. If the storage building is located at least 200 ft [61 m] from any exposed building (not under the direct jurisdiction of a fire protection organization) or property line; or 3. For combustible liquids that will not exhibit sustained burning in bulk form, e.g., Otto Fuel II, as determined through American Society for Testing and Materials D 92 Standard Test Method for Flash and Fire Points by Cleveland Open Cup or comparable testing. Refer to References (e) and (f) for further guidance on liquid storage and fire protection.		
f	For flammable liquids container storage inside of a building, ILD/aboveground IMD is 50 ft [15.2 m] (except as in footnote d), or for adjacent incompatible oxidizer storage, distances specified for energetic liquid oxidizers (Table V5.E4.T57.) or oxygen (Table V5.E4.T68.). For flammable liquids storage in fixed or large portable tanks, ILD/aboveground IMD is either (1) for compatible energetic liquids, equal to one-sixth of the sum of the diameters of the two adjacent tanks, or distances specified in footnote e for adjacent container storage inside of a building; or (2) for adjacent incompatible oxidizer storage, distances specified for energetic liquid oxidizers (Table V5.E4.T57.) or oxygen (Table V5.E4.T68.). Earth-covered magazines (ECMs) may be used to their physical capacity for storing flammable energetic liquids provided they comply with the construction and siting requirements of Volume 2, Enclosure 5, and Volumes 3, 4, and 5, respectively, for HD		

V3.E3.T4. and V3.E3.T6.

1.1. ECMs must be sited for a minimum of 100 lbs [45.4 kg] of HD 1.1 items using Tables

<u>Table V5.E4.T\$7</u>. QD Criteria for Energetic Liquid Oxidizer (Excluding LO₂)
<u>Storage in Detached Buildings or Tanks</u>^{a, b}

	Quantity	IBD/PTRD/ILD/
NFPA Oxidizer		Aboveground IMD
Class ^c	(lbs)	(ft)
	[kg]	[m]
2	up to 600,000	50
<u> </u>	up to 227,154	15.2
3	up to 400,000	75
	up to 181,436	22.9
1 6	<u>≤</u> 50	75
4 ^{d, e, f}	<u>≤</u> 22.7	15.2
	70	76
	31.8	23.1
	100	79
	45.4	24.1
	150	84
	68.0	25.7
	200	89
	90.7	27.2
	300	98
	136.1	29.9
	500	114
	226.8	34.8
	700	128
	317.5	39.0
	1,000	147
	453.6	44.7
	1,500	175
	680.4	53.2
	2,000	200
	907.2	60.9
	3,000	246
	1,360.8	74.9
	5,000	328
	2,268.0	100.0
	7,000	404
	3,175.1	123.0
	10,000	510
	4,535.9	155.4

<u>Table V5.E4.T\$7</u>. <u>QD Criteria for Energetic Liquid Oxidizer (Excluding LO₂)</u> <u>Storage in Detached Buildings or Tanks</u>, ^{a, b} Continued

NED LO : II	Quantity	IBD/PTRD/ILD/		
NFPA Oxidizer		Aboveground IMD		
Class ^c	(lbs)	(ft)		
	[kg]	[m]		
4 ^{d, e, f}	15,000	592		
4 ^{a, c, 1}	6,803.9	180.4		
	20,000	651		
	9,071.8	198.5		
	30,000	746		
	13,607.7	227.3		
	50,000	884		
	22,679.5	269.5		
	70,000	989		
	31,751.3	301.5		
	100,000	1,114		
	45,359.0 339.5			
	150,000 1,275			
	68,038.5			
	200,000 1,404			
	90,718.0 427.8			
	300,000 1,607			
	136,077.0 489.7			
	500,000 1,905			
	226,795.0 580.6			
	QD requirements do not apply to storage of NFPA Class 2 and 3 oxidizers (see Reference (g)) in approved fixed tanks.			
	s for interior storage configuration, building			
	venting, etc. also apply. Refer to Reference	ce (g) for further guidance on		
	oxidizer storage and fire protection.			
	Refer to Reference (g) for definition and explanation of NFPA classification of oxidizers.			
	Multiple tanks containing NFPA Class 4 oxidizers may be located at distances less than those specified in this table; however, if the tanks are not separated from each other by 10 percent of			
	ied for the largest tank, then the total cont	, , , , , , , , , , , , , , , , , , ,		
	s to other exposures.	chis of all taliks shall be used to		
	ations may be used to determine distance/	weights for other quantities:		
	nantity (W) in lbs, distance in ft; ln is natural	•		
$W \le 10,000 \text{ lbs}$:	Distance = $149.3*W^{(-0.41+0.059*ln(W))}$	EQN V5.E4.T 5 7-1		
$W \ge 10,000 \text{ lbs}$: W > 10,000 lbs:	Distance = $24*W^{1/3}$	EQN V5.E4.T 5 7-2		

<u>Table V5.E4.T</u>•7. <u>QD Criteria for Energetic Liquid Oxidizer (Excluding LO₂)</u> <u>Storage in Detached Buildings or Tanks</u>, a, b Continued

e	English EQNs (Quant	ity (W) in lbs, distance in ft; ln is natural logarithm,	$\exp[x]$ is e^x)
	Distance > 75 ft:	$W = \exp[-313.18 + 206.53*(ln(Distance)) -$	EQN V5.E4.T 5 7-3
		$49.968*(ln(Distance))^2 +$	
		$5.5354*(ln(Distance))^3$	
		$-0.2119*(ln(Distance))^4$	
	Metric EQNs (Quanti	ty (W) in kg, distance in m; ln is natural logarithm,	$exp[x]$ is e^x)
	$W \le 4,535.9 \text{ kg}$:	Distance = $34.2*W^{(-0.317+0.059*ln(W))}$	EQN V5.E4.T <mark>57-</mark> 4
	W > 4,535.9 kg:	$Distance = 9.52*W^{1/3}$	EQN V5.E4.T <mark>57-</mark> 5
	<i>Distance</i> > 22.9 m:	W = exp[-130.32 + 108.79*(ln(Distance)) -	EQN V5.E4.T <mark>57-</mark> 6
		$32.587*(ln(Distance))^2 + 4.3313*$	
		$(\ln(Distance))^3 - 0.21111*(\ln(Distance))^4]$	
f	Reference (g) requires	s sprinkler protection to be provided for storage of g	reater than 2,000 lbs
	[907.2 kg] of NFPA C	Class 4 oxidizers inside of a building.	

<u>Table V5.E4.T68</u>. <u>QD Criteria for LO₂ Storage in Detached Buildings or Tanks</u>^{a, b}

		IBD/PTRD	ILD/Aboveground IMD	
Quantity		(ft)	(ft)	
		[m]	[m]	
T T	nlimited ^c	100	100 ^d	
U.	iiiiiiitea	30.5	30.5^{d}	
a	Per Reference (l), distances do not apply where a protective structure having an NFPA fire resistance rating of at least 2 hours interrupts the line of sight between the oxygen system and the exposure. Refer to Reference (e) and NFPA 50 (Reference (m)) for further guidance.			
b				
c	QD is independent of oxygen quantity.			
d	January 1, 1, 1, 1, 1, 1, 1, 1, 1, 1, 1, 1, 1,			
	m].			

Table V5.E4.T79. QD Criteria for LH₂ and Bulk Quantities of Hydrazines^a

Propellant	IBD/PT		HD/A1 1D/Dfg
Weight (W)	Unprotected ^{b, c}	Protected ^{d, e}	ILD/Aboveground IMD ^{f, g}
(lbs)	(ft)	(ft)	(ft)
[kg]	[m]	[m]	[m]
≤ 100	600	80	30
≤ <i>45.4</i>	182.9	24.4	9.1
150	600	90	34
68.0	182.9	27.4	10.3
200	600	100	37
90.7	182.9	30.4	11.2
300	600	113	42
136.1	182.9	34.4	12.7
500	600	130	49
226.8	182.9	39.5	14.6
700	600	141	53
317.5	182.9	42.9	15.9
1,000	600	153	57
453.6	182.9	46.5	17.2
1,500	600	166	62
680.4	182.9	50.7	19.0
2,000	600	176	66
907.2	182.9	53.7	19.9
3,000	600	191	72
1,360.8	182.9	58.2	21.5
5,000	600	211	79
2,268.0	182.9	64.1	23.7
7,000	600	224	84
3,175.1	182.9	68.3	25.3
10,000	603	239	90
4,535.9	183.9	72.9	27.0
15,000	691	258	97
6,803.9	210.5	78.5	29.0
20,000	760	272	102
9,071.8	231.7	82.7	30.6
30,000	870	292	110
13,607.7	265.2	89.0	32.9
50,000	1,032	321	120
22,679.5	314.5	97.6	36.1
70,000	1,154	341	128
31,751.3	351.8	103.8	38.4
100,000	1,300	364	136
45,359.0	396.2	110.7	41.0

Table V5.E4.T79. QD Criteria for LH2 and Bulk Quantities of Hydrazines, a Continued

	Propellant	IBD/PTR		H D/A1 1 D/Df g	
1	Weight (W)	Unprotected ^{b, c}	Protected ^{d, e}	ILD/Aboveground IMD ^{f, g}	
	(lbs)	(ft)	(ft)	(ft)	
	[kg]	[m]	[m]	[m]	
	150,000	1,488	391	147	
	68,038.5	453.6	119.1	44.1	
	200,000	1,637	412	155	
	90,718.0	499.2	125.5	46.4	
	300,000	1,800	444	166	
	136,077.0	548.6	135.1	50.0	
	500,000	1,800	487	183	
	226,795.0	548.6	148.2	54.8	
	700,000	1,800	518	194	
	317,513.0	548.6	157.6	58.3	
	1,000,000 ^h	1,800	552	207	
4	453,590.0 ^h	548.6	168.1	62.2	
	1,500,000 ^h	1,800	594	223	
(680,385.0 ^h	548.6	180.8	67.8	
2	2,000,000 ^h	1,800	626	235	
9	907,180.0 ^h	548.6	190.4	70.5	
	3,000,000 ^h	1,800	673	252	
1	$,360,770.0^{h}$	548.6	204.7	75.8	
	5,000,000 ^h	1,800	737	276	
2	$,267,950.0^{h}$	548.6	224.2	83.0	
,	7,000,000 ^h	1,800	782	293	
3	$,175,130.0^{h}$	548.6	237.9	88.0	
1	0,000,000 h	1,800	832	312	
4	,535,900.0 ^h	548.6	253.3	93.7	
a			mixing of hydrogen o	or hydrazines and adjacent oxidizers	
	in the event of a leak or spill.				
b				agments of tanks or equipment that	
	_	be thrown in event of a vapo	or phase explosion.		
c		(W in lbs, Distance in ft)	Hannakari 1D'		
	$W \le 10,000 \text{ lb}$		Unprotected Distant		
	$10,000 < W \le$		Unprotected Distandunprotected Distand		
	W > 265,000 1	DS.	Onprotected Distance	ce - 1,000 II	

603 ft \leq Unprotected Distance < 1,798 ft: W = (Unprotected Distance/28)³ EQN V5.E4.T79-2

Table V5.E4.T79. QD Criteria for LH2 and Bulk Quantities of Hydrazines, a Continued

	Metric EQNs (W in kg, Distance	e in m <u>)</u>		
	$W \le 4,535.9 \text{ kg}$:	Unprotected Distance = 182.9 m		
	$\frac{-}{4,535.9} \text{ kg} < W \le 120,201.4$	<i>Unprotected Distance</i> = $11.11*W^{1/3}$	EQN V5.E4.T <mark>79-</mark> 3	
	kg:	Unprotected Distance = 548.6 m	~	
	W > 120,201.4 kg:	*		
	183.9 m < Unprotected	$W = (Unprotected \ Distance/11.11)^3$	EQN V5.E4.T <mark>79</mark> -4	
	Distance	(4		
	< 548.2 m:			
d		t protection from fragments is provided by terr	ain, effective	
	barricades, nets, or other physic		,	
е		mmended IBD given in U.S. Department of the	e Interior, Bureau of	
	Mines Report 5707 (Reference)	(n)), and extrapolation of the 2 calories/square	centimeter data on the	
	1 percent water vapor curve.			
		ce in ft; ln is natural logarithm, $\exp[x]$ is e^x)		
	\overline{W} < 100 lbs:	Protected Distance = 80 ft	•	
	100 lbs <w:< th=""><th>Protected Distance = -154.1 +</th><th>EQN V5.E4.T<mark>79-</mark>5</th></w:<>	Protected Distance = -154.1 +	EQN V5.E4.T <mark>79-</mark> 5	
		72.89*[ln(W)]		
		$-6.675*[ln(W)]^2 + 0.369*[ln(W)]^3$		
	80 ft ≤ Protected Distance:	$W = \exp \left[311.367 - 215.761 * (ln(protected)) + (ln(protected)) * (ln(protected)) *$	EQN V5.E4.T <mark>79</mark> -6	
		distance)) + 55.1828*(ln(protected		
		distance)) $^2 - 6.1099*(ln(protected))$		
		distance)) $^3 + 0.25343*(ln(protected))$		
		distance)) ⁴]		
	Metric EQNs (W in kg, Distance in m; ln is natural logarithm, exp [x] is e^x)			
	$W \le 45.4 \text{ kg}$:	Protected Distance = 24.4 m		
	45.4 kg < W:	Protected Distance = $-30.62 + 19.211*$	EQN V5.E4.T <mark>79-</mark> 7	
		$[ln(W)] -1.7678*[ln(W)]^2 + 0.1124*$	~	
		$[ln(W)]^3$		
	24.4 m ≤ Protected Distance:	W = exp [122.38 - 108.8094*(ln(protected))]	EQN V5.E4.T <mark>79</mark> -8	
	_	distance)) + 35.5517*(ln(protected	~	
		$distance))^2 - 4.9055*(ln(protected))^2$		
		distance) ³ + 0.25343*($ln(protected)$		
		$distance))^4$		
f	ILD/aboveground IMD distance	es in this column apply for adjacent compatible	(ELCG LB or LC)	
		ble (other ELCG) storage, use IBD distances sh		
		their physical capacity for storing hydrogen p		
		requirements of Volume 2, Enclosure 5, and V		
		must be sited for a minimum of 100 lbs [45.4]		
	using Tables V3.E3.T4. and V3		-	
g	Distances are 37.5 percent of "p			
h		lbs [453,590 kg] extend well outside data incl	uded in Reference (n)	
	calculations and knowledge of l		J 1 - 1	
h	from which the original QD table	les were derived; however, they are supported		
<u> </u>	calculations and knowledge of I	іке риспошена.		

- V5.E4.6. QD STANDARDS. Since many energetic liquids are not classified as UN Class 1 explosives, conventional QD storage criteria do not generally apply to these materials. At the same time, the (non-Class 1) UN transportation hazard classifications for many energetic liquids appear to be inappropriate and/or inadequate for application to storage safety (based on available accident and test data). For example, hydrazine has a UN hazard classification of 8 (corrosive), while it also is subject to dangerous fire and explosive behavior. Thus, the implementation of QD criteria for energetic liquids is based on an independent determination of the predominant hazard presented by the material in the storage environment. The following standards are applicable to energetic liquids used for propulsion or operation of missiles, rockets, and other related devices.
- V5.E4.6.1. Tables V5.E4.T43., V5.E4.T46., V5.E4.T57., V5.E4.T68., and V5.E4.T79. provide minimum distance requirements for storage of bulk quantities, and in some cases, pressure vessels and other commercial packagings of energetic liquids. In general, the minimum distance required by the material requiring the greatest distance shall separate storage of different energetic liquids. In addition, positive measures shall be taken to control the flow of energetic liquids in the event of a leak or spill, in order to prevent possible fire propagation or accumulation of flammable liquids near other storage, and/or to prevent mixing of incompatible energetic liquids (except for specific hazardous locations as identified in paragraph V5.E4.5.6.). Equivalent explosive weights apply for some materials as indicated in Tables V5.E4.T43. and V5.E4.T35. Fragment hazards govern for some materials in certain packaging configurations. For the more conventional fuels and oxidizers, and also where minimum blast and/or fragment criteria are not required due to low confinement packaging, QD standards are adopted from OSHA and NFPA guidelines to account for normal fire protection principles.
- V5.E4.6.2. For specific hazardous locations as defined in paragraph V5.E4.5.6., equivalent explosive weights may apply. If so, consult Tables V5.E4.T43. and V5.E4.T35. with the combined energetic liquids weight subject to mixing and use distances found in Table V3.E3.T1. or V3.E3.T5. Enter the equivalent explosive weight in Table V3.E3.T1. or V3.E3.T5. QD standards for other conditions and equivalent explosive weights for any combination not contained in Table V5.E4.T43. or V5.E4.T35. shall be determined by the controlling DoD Component.

V5.E4.7. CONTAMINATED ENERGETIC LIQUIDS

- V5.E4.7.1. Caution shall be exercised in the storage and handling of contaminated energetic liquids. Such contamination may increase the degree of hazard associated with the energetic liquids.
- V5.E4.7.2. Energetic liquids known to be contaminated or in a suspect condition shall be isolated and provided separate storage from all other energetic liquids pending laboratory analysis for verification of contamination and disposition requirements, if any.

ENCLOSURE 5

UNDERGROUND STORAGE OF AE

V5.E5.1. GENERAL

- V5.E5.1.1. This enclosure provides QD standards for underground storage (e.g., natural caverns and below grade, excavated chambers) and storage facilities providing the overpressure confinement effects typically encountered in underground storage.
- V5.E5.1.2. These criteria are only applicable when the minimum distance from the perimeter of a storage chamber to an exterior surface exceeds $0.25W^{1/3}$ [0.10Q^{1/3}]. (This minimum distance normally, but not always, equals the thickness of the earth cover.)
- V5.E5.1.3. Use aboveground siting criteria when minimum distance criteria of paragraph V5.E5.1.2. cannot be met.
- V5.E5.1.4. This enclosure addresses explosives safety criteria both with and without rupture of the earth cover.
- V5.E5.1.5. QD siting requirements of this enclosure may be determined from the applicable equations or by interpolating between the table and figure entries.
- V5.E5.1.6. Expected ground shock, debris, and airblast hazards from an accidental explosion in an underground storage facility depend on several variables, including the local geology and site-specific parameters. These parameters vary significantly from facility to facility. Siting distances other than those listed may be used when validated by approved experimental or analytical results showing equivalent protection to that required.

V5.E5.2. EXTERNAL QD DETERMINATIONS

- V5.E5.2.1. <u>QD Dependence on HD</u>. (See section V1.E7.2. to determine the explosive weight for mixed HDs.)
- V5.E5.2.1.1. <u>HD 1.1</u>. Distances shall be determined from the total quantity of HD 1.1 in the individual chambers, unless the total quantity is subdivided to prevent rapid communication of an incident from one subdivision to another. Connected chambers containing HD 1.1 shall be treated as a single chamber site, unless explosion communication is prevented by adequate subdivision or chamber separation.
- V5.E5.2.1.2. <u>HD 1.2</u>. Except for primary fragments from openings to underground storage, external explosives safety hazards are not normally significant for HD 1.2. The safe distance for both IBD and PTRD is the IBD in Tables V3.E3.T9. through V3.E3.T13. for locations within 10 degrees to either side of the centerline of a tunnel opening. These criteria

apply only to those detonations that occur where a line-of-sight path exists from the detonation point to any portion of the tunnel opening. For detonations that do not have a line-of-sight path to the tunnel opening, or where the line-of-sight path is intercepted by a barricade beyond the opening, the IBD and PTRD are zero.

- V5.E5.2.1.3. <u>HD 1.3</u>. HD 1.3 shall be treated as HD 1.1 with an explosive equivalence of 100 percent for QD purposes. Any significant and validated differences in energy release per unit mass of HD 1.3 from that of TNT may be considered.
- V5.E5.2.1.4. <u>HD 1.4</u>. External explosives safety hazards are not normally significant for HD 1.4. Accordingly, external QD criteria do not apply for HD 1.4.
- V5.E5.2.1.5. <u>HD 1.5</u>. HD 1.5 shall be treated as HD 1.1 with an explosive equivalence of 100 percent for QD purposes.
 - V5.E5.2.1.6. HD 1.6. HD 1.6 shall be treated as HD 1.2.

V5.E5.2.2. QD Reference Points

- V5.E5.2.2.1. Distances determined by blast or debris exiting from tunnel openings is the minimum distance measured from the openings to the nearest wall or point of the location to be protected. Use extended centerlines of the openings as reference lines for directional effects.
- V5.E5.2.2.2. Distances determined for airblast and debris produced by breaching of the chamber cover shall be the minimum distance from an exterior point defined by chamber cover thickness, on the ground surface above the storage chamber to the nearest wall or point of the location to be protected. For configurations where the storage chambers are not distinct from the access tunnel, the distance is the shortest distance from the tunnel roof directly above the charge to the surface
- V5.E5.2.2.3. Distances determined for ground shock shall be the minimum distance measured from the nearest wall of the storage chamber to the location to be protected.
- V5.E5.2.3. <u>IBD</u>. IBD for HD 1.1 shall be the largest of those distances required for protection against ground shock, debris, and airblast as defined subparagraphs V5.E5.2.3.1. through V5.E5.2.3.3.6.

V5.E5.2.3.1. Ground Shock

- V5.E5.2.3.1.1. For protection of residential buildings against significant structural damage by ground shock, the maximum particle velocity induced in the ground at the building site shall not exceed:
- V5.E5.2.3.1.1.1. 2.4 inches per second (ips) [6.1 centimeters (cm)/second (s)] in soil.

V5.E5.2.3.1.1.2. 4.5 ips [11.4 cm/s] in weak rock.

V5.E5.2.3.1.1.3. 9.0 ips [22.9 cm/s] in strong rock.

V5.E5.2.3.1.2. The values in subparagraphs V5.E5.2.3.1.1.1. through V5.E5.2.3.1.1.3. form the basis for the following equations (D_{ig} is in ft and W is the explosive quantity in lbs [D_{ig} is in m and Q is the explosive quantity in kg]):

V5.E5.2.3.1.2.1. For sitings in moderately strong to strong rock with chamber loading densities (NEWQD/chamber internal volume), w, of 3.0 lb/cubic feet (ft³) [48.1 kg/cubic meters (m³)] or less, the IBD for ground shock, D_{ig}, is as shown in Figure V5.E5.F1.

Figure V5.E5.F1. \underline{D}_{ig} , Moderately Strong to Strong Rock (w \leq 3.0 lb/ft³ [48.1 kg/m³])

$D_{ig} = 5.8*W^{1/3}$	English EQN V5.E5.2-1
$D_{ig} = 2.30 * Q^{1/3}$	Metric EQN V5.E5.2-2

V5.E5.2.3.1.2.2. For higher loading densities in chambers sited in moderately strong to strong rock, and for all loading densities in other materials, the IBD for ground shock, D_{ig} , is as shown in Figure V5.E5.F2. (See subparagraph V5.E5.2.3.1.2.3. for values of decoupling factor, f_g .)

Figure V5.E5.F2. Dig. Moderately Strong to Strong Rock (w > 3.0 lb/ft³ [48.1 kg/m³]) and Other Materials

$D_{ig} = 12.5 * f_g * W^{4/9}$ (Moderately strong to strong rock)	English EQN V5.E5.2-3
$D_{ig} = 5.41 * f_g * Q^{4/9}$ (Moderately strong to strong rock)	Metric EQN V5.E5.2-4
$D_{ig} = 11.1 * f_g * W^{4/9}$ (Weak rock)	English EQN V5.E5.2-5
$D_{ig} = 4.81 * f_g * Q^{4/9}$ (Weak rock)	Metric EQN V5.E5.2-6
$D_{ig} = 2.1 * f_g * W^{4/9}$ (Soil)	English EQN V5.E5.2-7
$D_{ig} = 0.91 * f_g * Q^{4/9}$ (Soil)	Metric EQN V5.E5.2-8

V5.E5.2.3.1.2.3. The dimensionless decoupling factor, f_g , depends on chamber loading density, w (lb/ft³ [kg/m³]), and is as shown in Figure V5.E5.F3. Values of D_{ig} and D_{ig}/f_g are given in Table V5.E5.T410.; values of f_g are shown in Table V5.E5.T211.; alternate values for D_{ig} may be used only when justified by site-specific ground shock data.

Figure V5.E5.F3. Decoupling Factor, fg

$f_g = 0.267*w^{0.3}$	English EQN V5.E5.2-9
$f_g = 0.11604 *w^{0.3}$	Metric EQN V5.E5.2-10

V5.E5.2.3.2. Debris. (See section V2.E5.8. for special design considerations.)

- V5.E5.2.3.2.1. A minimum IBD of 1,800 ft [548.6 m] for debris throw from an opening shall apply within 10 degrees to either side of the centerline axis of that opening, unless positive means are used to prevent or control the debris throw.
- V5.E5.2.3.2.2. The distance D_{id} that is required for protection of inhabited areas against the effects of debris thrown from breaching of the cover material over a detonation depends on the thickness of the cover (C) over the storage chamber. The critical cover thickness, C_c , is defined as $2.5W^{1/3}$ [1.0Q^{1/3}].
- V5.E5.2.3.2.2.1. When $C_c \ge 2.5 W^{1/3}$ [1.0Q^{1/3}], debris from a surface breach need not be considered.
- $V5.E5.2.3.2.2.2. \ \ When \ C_c \leq 2.5 W^{1/3} \ [1.0 Q^{1/3}], \ then \ the \ debris \ distance, \ D_{id}, \ shall \ be \ calculated \ using \ the \ equations \ in \ Figure \ V5.E5.F4.$

Figure V5.E5.F4. $\underline{D_{id}}$, $\underline{C_c} < 2.5W^{1/3}$ [1.0Q^{1/3}])

$D_{id} = f_d * f_c * W^{0.41}$	English EQN V5.E5.2-11
$D_{id} = f_d * f_c * Q^{0.41}$	Metric EQN V5.E5.2-12

 $V5.E5.2.3.2.2.3. \label{eq:V5.E5.2.3.2.2.3} The dimensionless, decoupling factor, f_d, depends on chamber loading density, w (lb/ft³ [kg/m³]), and is as shown in Figure V5.E5.F5.$

Figure V5.E5.F5. Decoupling Factor, fd

$f_d = 0.6 * w^{0.18}$	English EQN V5.E5.2-13
$f_d = 0.3615 *w^{0.18}$	Metric EQN V5.E5.2-14

V5.E5.2.3.2.2.4. Values of f_d are shown in Table V5.E5.T211. The coupling factor, f_c , is related to the type of rock around the storage chamber and the scaled cover thickness, C. Values of f_c are given in Table V5.E5.T312.

Table V5.E5.T110. Distances to Protect Against Ground Shock

NEWQD	Soil	Weak Rock	Moderately Strong to Strong	All Rock $w \le 3 \text{ lb/ft}^3$	
NEWQD			Rock	$[w \le 48.1 \text{ kg/m}^3]$	
		D_{ig}/f_g		$\mathrm{D_{ig}}$	
(lbs)	(ft)	(ft)	(ft)	(ft)	
[kg]	[m]	[m]	[m]	[m]	
1,000	45	239	269	58	
453.6	13.8	72.9	82.0	17.7	
1,500	54	286	322	66	
680.4	16.5	87.3	98.2	20.2	
2,000	62	325	366	73	
907.2	18.8	99.2	111.6	22.3	
3,000	74	390	439	84	
1,361	22.5	118.8	133.7	25.5	
5,000	93	489	551	99	
2,268	28.2	149.1	167.7	30.2	
7,000	107	568	640	111	
3,175	32.8	173.2	194.8	33.8	
10,000	126	665	749	125	
4,536	38.4	345.3	228.2	38.1	
15,000	151	797	897	143	
6,804	46.0	243.0	273.3	43.6	
20,000	171	906	1,020	157	
9,072	52.2	276.1	528.4	48.0	
30,000	205	1,084	1,221	180	
13,608	62.6	330.7	371.9	54.9	
50,000	257	1,361	1,532	214	
22,680	78.5	414.9	466.7	65.1	
70,000	299	1,580	1,779	239	
31,751	91.2	481.9	542.0	72.8	
100,000	350	1,852	2,085	269	
45,359	106.8	564.6	635.1	82.0	
150,000	419	2,217	2,497	308	
68,039	127.9	676.1	760.5	93.9	
200,000	477	2,520	2,837	339	
90,718	145.4	768.4	864.2	103.3	
300,000	571	3,017	3,398	388	
136,077	174.1	920.1	1,034.9	118.3	
500,000	716	3,786	4,264	460	
226,795	218.4	1,154.6	1,298.6	140.3	

Table V5.E5.T410. Distances to Protect Against Ground Shock, Continued

NEWQD	Soil	Weak Rock	Moderately Strong to Strong Rock	All Rock $w \le 3 \text{ lb/ft}^3$ $[w \le 48.1 \text{ kg/m}^3]$
		D_{ig}/f_{g}		D _{ig}
(lbs)	(ft)	(ft)	(ft)	(ft)
[kg]	[m]	[m]	[m]	[m]
700,000	832	4,397	4,951	515
317,513	253.7	1,340.8	1,508.1	156.9
1,000,000	975	5,152	5,802	580
453,590	297.2	1,571.2	1,767.1	176.7

Table V5.E5.T211. Functions of Loading Density

Loading Density, w	C 1 Ch1-	Dalasia	
(lb/ft^3)	Ground Shock	Debris	
$[kg/m^3]$	f_{g}	f_d	
1	0.267	0.600	
16.0	0.207	0.000	
1.5 24.0	0.301	0.645	
2			
32.0	0.328	0.680	
3	0.371	0.730	
48.1	0.371	0.730	
5	0.432	0.800	
80.1	3.132	0.000	
7 112.1	0.481	0.850	
10	2.722		
160.2	0.532	0.910	
15	0.601	0.977	
240.3	0.001	0.577	
20	0.655	1.030	
320.3			
30 480.5	0.740	1.110	
50	0.072	1.210	
800.9	0.862	1.210	
70	0.954	1.290	
1,121.2	U.7J4	1.230	
100	1.062	1.370	
1,601.7	1.002	1.570	

Table V5.E5.T312. Debris Dispersal Function

	Earth Cover Function, f _c							
Scaled Earth Cover (C)	Hard Rock ^a	Soft Rock ^a						
$(ft/lb^{1/3})$	$(ft/lb^{0.41})$	$(ft/lb^{0.41})$						
$\frac{(\operatorname{ft/lb}^{1/3})}{[m/kg^{1/3}]}$	$[m/kg^{0.41}]$	$[m/kg^{0.41}]$						
0.3	9.51	9.80						
0.12	4.01	4.13						
0.4	10.25	10.69						
0.16	4.32	4.51						
0.5	10.94	11.52						
0.20	4.61	4.85						
0.6	11.49	12.08						
0.24	4.84	5.09						
0.7	11.89	12.28						
0.28	5.01	5.17						
0.8	12.09	12.09						
0.32	5.10	5.10						
0.9	12.11	11.55						
0.36	5.10	4.87						
1	11.95	10.72						
0.40	5.04	4.52						
1.25 10.91 7.99 0.50 4.60 3.37 1.5 9.31 5.38								
						0.60	3.92	2.27
						1.75	7.58	3.68
0.69	3.20	1.55						
2	6.04	2.79						
0.79	2.54	1.18						
2.25	4.78	2.13						
0.89	2.01	0.90						
2.5	3.76	1.54						
0.99	1.58	0.65						
0.25 ft/lb ^{1/3} < C \leq 2.5 ft/lb ^{1/3} Hard Rock:	$0.25 \text{ ft/lb}^{1/3} < C \le 2.5 \text{ ft/lb}^{1/3}$ Hard Rock: $f_c = 8.0178 - 0.1239*C + 27.1578*C^2 - 40.1461*C^3 + 21.9018*C^4 - 5.3529*C^5 + 0.4948*C^6$ EQN V5.E5.T3/2-1							
$f_c = 10.8116 - 25.0685*C + 113.9591*$ $-31.5032*C^5 + 3.5251*C^6$	$^{*}C^{2} - 168.1092 ^{*}C^{3} + 107.1033 ^{*}C^{2}$	EQN V5.E5.T 3 12-2						

Table V5.E5.T312. Debris Dispersal Function, Continued

```
\frac{Metric EQNs (Scaled earth cover, C in m/kg^{1/3}, f_c in m/kg^{0.41})}{0.10 m/kg^{1/3} < C < 1.0 m/kg^{1/3}}
Hard Rock:
f_c = 3.3794 - 0.1316*C + 72.7376*C^2 - 271.0478*C^3 + 372.7526*C^4
- 229.651*C^5 + 53.5115*C^6
Soft Rock:
f_c = 4.5570 - 26.6351*C + 305.2201*C^2 - 1134.995*C^3 + 1822.82*C^4
- 1351.556*C^5 + 381.2317*C^6
EQN V5.E5.T312-4
```

V5.E5.2.3.3. Airblast. (See section V2.E5.8. for special design considerations.)

V5.E5.2.3.3.1. An explosion in an underground storage chamber may produce external airblast from two sources; the exit of blast from existing openings (tunnel entrances, ventilation shafts, etc.) and the rupture or breach of the chamber cover by the detonation. Required IBD is independently determined for each of these airblast sources, with the maximum IBD used for siting. If the chamber cover thickness is less than C_c given in subparagraph V5.E5.2.3.2., some external airblast will be produced depending on the cover thickness. Use the following to determine IBD for airblast produced by breaching of the chamber cover:

V5.E5.2.3.3.1.1. $C \le 0.25W^{1/3}$ ft $[0.10Q^{1/3} \text{ m}]$: Use IBD for surface burst of bare explosives charge (Table V3.E3.T1., footnote d).

V5.E5.2.3.3.1.2. $0.25W^{1/3} < C \le 0.50W^{1/3}$ ft $[0.10Q^{1/3} < C \le 0.20Q^{1/3} \text{ m}]$: Use 1/2 of IBD for surface burst of bare explosives charge.

 $V5.E5.2.3.3.1.3. \ 0.50W^{1/3} < C \le 0.75W^{1/3} \ ft \ [0.20Q^{1/3} < C \le 0.30Q^{1/3} \ m]: \ Use 1/4 \ of IBD for surface burst of bare explosives charge.$

V5.E5.2.3.3.1.4. $0.75W^{1/3}$ ft $[0.30Q^{1/3} \text{ m}] < C$: Airblast hazards from blast through the earth cover are negligible relative to ground shock or debris hazards.

V5.E5.2.3.3.2. Overpressure and debris hazards must be determined for each facility opening whose cross-section area is 5 percent or more of that of the largest opening.

V5.E5.2.3.3.2.1. Distance versus overpressure along the centerline axis of a single opening is as shown in Figure V5.E5.F6.

Figure V5.E5.F6. Distance Versus Overpressure Along the Centerline Axis

	$D_{HYD}*((W/V_E)^{0.5}/P_{SO})^{1/1.4}$	English EQN V5.E5.2-15
$R(\theta=0) = 220.19$	$0.1*D_{HYD}*((W/V_E)^{0.5}/P_{SO})^{1/1.4}$	Metric EQN V5.E5.2-16
where:	Distance from opening (ft) [m] Effective hydraulic diameter to from the opening (ft) [m] (concross-sectional area of the tuntunnel diameters of the opening the area (square feet) [square [m]) Overpressure at distance R (ps. MCE in lb [kg] Total volume engulfed by the	along the centerline axis hat controls dynamic flow issuing inpute D_{HYD} , using the minimum nel that is located within five $D_{HYD} = 4*A/P$, where A is meter] and P is the perimeter (ft)

V5.E5.2.3.3.2.2. Distance versus overpressure off the centerline axis of the opening is as shown in Figure V5.E5.F7.

Figure V5.E5.F7. Distance Versus Overpressure Off the Centerline Axis

$R(\theta) = R(\theta=0)/(1 + (\theta/56)^2)^{1/1.4}$	(EQN V5.E5.2-17)
where:	
$R(\theta=0)$: Distance along the centerly	ne axis, and θ is the horizontal angle
from the centerline (degree	es)

V5.E5.2.3.3.3. English EQN V5.E5.2-15 [Metric EQN V5.E5.2-16] and EQN V5.E5.2-17 show that the distance providing protection from an overpressure exceeding P_{SO} depends on the D_{HYD} , and the angle from the centerline axis for the location of interest. Table V5.E5.T413. gives the ratio of off-axis to on-axis distances.

V5.E5.2.3.3.4. Find required IBD distances for airblast using the appropriate equations discussed in subparagraph V5.E5.2.3.3.1., English EQN V5.E5.2-15 [Metric EQN V5.E5.2-16] and EQN V5.E5.2-17, with the criteria that the total incident overpressure at IBD shall not exceed that shown in Figure V5.E5.F8.

Figure V5.E5.F8. Overpressure at IBD

$P_{SO} = 1.2 \text{ psi}$	for W ≤ 100,000 lbs	
$P_{SO} = 8.27 \text{ kPa}$	for W ≤ 45,359 kg	
$P_{SO} = 44.57*W^{-0.314} \text{ psi}$	for $100,000 < W \le 250,000$ lbs	English EQN V5.E5.2-18
$P_{SO} = 239.8*W^{-0.314} kPa$	<i>for 45,359</i> < <i>W</i> ≤ <i>113,397.5 kg</i>	Metric EQN V5.E5.2-19
$P_{SO} = 0.9 \text{ psi}$	for $W > 250,000$ lbs	
$P_{SO} = 6.21 \text{ kPa}$	for W > 113,397.5 kg	

V5.E5.2.3.3.5. For the overpressure of subparagraph V5.E5.2.3.3.4., on-axis IBD is as shown in Figure V5.E5.F9.

Figure V5.E5.F9. On-axis IBD

$R(\theta=0) = 131.1*D_{HYD}*(W/V_E)^{1/2.8}$	for W ≤ 100,000 lbs	English EQN V5.E5.2-20
$R(\theta=0) = 48.683*D_{HYD}*(W/V_E)^{1/2.8}$	for $W \le 45,359 \text{ kg}$	Metric EQN V5.E5.2-21
$R(\theta=0) = 9.91*D_{HYD}*W^{0.581}/V_E^{0.357}$	for $100,000 < W \le 250,000$ lbs	English EQN V5.E5.2-22
$R(\theta=0) = 4.395*D_{HYD}*W^{0.581}/V_E^{0.357}$	$for 45,359 < W \le 113,397.5 \ kg$	Metric EQN V5.E5.2-23
$R(\theta=0) = 161.0*D_{HYD}*(W/V_E)^{1/2.8}$	for W > 250,000 lbs	English EQN V5.E5.2-24
$R(\theta=0) = 59.787*D_{HYD}*(W/V_E)^{1/2.8}$	for W > 113,397.5 kg	Metric EQN V5.E5.2-25

V5.E5.2.3.3.6. QD distances for IBD for airblast from openings may be determined from the equations in Figure V5.E5.F9. or from entries in Tables V5.E5.T514. and V5.E5.T615.

Table V5.E5.T413. Off-axis Distance Ratios

Angle Off-axis (θ) (degrees)	Distance Ratio ^a $(R(\theta)/R(\theta=0))$		
0	1.000		
5	0.994		
10	0.978		
15	0.952		
20	0.918		
25	0.878		
30	0.835		
35	0.790		
40	0.745		
45	0.701		
50	0.658		
55	0.617		
60	0.579		
65	0.544		
70	0.511		
75	0.480		
80	0.452		
85	0.426		
90	0.402		
100	0.359		
110	0.323		
120	0.292		
130	0.266		
140	0.243		
150	0.223		
160	0.206		
170	0.190		
180	0.177		
a $R(\theta)/R(\theta=0) = [1+(\theta/56)^2]^{(-1/1.4)}$	EQN V5.E5.T4 <i>13</i> -1		

<u>Table V5.E5.T514</u>. <u>Values for Ratio, $D_{HYD}/V_E^{1/2.8}$ </u>

$V_{\rm E}$	$D_{HYD}/V_E^{1/2.8}$ (D_{HYD} in ft [m], V_E in ft ³ [m ³])					
(ft^3)	10	15	20	25	30	35
$/m^3$	3.05	4.57	6.10	7.62	9.14	10.67
1,000	0.8483	1.2725	1.6967	2.1209	2.5450	2.9692
28.32	3.0298	4.5447	6.0596	7.5745	9.0894	10.6043
1,500	0.7340	1.1010	1.4680	1.8349	2.2019	2.5689
42.48	2.6213	3.9320	5.2427	6.5533	7.8640	9.1747
2,000	0.6623	0.9935	1.3246	1.6558	1.9869	2.3181
56.63	2.3654	3.5481	4.7308	5.9135	7.0962	8.2788
3,000	0.5730	0.8595	1.1460	1.4326	1.7191	2.0056
84.95	2.0465	3.0698	4.0930	5.1163	6.1395	7.1628
5,000	0.4775	0.7162	0.9549	1.1937	1.4324	1.6711
141.58	1.7052	2.5578	3.4104	4.2630	5.1157	5.9683
7,000	0.4234	0.6351	0.8468	1.0585	1.2702	1.4819
198.22	1.5121	2.2682	3.0243	3.7803	4.5364	5.2925
10,000	0.3728	0.5591	0.7455	0.9319	1.1183	1.3047
283.17	1.3313	1.9969	2.6626	3.3282	3.9938	4.6595
15,000	0.3225	0.4838	0.6450	0.8063	0.9675	1.1288
424.75	1.1518	1.7277	2.3036	2.8795	3.4554	4.0313
20,000	0.2910	0.4365	0.5820	0.7275	0.8731	1.0186
566.34	1.0393	1.5590	2.0787	2.5984	3.1180	3.6377
30,000	0.2518	0.3777	0.5036	0.6295	0.7554	0.8812
849.51	0.8992	1.3488	1.7985	2.2481	2.6977	3.1473
50,000	0.2098	0.3147	0.4196	0.5245	0.6294	0.7343
1,415.84	0.7493	1.1239	1.4985	1.8732	2.2478	2.6224
70,000	0.1860	0.2791	0.3721	0.4651	0.5581	0.6511
1,982.18	0.6644	0.9966	1.3289	1.6611	1.9933	2.3255
100,000	0.1638	0.2457	0.3276	0.4095	0.4914	0.5733
2,831.68	0.5850	0.8774	1.1699	1.4624	1.7549	2.0474
150,000	0.1417	0.2126	0.2834	0.3543	0.4251	0.4960
4,247.53	0.5061	0.7592	1.0122	1.2653	1.5183	1.7714
200,000	0.1279	0.1918	0.2557	0.3197	0.3836	0.4476
5,663.37	0.4567	0.6850	0.9134	1.1417	1.3701	1.5984
300,000	0.1106	0.1660	0.2213	0.2766	0.3319	0.3872
8,495.05	0.3951	0.5927	0.7902	0.9878	1.1854	1.3829
500,000	0.0922	0.1383	0.1844	0.2305	0.2766	0.3226
14,158.42	0.3292	0.4938	0.6585	0.8231	0.9877	1.1523
700,000	0.0817	0.1226	0.1635	0.2044	0.2452	0.2861
19,821.79	0.2919	0.4379	0.5839	0.7299	0.8758	1.0218

<u>Table V5.E5.T514</u>. <u>Values for Ratio, $D_{HYD}/V_E^{1/2.8}$, Continued</u>

$V_{\rm E}$	$D_{HYD}/V_E^{1/2.8}$ (D _{HYD} in ft [m], V_E in ft ³ [m ³])					
(ft^3)	10	15	20	25	30	35
$[m^3]$	3.05	4.57	6.10	7.62	9.14	10.67
1,000,000	0.0720	0.1080	0.1439	0.1799	0.2159	0.2519
28,316.84	0.2570	0.3855	0.5141	0.6426	0.7711	0.8996
1,500,000	0.0623	0.0934	0.1245	0.1557	0.1868	0.2179
42,475.27	0.2224	0.3336	0.4448	0.5559	0.6671	0.7783
2,000,000	0.0562	0.0843	0.1124	0.1405	0.1686	0.1967
56,633.69	0.2007	0.3010	0.4013	0.5017	0.6020	0.7023
3,000,000	0.0486	0.0729	0.0972	0.1215	0.1458	0.1701
84,950.53	0.1736	0.2604	0.3472	0.4340	0.5208	0.6076
5,000,000	0.0405	0.0608	0.0810	0.1013	0.1215	0.1418
141,584.22	0.1447	0.2170	0.2893	0.3617	0.4340	0.5063

<u>Table V5.E5.T615</u>. <u>Values for Ratio, $R(\theta)/(D_{HYD}/V_E^{1/2.8})$, Without Mitigating Devices</u>^{a, b}

NEWQD	$R(\theta)/(D_{HYD}/V_E^{1/2.8})^c$					
TIEWQD	Horizontal Angle from Centerline Axis (Degrees)					
(lbs)	0	30	60	90	120	180
1,000	1,545	1,290	895	621	452	273
453.6	432.8	361.4	250.7	173.9	126.6	76.4
1,500	1,786	1,491	1,034	718	522	315
680.4	500.2	417.7	289.7	201.0	146.3	88.3
2,000	1,979	1,653	1,146	795	579	349
907.2	554.3	462.9	321.1	222.8	162.1	97.9
3,000	2,287	1,910	1,325	919	669	404
1,361	640.7	535.0	371.1	257.5	187.4	113.1
5,000	2,745	2,292	1,590	1,103	803	485
2,268	768.9	642.1	445.4	309.0	224.9	135.8
7,000	3,096	2,585	1,793	1,244	905	547
3,175	867.1	724.1	502.2	348.5	253.6	153.1
10,000	3,516	2,936	2,037	1,413	1,028	621
4,536	984.9	822.5	570.5	395.8	288.0	173.9
15,000	4,064	3,394	2,354	1,633	1,188	718
6,804	1,138.4	950.6	659.4	457.5	332.9	201.0
20,000	4,504	3,761	2,609	1,810	1,317	795
9,072	1,261.5	1,053.5	730.7	507.0	368.9	222.8
30,000	5,206	4,347	3,015	2,092	1,522	919
13,608	1,458.1	1,217.6	844.6	586.0	426.4	257.5
50,000	6,247	5,217	3,619	2,511	1,827	1,103
22,680	1,749.9	1,461.3	1,013.6	703.3	511.7	309.0
70,000	7,045	5,883	4,081	2,831	2,060	1,244
31,751	1,973.4	1,647.9	1,143.0	793.1	577.1	348.5
100,000	8,002	6,683	4,635	3,216	2,340	1,413
45,359	2,241.5	1,871.8	1,298.3	900.8	655.5	395.8
150,000	9,249	7,724	5,357	3,717	2,705	1,633
68,039	2,837.8	2,369.8	1,643.7	1,140.5	829.9	501.1
200,000	11,977	10,002	6,937	4,813	3,502	2,115
90,718	3,354.9	2,801.6	1,943.2	1,348.3	981.1	592.4
300,000	14,550	12,150	8,427	5,848	4,255	2,569
136,077	4,071.9	3,400.4	2,358.5	1,636.5	1,190.8	719.0
500,000	17,462	14,582	10,114	7,018	5,106	3,083
226,795	4,886.9	4,081.0	2,830.5	1,964.0	1,429.1	862.9
700,000	19,691	16,444	11,406	7,914	5,759	3,477
317,513	5,510.9	4,602.1	3,192.0	2,214.8	1,611.6	973.1
1,000,000	22,367	18,678	12,955	8,989	6,541	3,949
453,590	6,259.5	5,227.3	3,625.6	2,515.7	1,830.5	1,105.3

Table V5.E5.T615. Values for Ratio, $R(\theta)/(D_{HYD}/V_E^{1/2.8})$, Without Mitigating Devices, a, b Continued

a	IBD for airblast from openings, without airblast mitigating devices, is determined by multiplying the					
	ratio $R(\theta)/(D_{HYD}/V_E^{1/2.8})$ in this table (for a given NEWQD and horizontal angle from the centerline					
	axis) by the ratio $D_{HYD}/V_E^{1/2.8}$ (as determined from Table V5.E5.T514. for a given D_{HYD} and V_E).					
b	b For IBD reductions with mitigating devices, see paragraph V2.E5.8.3.					
c	English EQNs (See English EQN V5.E					
	$R(\theta)/(D_{HYD}/V_E^{1/2.8}) = 149.3*\{W^{0.5}/[P_{SO})\}$	EQN V5.E5.T 615 -1				
	where: $P_{SO} = 1.2 \text{ psi}$	$W \le 100,000 \text{ lbs}$				
	$P_{SO} = 44.57*W^{-0.314} \text{ psi}$	$100,000 < W \le 250,000 \text{ lbs}$	EQN V5.E5.T 615 -2			
	$P_{SO} = 0.9 \text{ psi}$	W > 250,000 lbs				
	Metric EQNs (See Metric EQN V5.E5.2-16 for variable units)					
	$R(\theta)/(D_{HYD}/V_E^{1/2.8}) = 149.3*\{W^{0.5}/[P_{SO}]\}$	EQN V5.E5.T 6 15-3				
	where: $P_{SO} = 8.27 \text{ kPa}$	$W \le 45,359 \text{ kg}$				
	$P_{SO} = 239.8*W^{0.314}kPa$	$45,359 < W \le 113,397.5 \text{ kg}$	EQN V5.E5.T <mark>615-</mark> 4			
	$P_{SO} = 6.21 \text{ kPa}$	W > 113,397.5 kg				

- V5.E5.2.4. <u>PTRD</u>. PTRD for HD 1.1 is 60 percent of IBD for ground shock, debris, or airblast, whichever is greater.
 - V5.E5.2.5. ILD. ILD for HD 1.1 is the greater of the following:
 - V5.E5.2.5.1. Ground Shock. Does not apply.
- V5.E5.2.5.2. <u>Debris</u>. For locations within 10 degrees of either side of the centerline of a tunnel opening, site intraline facilities at IBD (see paragraph V5.E5.2.3.). QD criteria for debris are not applicable to locations outside 10 degrees of either side of the centerline axis of an opening.
- V5.E5.2.5.3 <u>Airblast</u>. Overpressure at barricaded and unbarricaded ILD shall not exceed 12 psi [82.7 kPa] and 3.5 psi [24.1 kPa], respectively.
 - V5.E5.2.6. Distance to Aboveground Magazines (AGMs) for HD 1.1
 - V5.E5.2.6.1. Ground Shock. Does not apply.
- V5.E5.2.6.2. <u>Debris</u>. For locations within 10 degrees of either side of the centerline of an opening, site aboveground magazines at IBD (see paragraph V5.E5.2.3.). QD criteria for debris from rupture of the chamber cover are not applicable.
- V5.E5.2.6.3. <u>Airblast</u>. Overpressure at barricaded and unbarricaded AGM distance shall not exceed 27 and 8 psi [186.2 and 55.2 kPa], respectively.
 - V5.E5.2.7. Distance to ECMs for HD 1.1

V5.E5.2.7.1. Ground Shock. Does not apply.

V5.E5.2.7.2. <u>Debris</u>. QD criteria for debris from rupture of the chamber cover are not applicable. QD criteria for debris exiting from an opening are not applicable, if the magazine is oriented for side-on or rear-on exposures to the debris; however, the criteria do apply for frontal exposures. Site ECM that are located within 10 degrees of either side of the centerline of an opening and oriented for a frontal debris exposure at IBD (see paragraph V5.E5.2.3.).

V5.E5.2.7.3. <u>Airblast</u>. These sitings are based on the strength of the ECM's headwall and doors that are under consideration, and the overpressures calculated using English EQN V5.E5.2-15 [Metric EQN V5.E5.2-16], and EQN V5.E5.2-17.

V5.E5.2.7.3.1. Head-on Exposure Criteria

V5.E5.2.7.3.1.1. 7-Bar ECM: Site where p_{SO} is ≤ 29 psi [200 kPa].

V5.E5.2.7.3.1.2. 3-Bar ECM: Site where p_{SO} is ≤ 16 psi [110.3 kPa].

V5.E5.2.7.3.1.3. Undefined ECM: Site where p_{SO} is < 3.5 psi [24.1 kPa].

V5.E5.2.7.3.2. Other Than Head-on Exposure. Site all ECMs where p_{SO} is \leq 45 psi [310.3 kPa].

GLOSSARY

ABBREVIATIONS AND ACRONYMS

AE ammunition and explosives AGM aboveground magazine

ASME American Society of Mechanical Engineers

°C degrees Celsius CG compatibility group

CFR Code of Federal Regulations

ClF₃ chlorine trifluoride ClF₅ chlorine pentafluoride

cm centimeter

DDESB Department of Defense Explosives Safety Board

DoT Department of Transportation

DUSD(I&E) Deputy Under Secretary of Defense for Installations and Environment

ECM earth-covered magazine

ELCG energetic liquid compatibility group

EOD explosive ordnance disposal

EQN equation

°F degrees Fahrenheit

ft foot or feet cubic feet

H₂O₂ hydrogen peroxide

HAN hydroxyl ammonium nitrate

HD hazard division

IBD inhabited building distance

ILD intraline distance IMD intermagazine distance ips inches per second

IRFNA inhibited red fuming nitric acid

JP jet propellant

kg kilogram kPa kilopascal

LH₂ liquid hydrogen LO₂ liquid oxygen lbs pounds

m meter

m³ cubic meter

MCE maximum credible event MFD maximum fragment distance

mm millimeter

MMH monomethylhydrazine MON mixed oxides of nitrogen

N₂H₄ hydrazine

N₂O₄ nitrogen tetroxide NEW net explosive weight

NEWQD net explosive weight for quantity-distance NFPA National Fire Protection Association

OSHA Occupational Safety and Health Administration

PBAN polybutadiene-acrylic acid-acrolyonitrile

PES potential explosion site psi pounds per square inch PTRD public traffic route distance

QD quantity-distance

RP rocket propellant

s second

TNT trinitrotoluene

UDMH unsymmetrical dimethylhydrazine

UN United Nations

USD(AT&L) Under Secretary of Defense for Acquisition, Technology, and Logistics



Department of Defense MANUAL

NUMBER 6055.09-M, Volume 6 February 29, 2008 Administratively Reissued August 4, 2010 Incorporating Change 1, August 31, 2011

USD(AT&L)

SUBJECT: DoD Ammunition and Explosives Safety Standards: Contingency Operations,

Toxic Chemical Munitions and Agents, and Risk-Based Siting

References: See Enclosure 1

V6.1. PURPOSE

- V6.1.1. <u>Manual</u>. This Manual is composed of several volumes, each containing its own purpose, and administratively reissues DoD 6055.09-STD (Reference (a)). The purpose of the overall Manual, in accordance with the authority in DoD Directives 5134.01 and 6055.9E (References (b) and (c)), is to establish explosives safety standards (hereafter referred to as "standards") for the Department of Defense.
- V6.1.1.1. These standards are designed to manage risks associated with DoD-titled ammunition and explosives (AE) by providing protection criteria to minimize serious injury, loss of life, and damage to property.
- V6.1.1.2. Due to the size and complexity of this Manual, alternate paragraph numbering has been approved for use throughout. The initial numeric set (V#) refers to the volume number within the Manual; the second set (E#) refers to the enclosure number; and subsequent numbers refer to the section, paragraph, and subparagraph numbers. If there is no E#, the reference is to a section above the signature of the volume.
- V6.1.2. <u>Volume</u>. This Volume provides criteria for contingency operations, toxic chemical munitions and agents, and risk-based siting.

V6.2. APPLICABILITY. This Volume:

V6.2.1. Applies to:

V6.2.1.1. OSD, the Military Departments, the Office of the Chairman of the Joint Chiefs of Staff and the Joint Staff, the Combatant Commands, the Office of the Inspector General of the

Department of Defense, the Defense Agencies, the DoD Field Activities, and all other organizational entities within the Department of Defense (hereafter referred to collectively as the "DoD Components").

- V6.2.1.2. DoD-titled AE wherever it is located.
- V6.2.1.3. DoD personnel and property when potentially endangered by known host-nation or off-installation AE hazards.
 - V6.2.1.4. DoD facilities siting and construction, except as indicated in paragraph V6.2.2.
- V6.2.1.5. The evaluation of non-DoD explosives siting submissions on DoD installations (see section V4.E5.21.).
- V6.2.2. Provided the documentation requirements of paragraph V6.E2.3.5. are met, does not apply to:
- V6.2.2.1. Existing facilities, or those approved for construction under then-current editions of these standards. This exception applies for the balance of the useful lives of such facilities provided:
 - V6.2.2.1.1. The facility continues to be used for its intended purpose.
 - V6.2.2.1.2. The explosives safety hazards are not increased.
 - V6.2.2.1.3. Redesign or modification is not practicable.
- V6.2.2.1.4. The quantity of AE cannot be reduced for reasons of operational necessity.
- V6.2.2.2. Those planned facilities that do not meet these standards, but have been certified by the Heads of the DoD Components (see section V1.E3.4.) as essential for operational or other compelling reasons.
- V6.2.2.3. Other situations that, upon analysis by the Heads of the DoD Components and the Department of Defense Explosives Safety Board (DDESB), are determined to provide the required degree of safety through use of protective construction or other specialized safety features.

V6.3. DEFINITIONS

- V6.3.1. Abbreviations and Acronyms. See Glossary.
- V6.3.2. Terms. See Volume 8 of this Manual.

- V6.4. <u>POLICY</u>. As established in Reference (c) and consistent with peacetime, contingency, or wartime operational requirements and corresponding DoD military munitions requirements from the broadest and most fundamental explosives safety management perspective, it is DoD policy to:
- V6.4.1. Provide the maximum possible protection to people and property from the potential damaging effects of DoD military munitions (explosive and chemical). Applying the standards herein provides only the minimum protection criteria for personnel and property, and greater protection should always be provided when practicable.
- V6.4.2. Minimize exposures consistent with safe and efficient operations (i.e., expose the minimum number of people for the minimum time to the minimum amount of explosives or chemical agents (CAs)).
- V6.5. RESPONSIBILITIES. See Enclosure 2.
- V6.6. <u>PROCEDURES</u>. See Enclosures 3 through 5. Criteria provided in this Manual are given in English units (e.g., foot or feet (ft), pounds (lbs), pounds per square inch (psi)), with metric equivalents shown in brackets (e.g., meters (m), kilograms (kg), kilopascals (kPa)).
- V6.7. <u>RELEASABILITY</u>. UNLIMITED. This Volume is approved for public release and is available on the Internet from the DoD Issuances Website at http://www.dtic.mil/whs/directives.
- V6.8. <u>EFFECTIVE DATE</u>. This Volume is effective upon its publication to the DoD Issuances Website.

Enclosures

- 1. References
- 2. Responsibilities
- 3. Contingencies, Combat Operations, Military Operations Other Than War (MOOTW), and Associated Training
- 4. Toxic Chemical Munitions and Agents
- 5. Risk-Based Siting

Glossary

TABLE OF CONTENTS

ENCLOSURE 1: REFERENCES	6
ENCLOSURE 2: RESPONSIBILITIES	7
UNDER SECRETARY OF DEFENSE FOR ACQUISITION, TECHNOLOGY, AND	
LOGISTICS (USD(AT&L))	
CHAIRMAN, DDESB	
HEADS OF THE DoD COMPONENTS	7
ENCLOSURE 3: CONTINGENCIES, COMBAT OPERATIONS, MILITARY	
OPERATIONS OTHER THAN WAR (MOOTW), AND ASSOCIATED TRAINING	8
GENERAL	8
RISK MANAGEMENT	9
SITE PLAN PROCESS	9
QD CRITERIA FOR CONTINGENCIES, COMBAT OPERATIONS, MOOTW, AND	
ASSOCIATED TRAINING	
ENCLOSURE 4: TOXIC CHEMICAL MUNITIONS AND AGENTS	24
SCOPE AND APPLICATION	24
SITING CRITERIA	25
WORKPLACE AIRBORNE EXPOSURE LIMIT (AEL)	25
TOXIC CA HAZARD ANALYSES, MEASUREMENTS, AND	
EXPOSURE CONTROLS	26
MEDICAL SURVEILLANCE	29
WORKER PPE	29
ADMINISTRATIVE AND WORK PRACTICE CONTROLS	30
ENGINEERING DESIGN GUIDANCE FOR FACILITIES	34
ENCLOSURE 5: RISK-BASED SITING	37
SCOPE	37
RISK-BASED SITING TOOL	31
RISK-BASED SITE PLANNING REQUIREMENTS	37
RISK-BASED EXPLOSIVES SAFETY SITE PLAN DOCUMENTATION	
REQUIREMENTS	38
RISK-BASED EXPLOSIVES SAFETY SITE PLAN REVIEW REQUIREMENTS	39
QUANTITATIVE RISK MANAGEMENT COMPARATIVE ANALYSIS	40
FOULVALENT RISK-RASED ANALYSIS TOOL	40

GLOSSARY	41
ABBREVIATIONS AND ACRONYMS	41
TABLES	
V6.E3.T1. QD for BLAHAs and BLSAs	14
V6.E3.T2. QD Requirements for Armored Vehicles	17
V6.E3.T3. QD for Field Storage and Handling Areas	20
V6.E3.T4. QD for Contingency, Combat, and MOOTW Airfields	
V6.E4.T 15 . AELs	
V6.E4.T26. PPE and Employee Exposure Potential	28
V6.E5.T ¹ 7. Risk-Based Explosives Siting Acceptance Criteria	

ENCLOSURE 1

REFERENCES

- (a) DoD 6055.09-STD, "DoD Ammunition and Explosives Safety Standards," February 29, 2008 (cancelled by Volume 1 of this Manual)
- (b) DoD Directive 5134.01, Under Secretary of Defense for Acquisition, Technology, and Logistics (USD(AT&L))," December 9, 2005
- (c) DoD Directive 6055.9E, "Explosives Safety Management and the DoD Explosives Safety Board," August 19, 2005
- (d) Military Standard MIL-STD-882D, "Standard Practice for System Safety," February 10, 2000
- (e) Department of Defense Explosives Safety Board Technical Paper 10, Change 3, "Methodology for Chemical Hazard Prediction," June 1980
- (f) U.S. Army Chemical Research Development and Engineering Center Publication (Report No. CRDEC-TR-87021, Government Accession No. A-177-622), "Personal Computer Program For Chemical Hazard Prediction (D2PC)," January 1987
- (g) DoD Instruction 6055.1, "DoD Safety and Occupational Health (SOH) Program," August 19, 1998
- (h) DoD Instruction 6055.05, "Occupational and Environmental Health (OEH)," November 11, 2008
- (i) U.S. Army Armament and Research Development Command Publication (Contractor Report No. ARLCD-CR-80049, Government Accession No. A-095-040), "Engineering Guide for Fire Protection and Detection Systems at Army Ammunition Plants, Volume I, Selection and Design," December 1980⁴²
- (j) Department of Defense Explosives Safety Board Technical Paper 19, Revision 1, "User's Reference Manual for the Safety Assessment for Explosives Risk Software," July 21, 2009
- (k) Department of Defense Explosives Safety Board Technical Paper 14, Revision 4, "Approved Methods and Algorithms for DoD Risk-Based Explosives Siting," July 21, 2009

_

Available on the Internet at http://www.dtic.mil/cgi-bin/GetTRDoc?AD=ADA177622&Location=U2&doc=GetTRDoc.pdf

Available on the Internet at http://www.dtic.mil/cgi-bin/GetTRDoc?AD=ADA095040&Location=U2&doc=GetTRDoc.pdf

ENCLOSURE 2

RESPONSIBILITIES

- V6.E2.1. <u>UNDER SECRETARY OF DEFENSE FOR ACQUISITION, TECHNOLOGY, AND LOGISTICS (USD(AT&L))</u>. The USD(AT&L) shall provide overall policy guidance for the DoD Explosives Safety Management Program.
- V6.E2.2. <u>CHAIRMAN, DDESB</u>. The Chairman, DDESB, shall report to the Deputy Under Secretary of Defense for Installations and Environment (DUSD(I&E)) and, on behalf of the USD(AT&L) and the DUSD(I&E), shall collaborate with the Military Service-appointed voting DDESB members to maintain explosives safety standards.
- V6.E2.3. HEADS OF THE DoD COMPONENTS. The Heads of the DoD Components shall:
 - V6.E2.3.1. Implement these DoD explosives safety standards.
- V6.E2.3.2. Comply with applicable Federal and State laws and regulations. Where this Volume conflicts with such laws and regulations, ensure the safety of DoD personnel and the public while complying and notify the Chairman, DDESB, through the Component's board member, of the conflict. These standards are not intended to be so rigid as to prevent the DoD Components from accomplishing their assigned missions.
- V6.E2.3.3. Issue DoD Component guidance that implements these standards and provides DoD Component unique requirements.
- V6.E2.3.4. Send a copy of any implementing and supplementary guidance to these standards to the Chairman, DDESB.
- V6.E2.3.5. Document the exceptions described in paragraph V6.2.2. in permanent records. These records must include:
- V6.E2.3.5.1. The effective date the applicable DoD explosives safety standards were first published.
- V6.E2.3.5.2. The date the deviant facility was either approved, from an explosives safety viewpoint, for use or was first used in a manner deviating from the standard.

ENCLOSURE 3

CONTINGENCIES, COMBAT OPERATIONS, MILITARY OPERATIONS OTHER THAN WAR (MOOTW), AND ASSOCIATED TRAINING

V6.E3.1. GENERAL

- V6.E3.1.1. This enclosure provides the minimum criteria for contingencies, combat operations, MOOTW, and associated training. Full compliance with other enclosures of this Volume, as well as other volumes of this Manual, may not be possible during such operations. The DoD Components may establish implementing regulations that are more protective than these standards. In situations involving combined or joint operations, the Commanders of the Combatant Commands or the U.S. commander of a joint task force (JTF) shall designate the DoD Component's explosives safety criteria to be used.
 - V6.E3.1.2. The provisions of this enclosure only apply to:
 - V6.E3.1.2.1. Those DoD AE activities located outside the United States.
- V6.E3.1.2.2. The Commanders of the Combatant Commands, the U.S. commanders of JTFs, or the DoD Component commanders in the management of these DoD AE activities. When necessary, commanders may delegate certain explosive safety responsibilities to designated subordinate commanders to ensure appropriate controls.
- V6.E3.1.2.3. Contingency, combat, and MOOTW training, regardless of location, when specifically authorized by applicable DoD Component headquarters or Combatant Commander. Prior to approval of this training, a risk analysis that thoroughly assesses asset preservation and identifies the risk associated with the training shall be conducted. Quantity-distance (QD) separations provided for asset preservation shall be used for training, except where Volumes 3, 4, and 5 permit lesser distances to be used.
- V6.E3.1.3. This enclosure provides optional criteria and risk management tools not available elsewhere in this Manual. These optional criteria provide greater protection (asset preservation distance) for assets deemed sufficiently critical to warrant the greater protection, and, in some circumstances, provide lesser protection (minimum separation distance) for those assets for which the mission requirements outweigh the increased risk to those assets.
- V6.E3.1.3.1. <u>Asset Preservation Distance</u>. At this distance from the potential explosion site (PES), assets at the exposed site (ES) are expected to be usable and mission capability is maintained following an incident. This separation distance should prevent propagation between PESs. (See subparagraphs V1.E8.2.5.5. and V1.E8.2.5.6. for expected consequences for these separation distances.)
- V6.E3.1.3.2. <u>Minimum Separation Distance</u>. At this distance from the PES, mission capability will likely be impaired or delayed. This separation distance should prevent prompt

- propagation; however, late-time propagation between PESs is possible. (See subparagraphs V1.E8.2.5.2., V1.E8.2.5.3., and V1.E8.2.5.4. for expected consequences for these separation distances.)
- V6.E3.2. <u>RISK MANAGEMENT</u>. Risks associated with AE shall be managed consistent with operational requirements (see section V6.4.). Exceptions to this enclosure's criteria are where equivalent protection is provided or where a risk analysis is performed, as follows:
- V6.E3.2.1. <u>Equivalent Protection</u>. Analysis determining that protective construction or other specialized safety features provides a level of protection equivalent to the separation distances required by this Manual.
- V6.E3.2.2. <u>Risk Analysis</u>. Analysis determining that an acceptable level of safety is provided. Risk analysis is a systematic procedure consisting of these four steps:
- V6.E3.2.2.1. An event analysis to identify and describe possible events such as the location, type of occurrence, probability of occurrence, and quantity of explosives.
- V6.E3.2.2.2. An effects analysis of the effects of the possible events to persons in the surroundings such as blast pressure, fragmentation, and thermal hazards.
- V6.E3.2.2.3. An exposure analysis of the places, protection, and time history of exposed personnel in the hazardous areas.
 - V6.E3.2.2.4. A risk calculation.
- V6.E3.2.3. <u>Risk Management Control</u>. The action a commander takes to minimize acceptable risk. Such actions shall include:
- V6.E3.2.3.1. Development, implementation, and enforcement of applicable control measures used to eliminate the hazard or reduce its risk.
- V6.E3.2.3.2. Continuous evaluation of the effectiveness of the implemented control measures.

V6.E3.3. SITE PLAN PROCESS

- V6.E3.3.1. <u>Site Approval</u>. All explosives locations falling within the scope of this enclosure shall be approved by the applicable commander or by the DDESB as outlined in subparagraphs V6.E3.3.2.1.2., V6.E3.3.2.2.2., V6.E3.3.2.3.2., and V6.E3.3.2.4.2., and paragraph V6.E3.3.4. Site plan packages shall be submitted for:
 - V6.E3.3.1.1. AE locations such as:

- V6.E3.3.1.1.1. Storage locations.
- V6.E3.3.1.1.2. Holding areas (e.g., basic load ammunition holding areas (BLAHAs), flight-line holding areas, port and railhead holding areas, and marshalling areas).
- V6.E3.3.1.1.3. Handling and operating locations (e.g., hardened aircraft shelters (HASs), ports, AE maintenance, repair, and renovation areas and sling-out areas).
 - V6.E3.3.1.1.4. Forward arming and refueling points (FARPs).
- V6.E3.3.1.1.5. Combat aircraft parking areas (CAPAs) and cargo aircraft parking areas.
 - V6.E3.3.1.1.6. Static missile batteries.
- V6.E3.3.1.1.7. Locations used for the treatment or disposal (e.g., open burn or open detonation) of munitions. Exceptions are those locations used in an emergency response for burning excess propellant resulting from munitions use during training, and those involved in direct combat operations.
 - V6.E3.3.1.2. Non-AE-related ESs within QD arcs.
- V6.E3.3.2. <u>Documentation Requirements</u>. The operational situation and the type and duration of the AE operations conducted at the site or facility determine the type of documentation required for a site approval. These categories of operations apply:

V6.E3.3.2.1. Permanent

- V6.E3.3.2.1.1. <u>Definition</u>. Those AE-related facilities where operations are expected to continue for more than 12 months.
- V6.E3.3.2.1.2. <u>Documentation Requirement</u>. A DDESB-approved site plan for such locations must be obtained once the Commander of the Combatant Command or DoD Component headquarters, as applicable, determines operations shall require the facilities' use to continue beyond 12 months.

V6.E3.3.2.2. Recurrent

- V6.E3.3.2.2.1. <u>Definition</u>. Those AE-related facilities where operations are expected to occur on a periodic basis regardless of the duration of the operation. These locations may be sited using compensatory actions, such as facility evacuation or change-of-use, to minimize the risks associated with AE operations.
- V6.E3.3.2.2.2. <u>Documentation Requirement</u>. These locations must have a DDESB-(or appropriate level of command, when applicable) approved site plan before commencing operations.

V6.E3.3.2.3. Temporary

- V6.E3.3.2.3.1. <u>Definition</u>. Those AE-related facilities where operations are not expected to continue for more than 12 months and are not recurrent, or for which advanced planning and approval are impractical.
- V6.E3.3.2.3.2. <u>Documentation Requirement</u>. A plan for the specific scenario shall be approved by the applicable commander. The plan shall include:
- V6.E3.3.2.3.2.1. A risk assessment for the proposed operation. This assessment shall weigh the need for the facility against the potential effects of an accident (e.g., mission impact, loss of resources, turnaround times).
- V6.E3.3.2.3.2.2. Schedule for the cessation of explosives operations or submittal of a site plan if the operations exceed 12 months.

V6.E3.3.2.4. Contingency, Combat, and MOOTW Training

- V6.E3.3.2.4.1. <u>Definition</u>. Those operations that simulate real world combat environments using live AE to achieve training goals.
- V6.E3.3.2.4.2. <u>Documentation Requirement</u>. Facilities or areas for training activities shall have a DDESB-approved site plan for permanent or recurrent operations, or a risk analysis approved by the applicable commander for temporary operations.
- V6.E3.3.3. <u>Site Plan Packages</u>. See section V1.E5.1. for the requirements, with these additions:
- V6.E3.3.3.1. In the absence of suitable maps or drawings, information (e.g., sketches, photographs, or other information) may be provided.
- V6.E3.3.3.2. An explanation of any deviations from pertinent safety standards caused by local conditions.
- V6.E3.3.3.3. A copy of the risk analysis performed by the DoD Component, if one was performed, to demonstrate equivalent protection.
- V6.E3.3.4. Approval Authority for Waivers and Exemptions. The Commander of the Combatant Command, the U.S. commander of a JTF, or the DoD Component commander may, for strategic and other compelling reasons, authorize waivers to the explosives safety standards contained herein for the planning or conduct of contingencies, combat operations, and MOOTW. All waivers shall be coordinated with the host nation, as required, and consistent with international agreements.

- V6.E3.3.4.1. Requests for waivers and exemptions to QD criteria shall be in accordance with (IAW) the DoD Component directives. When joint operations are being conducted from a single base or location, waivers and exemptions that affect another DoD Component must be coordinated between affected DoD Components.
 - V6.E3.3.4.2. Requests for waivers and exemptions to QD criteria shall contain:
- V6.E3.3.4.2.1. A risk analysis for the proposed operation weighing the need to conduct the operation and violate the standards against the potential effect of an accident (e.g., mission impact, loss of resources, turnaround times).
- V6.E3.3.4.2.2. A timeline listing milestones that shall eliminate the need for the waiver or exemption.

V6.E3.4. <u>QD CRITERIA FOR CONTINGENCIES, COMBAT OPERATIONS, MOOTW, AND ASSOCIATED TRAINING.</u> QD criteria are provided for these specific types of locations:

V6.E3.4.1. <u>BLAHA</u>

- V6.E3.4.1.1. <u>General</u>. To fulfill their missions, certain units must keep their basic load ammunition in armored vehicles, trucks, trailers, and structures or on pads. This involves acceptance of greater risks to unit personnel, facilities, and equipment than permitted by other volumes of this Manual. The concept of BLAHA storage may also be used to provide QD separations during mobile operations. A basic load storage area (BLSA) is a location containing multiple BLAHAs.
- V6.E3.4.1.2. <u>Mixing of Basic Load Ammunition</u>. Storage compatibility requirements of Volume 1, Enclosure 6 do not apply to BLAHA facilities.
- V6.E3.4.1.2.1. Net explosive weight for quantity-distance (NEWQD) for use with BLAHA QD criteria shall be determined as follows:
- V6.E3.4.1.2.1.1. The sum of the weights of all energetic compositions contained in munitions hazard classified as hazard division (HD) 1.1 or 1.5 shall be used.
- V6.E3.4.1.2.1.2. The sum of the explosive weight of all HD 1.2 AE shall be used. The propellant weight of an HD 1.2 item (if present) may be disregarded.
- V6.E3.4.1.2.1.3. The weights of energetic compositions hazard classified as HD 1.3 may be disregarded. However, if the site only contains HD 1.3 items, the criteria contained in section V3.E3.3. apply.
- V6.E3.4.1.2.1.4. The weights of energetic compositions classified as HD 1.4 may be disregarded.

- V6.E3.4.1.2.1.5. The explosive weight of HD 1.6 shall be computed as follows:
- V6.E3.4.1.2.1.5.1. When HD 1.6 is stored alone or with HD 1.4 AE, the QD criteria of section V3.E3.3. apply.
- V6.E3.4.1.2.1.5.2. When HD 1.6 is stored with AE classified as HD 1.1, HD 1.2, or HD 1.5, add the explosives weight of the HD 1.6 items into the NEWQD calculations.
- V6.E3.4.1.2.1.5.3. When HD 1.6 is stored with AE classified as HD 1.3, add the explosives weights of HD 1.3 and HD 1.6. The QD criteria in section V3.E3.3. apply.

V6.E3.4.1.2.2. Explosives Limits

- V6.E3.4.1.2.2.1. The maximum NEWQD at any BLAHA in a BLSA storing mixed compatibility must not exceed 8,818 lbs [4,000 kg]. A BLSA may have multiple 8,818-lb [4,000-kg] BLAHAs, provided the BLAHAs are separated from each other by the applicable distances (D1, D2, and D3) given in Table V6.E3.T1.
- V6.E3.4.1.2.2.2. When the NEWQD of a BLSA or a BLAHA exceeds 8,818 lbs [4,000 kg], the QD computations for the site shall be IAW Volumes 3, 4, and 5; the HD mixing rules shall be IAW Volume 1, Enclosure 7; and the explosives compatibility storage criteria shall be IAW Volume 1, Enclosure 6.

V6.E3.4.1.2.3. QD Computations

- V6.E3.4.1.2.3.1. The total NEWQD of AE in each site shall be used for computation of QD provided the required distances (Table V6.E3.T1.) necessary to prevent propagation separate these sites. If the separation distances are not met, the entire BLSA shall be considered one site and subparagraph V6.E3.4.1.2.2.2. applies.
- V6.E3.4.1.2.3.2. The intermagazine distance (IMD) requirements of Volume 3 apply when using 3-Bar or 7-Bar earth-covered magazines (ECMs).
- V6.E3.4.1.2.3.3. Table V6.E3.T1. contains the QD separation for BLAHAs and BLSAs.
- V6.E3.4.1.2.3.4. Heavy armored vehicles are expected to contain most of the blast and fragments from an internal explosion and are well protected from an external explosion. For this reason, there is no required separation from heavy armored PESs to light or non-armored ESs. Additionally, heavy armored ESs requires no separation from other sites. The hatches of heavy armored vehicles must be kept closed to be considered heavy armored vehicles; otherwise, they are considered light armored vehicles. Use Table V6.E3.T2. to determine the applicable QD for heavy, light, and non-armored vehicles.

Table V6.E3.T1. QD for BLAHAs and BLSAs

NEWQD	D1 ^a	D2 ^b	D3 ^c	D4 ^d	D5 ^e	D6 ^f
(lbs)	(ft)	(ft)	(ft)	(ft)	(ft)	(ft)
[kg]	[m]	[m]	[m]	[m]	[m]	[m]
10	4	13	26	591	886	66
4.5	1.3	3.9	7.9	180	270	20
15	5	15	30	591	886	66
6.8	1.5	4.5	9.0	180	270	20
20	5	16	33	591	886	66
9.1	1.7	5.0	9.9	180	270	20
30	6	19	37	591	886	66
13.6	1.9	5.7	11.4	180	270	20
50	7	22	44	591	886	66
22.7	2.2	6.7	13.5	180	270	20
70	8	25	49	591	886	66
31.8	2.5	7.5	15.1	180	270	20
100	9	28	56	591	886	66
45.4	2.8	8.5	17.0	180	270	20
150	11	32	64	591	886	81
68.0	3.2	9.7	19.4	180	270	24.6
200	12	35	70	591	886	99
90.7	3.6	10.7	21.4	180	270	30.0
300	13	40	80	591	886	130
136.1	4.1	12.2	24.5	180	270	39.6
500	16	48	95	591	886	
226.8	4.8	14.5	29.0	180	270	
700	18	53	107	591	886	
317.5	5.4	16.2	32.5	180	270	
1,000	20	60	120	591	886	
453.6	6.1	18.3	36.6	180	270	
1,500	23	69	137	591	886	
680.4	7.0	20.9	41.9	180	270	
2,000	25	76	151	591	886	
907.2	7.7	23.0	46.1	180	270	
3,000	29	87	173	591	886	
1,360.8	8.8	26.4	52.8	180	270	
5,000	34	103	205	591	886	
2,268.0	10.4	31.3	62.5	180	270	
7,000	38	115	230	669	1,021	
3,175.1	11.7	35.0	70.0	204.0	306.0	
8,818	41	124	248	751	1,146	
4,000	12.6	37.8	75.6	229.0	343.4	

Table V6.E3.T1. QD for BLAHAs and BLSAs, Continued

a	D1 is used for:			
a	1. Side-to-side, side-to-rear, and rear-to-rear exposures between undefined ECMs, p	rovided the earth		
	cover complies with paragraph V2.E5.5.3. and the explosives are stored at least 3 ft [1 m] from the end of the			
	ECM.			
	2. Non-armored vehicle (PES) to non-armored vehicle (ES) when an adequate barricade IAW section			
	V2.E5.4. is located between them.			
	3. Light armored vehicle (PES) to non-armored vehicle (ES) when an adequate barr	icade IAW section		
	V2.E5.4. is located between them.			
	4. Light armored or non-armored vehicle (PES) to light armored vehicle (ES) when	an adequate barricade		
	IAW section V2.E5.4. is located between them. 5. Determining D1 and NEWQD for D1:			
	English Equations (EQNs) (NEWQD in lbs, D1 in ft) D1 = 2*NEWQD ^{1/3}	EON VC E2 T1 1		
		EQN V6.E3.T1-1		
	NEWQD = $(D1/2)^3$ with a maximum of 8,818 lbs	EQN V6.E3.T1-2		
	Metric EQNs (NEWQD in kg, D1 in m)			
	$D1 = 0.79*NEWQD^{1/3}$	EQN V6.E3.T1-3		
	$NEWQD = (D1/0.79)^3 \text{ with a maximum of } 4,000 \text{ kg}$	EQN V6.E3.T1-4		
b	D2 is used for:			
	1. Front-to-front exposures involving undefined ECMs when there is an adequate by	arricade (section		
	V2.E5.4.) at the ES. 2. Non-armored or light armored vehicles to the side or rear of an undefined ECM.			
	3. Determining D2 and NEWQD for D2:			
	English EQNs (NEWQD in lbs, D2 in ft)			
	$D2 = 6*NEWQD^{1/3}$	EQN V6.E3.T1-5		
	NEWQD = $(D2/6)^3$ with a maximum of 8,818 lbs	EQN V6.E3.T1-6		
		EQN V0.E3.11-0		
	Metric EQNs (NEWQD in kg, D2 in m)	EON W E2 T1 7		
	$D2 = 2.38*NEWQD^{1/3}$	EQN V6.E3.T1-7		
	$NEWQD = (D2/2.38)^3 \text{ with a maximum of } 4,000 \text{ kg}$	EQN V6.E3.T1-8		
c	D3 is used for:			
	 Non-armored vehicles to non-armored vehicles without an adequate barricade. Light armored vehicles to non-armored vehicles without an adequate barricade at 	the non armored		
	vehicles.	the non-armored		
	3. Undefined ECM to undefined ECM when positioned front-to-front and no barrica	nde is present.		
	4. Non-armored vehicles, light armored vehicles, or undefined ECM to the front of undefined ECM when			
	no barricade is present at the ES.			
	5. Determining D3 and NEWQD for D3:			
	English EQNs (NEWQD in lbs, D3 in ft)			
	$D3 = 12*NEWQD^{1/3}$ EQN V6.E3.T1-9			
	NEWQD = $(D3/12)^3$ with a maximum of 8,818 lbs	EQN V6.E3.T1-10		
	Metric EQNs (NEWQD in kg, D3 in m)			
	$D3 = 4.76*NEWQD^{1/3}$	EQN V6.E3.T1-11		
	$NEWQD = (D3/4.76)^3$ with a maximum of 4,000 kg	EQN V6.E3.T1-12		

Table V6.E3.T1. QD for BLAHAs and BLSAs, Continued

d	D4 is used for:					
	 Public traffic route distance (PTRD) from non-armored and light armored vehicles.				
	2. Determining D4 and NEWQD for D4:					
	English EQNs (NEWQD in lbs, D4	<u>in ft)</u>				
	NEWQD \leq 5,500 lbs:	D4 = 591 ft				
	$5,500 \text{ lbs} < \text{NEWQD} \le 8,818 \text{ lbs}$:	$D4 = 8*NEWQD^{1/2}$	EQN V6.E3.T1-13			
	D4 < 591 ft:	NEWQD = 0 lbs				
	$591 \text{ ft} \le D4 \le 751 \text{ ft}$:	NEWQD = $(D4/8)^2$ with a maximum of 8,818 lbs	EQN V6.E3.T1-14			
	Metric EQNs (NEWQD in kg, D4 is	<u>1 m)</u>				
	$NEWQD \leq 2,495 \ kg$:	D4 = 180 m				
	$2,495 \ kg < NEWQD \le 4,000 \ kg$:	$D4 = 3.62*NEWQD^{1/2}$	EQN V6.E3.T1-15			
	D4 < 180 m:	NEWQD = 0 kg				
	180 m ≤ D4 ≤ 229 m:	$NEWQD = (D4/3.62)^2$ with a maximum of 4,000 kg	EQN V6.E3.T1-16			
e	D5 is used for:					
		(BD) from non-armored and light armored vehicles.				
	2. Determining D5 and NEWQ					
	English EQNs (NEWQD in lbs, D5					
	NEWQD \leq 5,500 lbs:	D5 = 886 ft				
	$5,500 \text{ lbs} < \text{NEWQD} \le 8,818 \text{ lbs}$:		EQN V6.E3.T1-17			
	D5 < 886 ft:	NEWQD = 0 lbs				
	$886 \text{ ft} \le D5 \le 1,146 \text{ ft}$:	NEWQD = $(D5/12.2)^2$ with a maximum of 8,818 lbs	EQN V6.E3.T1-18			
	Metric EQNs (NEWQD in kg, D5 in					
	$NEWQD \leq 2,495 \text{ kg}$:	D5 = 270 m				
	$2,495 \ kg < NEWQD \le 4,000 \ kg$:	$D5 = 5.43*NEWQD^{1/2}$	EQN V6.E3.T1-19			
	D5 < 270 m:	NEWQD = 0 kg				
	$270 \text{ m} \le D5 \le 343.4 \text{ m}$:	$NEWQD = (D5/5.43)^2$ with a maximum of 4,000 kg	EQN V6.E3.T1-20			
f	D6 is used for:					
		RD from heavy armored vehicles. When NEWQD exce	eeds 331 lbs [150 kg]			
	the IBD and PTRD specified in Vo 2. Determining D6 and NEWQ					
	English EQNs (NEWQD in lbs, D6					
	NEWQD \leq 110 lbs:	D6 = 66 ft				
	$110 \text{ lbs} < \text{NEWQD} \le 331 \text{ lbs}:$	$D6 = -4.49 + 0.487*(NEWQD^{1/3}) +$	EQN V6.E3.T1-21			
	110 103 < NEW QD < 331 103.	$2.928*(NEWQD^{1/3})^2$	EQ14 V0.E3.11-21			
	D6 < 66 ft:	NEWQD = 0 lbs				
	$66 \text{ ft} \le D6 \le 138 \text{ ft}$:	NEWQD = $(0.0833 + [1.5421 + 0.3416*D6]^{1/2})^3$	EQN V6.E3.T1-22			
	Metric EQNs (NEWQD in kg, D6 in					
	NEWQD < 50 kg:	D6 = 20 m				
	$50 \le NEWQD \le 150 \text{ kg}$:	$D6 = -1.37 + 0.193*(NEWQD^{1/3}) +$	EQN V6.E3.T1-23			
		$1.512*(NEWQD^{1/3})^2$	2			
	D4 < 20 m:	NEWQD = 0 kg				
	$20 \text{ m} \leq NEWQD \leq 42.3 \text{ m}$:	$NEWDQ = (0.0640 + [0.9108 + 0.6615*D6]^{1/2})^{3}$	EQN V6.E3.T1-24			

From → To ♥		Heavy	Light	Non-Armored
Heav	y (IMD Exposure)	IMD Not Required	IMD Not Required	IMD Not Required
Light	t (IMD Exposure)	IMD Not Required	D1 from V6.E3.T1	D1 from V6.E3.T1
Non-	Armored (IMD Exposure)	IMD Not Required	D3 from V6.E3.T1	D3 from V6.E3.T1
IBD 1	Exposure	D6 from V6.E3.T1	D5 from V6.E3.T1	D5 from V6.E3.T1
PTRD Exposure		D6 from V6.E3.T1	D6 from V6.E3.T1 D4 from V6.E3.T1	
a	a Application of D1 distance may require the use of a barricade between PES and ES. Refer to Tal V6.E3.T1. footnotes regarding the need for a barricade.			
b	For asset preservation, rather	than using D1 and D3, i	use one of these equatio	ns:
	English EQNs (W in lbs, d in	<u>ft)</u>		
	$d = 24*W^{1/3}$			EQN V6.E3.T2-1
$d = 30*W^{1/3}$				EQN V6.E3.T2-2
Metric EQNs (Q in kg, d in m)				
	$d = 9.52 * Q^{1/3}$			EQN V6.E3.T2-3
	$d = 11.90 * Q^{1/3}$			EQN V6.E3.T2-4

Table V6.E3.T2. QD Requirements for Armored Vehicles^{a, b}

V6.E3.4.2. <u>Ports</u>. The following criteria shall apply to ports where DoD AE is loaded or unloaded.

V6.E3.4.2.1. Explosives Piers

- V6.E3.4.2.1.1. Aboveground magazine (AGM) IMD (K11[4.36]) shall be maintained between explosives piers.
- V6.E3.4.2.1.2. Intraline distance (ILD) (K18 [7.14]) shall be maintained from an explosives pier to a non-explosives pier used for the handling of military cargo.
- V6.E3.4.2.1.3. AGM IMD (K11 [4.36]) shall be maintained to AE holding areas based on the NEWQD at the pier.
 - V6.E3.4.2.1.4. Marshalling yards shall be located at PTRD from explosives piers.
- V6.E3.4.2.1.5. Railheads used for long-term storage or as a transfer depot shall be sited at AGM IMD (K11 [4.36]) from an explosives pier based on the NEWQD at the pier.
- V6.E3.4.2.2. <u>Explosives Anchorages</u>. The criteria of Volume 4 apply with these exceptions:
- V6.E3.4.2.2.1. ILD (K18 [7.14]) shall be provided between the explosives loading or unloading section of the anchorage and the loaded ship section of the explosives anchorage (see Figure V4.E4.F42.).

- V6.E3.4.2.2.2. An explosives anchorage shall be located at K40 [15.87] from all piers. However, where necessary for security or navigational reasons, this distance may be reduced to ILD (K18 [7.14]) when the piers are only used for DoD operations. PTRD may be applied for asset preservation. A separation distance of K40 [15.87] shall be maintained to all non-DoD-related piers.
- V6.E3.4.2.2.3. ILD (K18 [7.14]) is permitted between an explosives anchorage and a non-explosives DoD-related anchorage. K40 [15.87] shall be maintained between an explosives anchorage and a non-explosives, non-DoD-related anchorage.

V6.E3.4.2.3. AE Facilities

- V6.E3.4.2.3.1. <u>AE Holding Areas</u>. These holding areas are used in support of AE loading and unloading of ships. Typically, AE being held at these locations are only present for a short time. The NEWQD associated with the AE holding area shall be based on all AE present at the site. These criteria apply to AE holding areas:
- V6.E3.4.2.3.1.1. ILD (K18 [7.14]) shall be maintained to both explosives and non-explosives piers based on the NEWQD present at the AE holding areas.
- V6.E3.4.2.3.1.2. PTRD shall be maintained to an explosives or non-explosives marshalling yard.
- V6.E3.4.2.3.1.3. Railheads used for AE holding areas storage or as a transfer depot shall be sited at AGM IMD (K11 [4.36]) from an AE holding areas based on the NEWQD at the AE holding areas.
- V6.E3.4.2.3.2. <u>Marshalling Yards</u>. PTRD shall be maintained between marshalling yards and explosives piers or AE holding areas. The location of the marshalling yard will typically be governed by the NEWQD at the other PESs. When operational necessity dictates, marshalling yards may be separated by ILD (K18 [7.14]) to any nearby manned explosives operations and AGM IMD (K11 [4.36]) to any nearby unmanned explosives storage operations.
- V6.E3.4.2.3.3. <u>Loading Docks</u>. Loading docks shall be sited at IMD (K11 [4.36]) from all ESs.
 - V6.E3.4.2.3.4. <u>Classification Yards</u>. Use criteria provided in section V4.E5.3.
- V6.E3.4.2.3.5. <u>Railheads</u>. Based on its use, a railhead shall be sited as a classification yard, AE holding area, or a loading dock.
- V6.E3.4.3. <u>Field Storage and Handling Areas</u>. These areas shall be sited IAW Table V6.E3.T3. Use separation distances from the applicable QD tables in Volumes 3 and 5 for the HD and NEWQD of the AE involved with the PES. AE will be segregated IAW Volume 1, Enclosure 6, by storage compatibility group. The clear zone surrounding the field storage and

- handling areas is bounded by the applicable IBD. No unrelated, occupied structures are permitted within this clear zone.
- V6.E3.4.3.1. <u>Explosives Locations</u>. These areas may consist of all or some of these explosives locations:
- V6.E3.4.3.1.1. <u>Field Storage Sections</u>. These sections are used to store AE. Field storage sections are used for dispersing AE in multiple, widely separated storage sections to prevent the loss of any one section from causing the loss of other sections, thereby seriously degrading the mission. AE may be stored in existing structures, caves, and tunnels as prescribed in Volumes 3, 4, and 5. The construction and use of barricades and revetments shall be IAW Volume 2.
- V6.E3.4.3.1.2. <u>AE Staging Area</u>. These areas are normally used for temporary holding of outgoing AE and for ready access to combat aircraft loading areas.
- V6.E3.4.3.1.3. <u>Captured Enemy Ammunition Area</u>. A separate area shall be provided for the storage of captured enemy AE. Captured enemy AE that cannot be identified shall be treated as HD 1.1.
- V6.E3.4.3.1.4. <u>AE Operations Area.</u> An area used for operations such as minor maintenance and repair of AE or their containers, surveillance, segregation, or weapons assembly.
- V6.E3.4.3.1.5. <u>AE Destruction Area</u>. An area used for disposal of AE. It may consist of a burning area, a demolition area, or both.
 - V6.E3.4.3.1.6. Sling-out Area. An area used for moving AE by rotary-wing aircraft.
- V6.E3.4.3.2. <u>Non-explosives Locations</u>. These areas may consist of all or some of these non-explosives locations:
- V6.E3.4.3.2.1. <u>Administration and Billeting Areas</u>. Inhabited locations not directly related to the daily operations of the field storage and handling areas.
- V6.E3.4.3.2.2. <u>Manned Support Facilities</u>. Facilities directly supporting AE operations (e.g., field offices and AE support equipment maintenance facilities).
- V6.E3.4.3.2.3. <u>Unmanned Support Facilities</u>. Unmanned locations supporting AE operations (e.g., forklift charging stations, dunnage storage, and buildings that store inert materials). A minimum 50-ft [15.2-m] separation distance shall be maintained from these locations to any PES.
- V6.E3.4.3.3. <u>Modular Storage</u>. A barricaded area comprised of a series of connected cells with hard surface storage pads separated from each other by barricades (see section V2.E5.6.).

Table V6.E3.T3. QD for Field Storage and Handling Areas^a

From → To ↓	Storage Sections	AE Staging Area	Captured Enemy Ammunition Area	AE Operations Area	Sling Out Area	AE Destruction Area
a, a	IMD	IMD	PTRD ^c	IMD	IMD	Footnote d
Storage Sections	Footnote b	Footnote b	PTRD ^c	Footnote b	Footnote b	
AE Carina Ana	IMD	IMD	PTRD ^c	IMD	IMD	
AE Staging Area	Footnote b	Footnote b	PTRD ^c	Footnote b	Footnote b	
Captured Enemy	IMD	IMD	IMD	IMD	IMD	
Ammunition Area	Footnote b	Footnote b	PTRD ^c	Footnote b	Footnote b	
AE Operations	IMD	IMD	PTRD ^c	IMD	IMD	
Area	Footnote b	Footnote b	PTRD ^c	Footnote b	Footnote b	
Sling-Out Area	Not Required	Not Required	PTRD ^c	IMD	IMD	
	Footnote b	Footnote b	PTRD ^c	Footnote b	Footnote b	
Administrative and	IBD^{c}	IBD^{c}	IBD ^c	IBD^{c}	IBD^{c}	
Billeting Area	IBD^{c}	IBD^{c}	IBD ^c	IBD^{c}	IBD^{c}	
D 1 '	IBD^{c}	IBD ^c	IBD ^c	IBD ^c	IBD^{c}	
Boundaries	IBD^{c}	IBD^{c}	IBD^{c}	IBD^{c}	IBD^{c}	
Manned Non- Explosive Support	ILD	ILD	IBD ^c	ILD	ILD	
Facility	Footnote b	Footnote b	IBD^{c}	Footnote b	Footnote b	
Unmanned Non- Explosive Support	Not Required	Not Required	PTRD ^c	Not Required	Not Required	
Facility	Footnote b	Footnote b	PTRD ^c	Footnote b	Footnote b	
AE Destruction	Footnote d					
Area						
a The distance criteria in the upper half of each row are the minimum separation distances required by Volumes 3, 4, and 5. The distance criteria in the lower half of each row are the asset preservation distances.						
b 1. For HD 1.1 material, use one of these equations: English EQNs (W in lbs, d in ft) d = 24*W ^{1/3} EQN V6.E3.T3-1						
	$d = 30*W^{1/3}$ EQN V6.E3.T3-2 Metric EQNs (Q in kg, d in m)					
$d = 9.52*Q^{1/3}$ $d = 11.90*Q^{1/3}$ $EQN V6.E3.T3-3$ $EQN V6.E3.T3-4$						
2. For HD 1.2, 1.3, or 1.4, apply PTRD from Volumes 3, 4 and 5.						
c Includes minimum fragment distance.						

d IAW Volume 5, Enclosure 3.

- V6.E3.4.3.4. <u>Commercial Intermodal Containers</u>. Containers used for transporting AE may be used for AE storage and shall be sited as AGMs.
- V6.E3.4.4. <u>FARP</u>. Storing AE and fuel at the same location is inherently hazardous and should be avoided when possible. If it is necessary to refuel and rearm aircraft at the same location, all precautions must be made to minimize the hazards involved in these operations. Armament pads shall contain the minimum amount of AE to conduct efficient operations. For example, where armament pads support only one aircraft, that pad shall be restricted to the amount of ammunition necessary to rearm that aircraft. Required separations are:
 - V6.E3.4.4.1. Use K24 [9.52] for asset preservation between FARPs and other ESs.
- V6.E3.4.4.2. FARPs shall be separated by IBD from all non-associated inhabited buildings.
- V6.E3.4.4.3. AE-ready storage (i.e., AE staged to support the next load) shall be separated by AGM IMD from the armament pads with only armament pads considered as the PES. Ready AE storage structures and locations shall be separated from other ready AE storage structures and locations by AGM IMD.
- V6.E3.4.4.4. Build-up locations shall be separated by AGM IMD from all other explosives storage and operations with only the build-up locations considered as the PES.
- V6.E3.4.4.5. Distances prescribed by the owning DoD Component shall separate other support structures and sites.
- V6.E3.4.4.6. AE shall be separated from operational fuel supplies by at least 100 ft [30.5 m]. Fuel supplies shall be diked or placed downhill from AE.
- V6.E3.4.5. <u>Airfield Operations</u>. Special consideration must be given to phased plans where the peacetime operation and positioning of aircraft transitions to contingency operations with increased quantities and use of AE. Exposures given adequate protection under the peacetime phase may be at greater risk during the contingency phase. Commanders must consider these changes when approving these plans. The proper use of such features as barricades or earthfilled, steel-bin-type barricades (ARMCO, Inc., revetment or equivalent (see section V2.E5.4.)) can decrease the magnitude of a potential event and increase the explosives capacity of limited areas.
- V6.E3.4.5.1. <u>Airfield QD Criteria for PESs</u>. Table V6.E3.T4. provides criteria for airfield PESs.
 - V6.E3.4.5.2. Airfield QD Criteria for ESs
 - V6.E3.4.5.2.1. Runways, Taxiways, and Aircraft
 - V6.E3.4.5.2.1.1. For military use only, use Table V6.E3.T4.

V6.E3.4.5.2.1.2. For joint use, use criteria in Table V4.E3.T1.

V6.E3.4.5.2.2. Combat Aircraft Support Facilities

- V6.E3.4.5.2.2.1. Unhardened combat aircraft support facilities shall be separated from AE storage and operating facilities by K30 [11.9]. For asset preservation, apply incremental K40 [15.87] to K50 [19.84] based on the NEWQD.
- V6.E3.4.5.2.2.2. If these functions are located in a HAS, separation may be reduced to K18 [7.14] to the sides or rear of the HAS.
 - V6.E3.4.5.2.2.3. Other hardened facility sitings require DDESB approval.
- V6.E3.4.5.2.2.4. When operational necessity dictates, separation distances less than K18 [7.14] may be approved for ESs; however, it must be demonstrated that protection equivalent to K18 [7.14] is being provided.
- V6.E3.4.6. <u>Static Missile Battery Separation</u>. To ensure optimal effectiveness, offensive and defensive missile batteries many times must be deployed in a static (non-mobile) role in the proximity of other AE operations such as field storage or flight lines. These criteria apply to deployed static missile batteries and associated support functions:
- V6.E3.4.6.1. IMD (K11 [4.36]) shall be maintained between missile launchers, reloads, and other AE storage locations to include parked AE-loaded aircraft.
- V6.E3.4.6.2. Missile batteries deployed within the IBD of AE storage areas may be sited at K18 [7.14] to manned functions considered related to area AE operations. Likewise, missile batteries deployed in the clear zones of flight-line operations may be sited at K18 [7.14] to manned flight-line facilities.
- V6.E3.4.6.3. Those functions solely providing support to static missile units, such as motor pools, may be sited at K18 [7.14] to batteries and other AE activities when the missile battery is located in these areas. For asset preservation, use PTRD.
- V6.E3.4.6.4. No separation is required between missile batteries and the security force structures exclusively supporting them.
- V6.E3.4.7. <u>Emergency Destruction</u>. When it becomes necessary to destroy stores of AE to prevent them from falling to the enemy, care must be taken to ensure that assets otherwise not in danger of falling to the enemy are not destroyed by blast or fragments. The DoD Components shall develop specific guidance for implementing and training for emergency destruction of munitions. Normal disposal operations shall be conducted IAW Volume 5, Enclosure 3.

V6.E3.4.8. Separation from Fuel

V6.E3.4.8.1. <u>Operational Storage</u>. Quantities up to 500 gallons [1,893 liters] shall be separated from each PES by at least 50 ft [15.24 m]. Quantities between 500 to 5,000 gallons [1,893 to 18,927 liters] shall be separated from each PES by at least 100 ft [30.5 m]. Fuel should be located downhill and diked to contain a possible fuel spill.

V6.E3.4.8.2. <u>Bulk Fuel Storage</u>. For more than 5,000 gallons [18,927 liters] apply section V4.E5.13.

Table V6.E3.T4. QD for Contingency, Combat, and MOOTW Airfields

From →	Airfiel				
To ↓	Minimum Separation Distance	Asset Preservation Distance			
Manned functions not related to					
the combat mission	IBD	IBD			
Base boundaries without an easement unless manifestly unsuitable	IBD	IBD			
Crew support and billeting areas	IBD	IBD			
Central airfield support facilities	ILD	Footnote a			
Functions related to the explosives mission (manned)	ILD	Footnotes a, b			
Flight-line fire and rescue services	ILD	Footnote a			
Manned munitions operating locations (assembly, maintenance, refurbishment, etc.)	ILD	Footnote a			
Any other explosives-loaded aircraft or CAPA	IMD	Footnotes a, b			
Flight-line munitions holding area	IMD	Footnotes a, b			
Military use runways and taxiways	$D = 4.5*NEWQD^{1/3}$ $[D = 1.79*NEWQD^{1/3}]$	Footnotes a, b			
a 1. For HD 1.1 material, use one of English EQNs (W in lbs, d in ft)	the following equations:				
$d = 24*W^{1/3}$		EQN V6.E3.T4-1			
$d = 30*W^{1/3}$		EQN V6.E3.T4-2			
Metric EQNs (Q in kg, d in m)					
$d = 9.52 * Q^{1/3}$		EQN V6.E3.T4-3			
$d = 11.90*Q^{1/3}$ EQN V6.E3					
For HD 1.2, 1.3, or 1.4, apply PTRD					
b For aircraft, asset preservation distances may not provide protection from fragments. To protect					
against low-angle, high-energy fragments, aircraft should be barricaded.					

ENCLOSURE 4

TOXIC CHEMICAL MUNITIONS AND AGENTS

V6.E4.1. <u>SCOPE AND APPLICATION</u>

- V6.E4.1.1. This enclosure sets forth standards for protecting workers and the general public from the harmful effects of toxic chemical munitions and agents associated with research, testing, training, preservation and maintenance operations, storage, and demilitarization at laboratories, manufacturing plants, and depots as well as other DoD Component agent operations, exclusive of combat training and operations. They apply to:
 - V6.E4.1.1.1. <u>Blister Agents</u>. Examples include, but are not limited to:
- V6.E4.1.1.1.1. H/HD 2,2' Dich1orodiethyl Sulfide (common name is distilled mustard).
- V6.E4.1.1.1.2. H/HT 60 percent HD and 40 percent 2,2' Dichloroethylthiodiethyl Ether (common name is mustard-T mixture).
 - V6.E4.1.1.1.3. L Dichloro (2-chlorovinyl) Arsine (common name is lewisite).
 - V6.E4.1.1.2. Nerve Agents. Examples include, but are not limited to:
 - V6.E4.1.1.2.1. GB Isopropyl Methylphosphonofluoridate (common name is sarin).
- V6.E4.1.1.2.2. GA Dimethylaminoethoxy-Cyanophosphine Oxide (common name is tabun).
- $V6.E4.1.1.2.3.\ VX-0$ -ethyl S-[2-(diisopropylamino) Ethyl] Methylphosphonothioate.
- V6.E4.1.1.2.4. GD Pinacolyl Methylphosphonofluoridate (common name is soman).
 - V6.E4.1.1.2.5. Mixtures of these agents.
- V6.E4.1.2. Toxic chemical munitions may present additional hazards of blast, fragments, and thermal effects. Standards relating to these explosives hazards are addressed in other enclosures of this Volume, as well as other volumes of this Manual.
- V6.E4.1.3. This Manual does not apply to the immediate disposal of toxic chemical munitions or decontamination of toxic CAs during an emergency when the delay will cause a greater danger to human life or health.

- V6.E4.1.4. The DoD Components are responsible for developing implementing instructions and safety procedures for logistical movements, training, and field operations.
- V6.E4.1.5. The requirements of Military Standard MIL-STD-882D (Reference (d)) shall be followed.

V6.E4.2. SITING CRITERIA

V6.E4.2.1. <u>Hazard Distance Calculations</u>. (See the definition of "public exclusion distance" in the Volume 8 Glossary). Hazard distance calculations shall conform to DDESB Technical Paper 10 (Reference (e)). DDESB approved software (e.g., as provided in U.S. Army Chemical Research Development and Engineering Center publication (Reference (f))) that implements the methodology of Reference (e) may be used to perform these calculations. The calculated hazard distance is based on the greater of the maximum credible event (MCE) or the toxic CA MCE and is bounded by the one percent lethality arc for a toxic CA source containing a dose of more than:

V6.E4.2.1.1. 10.0 milligram-minute(mg-min)/cubic meter (m³) of GB.

V6.E4.2.1.2. 4.3 mg-min/m³ of VX.

V6.E4.2.1.3. 150.0 mg-min/m³ of mustards.

V6.E4.2.1.4. 0.1 milligram (mg) for inhalation-deposition of VX.

V6.E4.2.2. <u>Personnel Control</u>. Positive means shall be taken to ensure that unprotected personnel do not enter hazard zones and shall include written procedures that must be reviewed and updated, as necessary. However, positive control of an area, which ensures personnel can evacuate or be protected before exposure in the case of an accident, may be developed instead of absolute exclusion. Details of such control procedures shall be included in the site and general construction plans.

V6.E4.3. <u>WORKPLACE AIRBORNE EXPOSURE LIMIT (AEL)</u>. The Army Surgeon General establishes the maximum permissible concentrations (AELs) listed in Table V6.E4.T45. AELs are time-weighted averages (TWAs) or ceiling values that define the permissible limits of exposure for unprotected personnel.

Table V6.E4.T45. AELs

			CA (mg/m ³)			
	Exposure Limit	GD	GA/GB	VX	H/HD & H/HT	La
		Unmasked A	Agent Work	er		
8	s-hour TWA in any work shift	3 x 10 ⁻⁵	1 x 10 ⁻⁴	1 x 10 ⁻⁵	3 x 10 ⁻³ (Footnote b)	3 x 10 ⁻³ (Footnote b)
	Non-Age	ent Worker a	and General	Population		
7	2-hour TWA	3 x 10 ⁻⁶	3 x 10 ⁻⁶	3 x 10 ⁻⁶	1 x 10 ⁻⁴ (Footnote c)	3 x 10 ⁻³ (Footnote b)
(Ceiling Value ^d	3 x 10 ⁻⁵	1 x 10 ⁻⁴	1 x 10 ⁻⁵	3 x 10 ⁻³ (Footnote b)	3 x 10 ⁻³ (Footnote b)
	Source Emission Limit					
1-hour TWA 1×10^{-4} 3×10^{-4} 3×10^{-4} 3×10^{-2} 3×10^{-2}		3×10^{-2}				
a	All concentrations measured as	lewisite.				
b	8 5					
	as HD.					
c	c It is recommended that this level of detection (using a 12-hour sampling time) be demonstrated					
<u> </u>	and used at all sites where mustard shall be transported and destroyed.					
d						
	an average value over the minimum time to detect the specified concentration.					

V6.E4.4. <u>TOXIC CA HAZARD ANALYSES, MEASUREMENTS, AND EXPOSURE</u> CONTROLS

V6.E4.4.1. <u>Hazard Analyses</u>

V6.E4.4.1.1. Hazard analyses shall be conducted for all new operations involving toxic CAs or when there is a change in existing production, process, or control measures that may result in an increase in airborne or contact concentrations of toxic CAs. Hazard analyses shall be retained for 40 years.

V6.E4.4.1.2. If hazard analyses indicate that an operation may expose personnel to toxic CAs above the AEL, control measures shall be instituted and procedures shall be established so that the actual exposure is measured.

V6.E4.4.2. Measurements

V6.E4.4.2.1. Devices for sampling and analyzing workplace air shall measure and alarm within 10 minutes when toxic CAs are present in excess of the 8-hour TWA concentrations.

V6.E4.4.2.2. When the interior of reservoirs, pipes, and such systems are sampled, the volume of the item or system being sampled as well as the volume of the sample must be recorded and associated with the measured concentrations.

V6.E4.4.2.3. Decontaminating solutions shall not be analyzed for residual toxic CA for the purpose of certifying a level of decontamination. Suspected toxic CAs shall be extracted from samples with suitable solvents where analyses are required. Air may be an appropriate solvent for volatile agents.

V6.E4.4.3. Exposure Control

- V6.E4.4.3.1. When exhaust systems are used to control exposure, measurements of system effectiveness such as static pressure shall be made at the start of each operation and at least every 3 months.
- V6.E4.4.3.2. Before beginning toxic CA operations, the hazard zone associated with those operations shall be under positive control IAW paragraph V6.E4.2.2.
- V6.E4.4.3.3. If personnel exposures will equal or exceed the applicable AEL, personnel shall be protected by personal protective equipment (PPE) specifically approved by the Army Surgeon General or as indicated in Table V6.E4.T26.
- V6.E4.4.3.4. Procedures shall be developed to address hazards involved in maintenance and repair operations.

<u>Table V6.E4.T26</u>. <u>PPE^a and Employee Exposure Potential^b</u>

	Toxic CAs (mg/m ³)				
Occupational Scenario	GD	GA/GB	VX	H/HD & H/HT	L
Unmasked agent worker					
A full facepiece, chemical canister, air purifying protective mask will be on hand for escape. (The M9, M17, or M40 series masks are acceptable for that purpose. Other masks certified as equivalent may be used.) ^c	3 x 10 ⁻⁵ (Footnote d)	1 x 10 ⁻⁴ (Footnote d)	1 x 10 ⁻⁵ (Footnote d)	3 x 10 ⁻³ (Footnote e)	3 x 10 ⁻³ (Footnote e)
2. Masked personnel in routine ope	rations				
 a. A National Institute of Occupational Safety and Health (NIOSH)-approved pressure demand full facepiece self- contained breathing apparatus (SCBA) or supplied air respirator with escape air cylinder may be used. b. Alternatively, a full facepiece, chemical canister, air purifying protective mask is acceptable for that purpose (i.e., M9, M17, or M40 series or other certified equivalent).^c 	$> 3 \times 10^{-5}$ to 6×10^{-2}	$> 1 \times 10^{-4}$ to 2×10^{-1}	$> 1 \times 10^{-5}$ to 2×10^{-2}	3 x 10 ⁻³	3 x 10 ⁻³
3. Personnel conducting emergency	operations or	operations in u	nknown but po	tentially high a	gent
a. NIOSH-approved pressure demand full facepiece SCBA with protective ensemble. f, g b. During emergencies, the best available respiratory protection and personnel ensemble will be used. If protection in 3.a. is not available, use of a full facepiece, chemical canister, air purifying protective mask with hood is acceptable. Only the M9 or M40 series masks are acceptable. f, g	$> 6 \times 10^{-2}$	> 2 x 10 ⁻¹	> 2 x 10 ⁻²	> 3 x 10 ⁻³ (Footnote h)	$> 3 \times 10^{-3}$ (Footnote h)

Table V6.E4.T26. PPE^a and Employee Exposure Potential, b Continued

a	Qualitatively fit all workers required to use respiratory protective devices. Quantitative fit testing may be performed using surrogate masks.
b	Employee exposure potential is based on an 8-hour TWA measurement. All values in this table are 8-hour TWAs unless otherwise noted. The TWA is the concentration to which workers may be repeatedly exposed, for a normal 8-hour workday and 40-hour workweek, day after day, without adverse effects. TWAs permit excursions above the limit provided they are compensated by equivalent excursions below the limit during the workday. Excursions above the TWA should be controlled even where the 8-hour TWA is within recommended limits.
c	Air-purifying masks may not be used in oxygen deficient atmospheres.
d	Determined by required continuous air monitoring.
e	This represents ceiling value determined by continuous real time monitoring (with alarm) at the 0.003 mg/m ³ level of detection. Respiratory protection must be immediately available in case concentration rises above 0.003 mg/m ³ . Engineering and work practice controls shall be used to limit employee exposure potential to the extent practical.
f	Examples of such protective ensembles include Toxicologic Agent Protective Ensemble, Self-Contained and the Demilitarization Protective Ensemble.
g	For emergency masked escape, a full facepiece, chemical canister, air-purifying protective mask (DoD Component-certified masks) is acceptable.
h	Because agents H and L are potential carcinogens, the highest level of respiratory and dermal protection shall be provided to all workers exposed. An air-purifying protective mask is not suitable for this purpose.

V6.E4.5. <u>MEDICAL SURVEILLANCE</u>. Before being assigned to toxic CA duties and on an annual basis thereafter, health assessments shall be provided for each employee to establish a baseline health record. Annual assessments shall be used to determine deviations from the baseline.

V6.E4.6. WORKER PPE

- V6.E4.6.1. Positive engineering and administrative controls shall be incorporated in all operations involving toxic CAs to preclude or minimize the need for PPE.
- V6.E4.6.2. A respiratory protection program shall be established in conformance with DoD Instruction 6055.1 and DoD Instruction 6055.05 (References (g) and (h)) for approved respiratory requirements. The wearer's face shall be clean-shaven to the extent that there is no interference of any facial hair growth with the sealing surfaces of the protective mask. Personnel with beards shall be denied access to agent storage and operating areas unless suitable emergency egress respirator(s) can be provided.
- V6.E4.6.3. Personnel shall use PPE recommended by the hazard analysis. (See Table V6.E4.T26.)

V6.E4.7. ADMINISTRATIVE AND WORK PRACTICE CONTROLS

V6.E4.7.1. Containment

- V6.E4.7.1.1. Containment is the principal control measure for prevention of exposure of personnel to toxic CAs.
- V6.E4.7.1.1.1. Total containment is required for those operations involving toxic chemical munitions that contain explosive components when the operation may subject the explosives components to a potential initiating stimulus. Total containment requires the equipment or facility to be a DDESB-approved design capable of containing all the reaction gases, detectable toxic CAs, and fragments from the largest explosion or detonation that could occur without causing equipment or facility rupture or leakage. Operations requiring total containment include, but are not limited to:
- V6.E4.7.1.1.1. Toxic chemical munition cutting, sawing, milling, drilling, punching, or shearing operations that require the machine tool to remove or displace metal before or after contact with the explosives.
- V6.E4.7.1.1.2. Operations in which the toxic chemical munitions arming and functioning environments can be duplicated by the equipment or process.
- V6.E4.7.1.1.3. Disassembly of armed or possibly armed toxic chemical munitions.
- V6.E4.7.1.1.4. Disassembly of explosive components from toxic chemical munitions that requires application of significantly greater leverage or torque than that required for assembly.
- V6.E4.7.1.1.2. Vapor containment is required for those operations involving toxic CAs without explosives components and for those operations involving toxic chemical munitions containing explosive components that do not subject the explosive components to a potential initiating stimulus. Vapor containment requires the equipment or facility to be a DDESB-approved design capable of containing non-explosion releases of toxic CAs. Operations requiring vapor containment include, but are not limited to:
- V6.E4.7.1.1.2.1. Toxic chemical munitions punching, drilling, or sawing operations for removal of toxic CAs.
 - V6.E4.7.1.1.2.2. Burster-well removal.
- V6.E4.7.1.1.2.3. Transfer of toxic CAs from bulk storage tanks, containers, or toxic chemical munitions into holding tanks, chemical detoxification reactors, incinerators, or similar processing equipment (e.g., may be found in a production, demilitarization, or disposal line).

- V6.E4.7.1.1.2.4. Research, development, test, and evaluation chamber operations.
- V6.E4.7.1.2. Containment is not required for operations associated with field storage and maintenance activities (e.g., shipping, storage, receiving, re-warehousing, minor maintenance, surveillance inspection, repair, and encapsulation).
- V6.E4.7.2. <u>Training and Information</u>. Anyone who works with toxic chemical munitions and agents (e.g., agent workers, firefighters, and medical and security personnel) shall receive training to enable them to work safely and to understand the significance of toxic CA exposures. This training shall include, but is not limited to, information on sources of exposure, adverse health effects, practices and controls used to limit exposures, environmental issues, medical monitoring procedures, and employee responsibilities in health protection programs.
- V6.E4.7.3. <u>Recordkeeping</u>. Recordkeeping pertaining to exposure determination and measurement, mechanical ventilation, employee training, medical surveillance, and access to records shall be consistent with Reference (h).

V6.E4.7.4. <u>Labeling and Posting of Hazards</u>

V6.E4.7.4.1. Signs and labels to warn personnel of hazards of toxic CAs are required for:

V6.E4.7.4.1.1. Work areas.

V6.E4.7.4.1.2. Contaminated clothing and equipment.

V6.E4.7.4.1.3. Identification of restricted-use areas.

- V6.E4.7.4.2. When items or materials are contaminated or suspected of being contaminated with toxic CAs, they shall be marked as follows:
- V6.E4.7.4.2.1. The applicable supplemental chemical hazard symbol (see Figure V1.E10.F34.) with "XXXXX" indicates that the items or materials have been completely decontaminated and may be released for general use or sold to the general public. Items or materials are completely decontaminated when they have been subjected to procedures that are known to completely degrade the toxic CA molecule, or when analyses, approved by the DDESB, have shown that the total quantity of toxic CA is less than the minimal health effects dosage as determined by the Office of the Surgeon General of the Army.
- V6.E4.7.4.2.2. The applicable supplemental chemical hazard symbol (see Figure V1.E10.F34.) with "XXX" indicates that the items or materials have been decontaminated. Tests or monitoring shall be conducted IAW the DoD Component requirements to verify that concentrations do not exceed the AEL for an unmasked agent worker in Table V6.E4.T45.
- V6.E4.7.4.2.3. The applicable supplemental chemical hazard symbol (see Figure V1.E10.F34.) with a single "X" indicates the items or materials have been partially

decontaminated of the indicated toxic CA. Further decontamination processes are required before the item is moved or any maintenance or repair is performed without the use of PPE.

- V6.E4.7.4.3. When facilities or rooms are contaminated or suspected of being contaminated with toxic CAs, they shall be marked as follows (excluding magazines that use the supplemental chemical hazard symbols shown in Figure V1.E10.F34.):
- V6.E4.7.4.3.1. <u>5R No Agent Hazard</u>. A supplemental chemical hazard symbol (see Figure V1.E10.F34.) with "RRRR" indicates that all previously contaminated surfaces are decontaminated and analyzed to demonstrate the absence of residual toxic CAs, and air sampling indicates toxic CA vapor concentration is less than the 8-hour TWA for an unmasked agent worker (see Table V6.E4.T15.). The air is sampled at a temperature of 70 degrees Fahrenheit (°F) [21.1 degrees Celsius (°C)] or greater, with the facility's ventilation system operating.
- V6.E4.7.4.3.2. <u>4R Controlled Agent Vapor Hazard</u>. A supplemental chemical hazard symbol (see Figure V1.E10.F34.) with "RRRR" indicates that all previously contaminated surfaces are decontaminated using locally approved procedures and air sampling indicates toxic CA vapor concentration is less than the 8-hour TWA for an unmasked agent worker (see Table V6.E4.T45.). The air is sampled at a temperature of 70 °F [21.1 °C] or greater, with the facility's ventilation system operating.
- V6.E4.7.4.3.3. <u>3R Contained Agent Hazard</u>. A supplemental chemical hazard symbol (see Figure V1.E10.F34.) with "RRR" indicates that any toxic CAs are in containers or packaging that, if left undisturbed, will prevent agent vapor or contact hazards.
- V6.E4.7.4.3.4. <u>2R Agent Vapor Hazard</u>. A supplemental chemical hazard symbol (see Figure V1.E10.F34.) with "RR" indicates that any toxic CAs are in containers or packaging that, if left undisturbed, prevent contact hazards.
- V6.E4.7.4.3.5. <u>IR Agent Hazard</u>. A supplemental chemical hazard symbol (see Figure V1.E10.F34.) with "R" indicates the possibility of toxic CA contact or vapor hazards, or agents in a single container or packaging that may leak. This includes rooms being used for operations that may cause agents to be released from engineering controls due to accidental causes.

V6.E4.7.5. Emergencies

- V6.E4.7.5.1. In case of an accidental release of a toxic CA that may result in personnel exposure, all nonessential and unprotected personnel shall evacuate immediately. Contaminated areas shall be decontaminated to applicable Table V6.E4.T45. AELs before normal operations are resumed.
- V6.E4.7.5.2. Special medical surveillance shall be started within 24 hours for all personnel present in the potentially affected area at the time of the emergency.

V6.E4.7.5.3. The DoD Component shall maintain up-to-date chemical accident and incident control plans and conduct practice exercises of these plans at least annually.

V6.E4.7.6. <u>Toxic CA Decontamination</u>

- V6.E4.7.6.1. When toxic CAs are spilled or released, immediate action shall be taken to contain the spill and clean up the agent in the immediate area of the spill.
- V6.E4.7.6.2. Before leaving contaminated work areas, the external surfaces of the PPE shall be decontaminated.
- V6.E4.7.6.3. When PPE becomes contaminated with toxic CAs, the outside layer of clothing shall be removed and decontaminated as soon as possible.
- V6.E4.7.6.4. PPE that has been worn in known contaminated areas (toxic CA detected) shall be decontaminated and monitored before reuse. Because mustard penetrates into many protective materials with time, reuse of any PPE that has been contaminated with liquid mustard is not permitted. PPE that has been worn in potentially contaminated areas (when no agent leakage has been visually observed or detected by use of field detection equipment) shall be monitored before being moved to areas accessible to non-agent workers.
- V6.E4.7.6.5. Monitoring of protective clothing and equipment shall include containerization at 70 °F [21.1 °C] or higher for at least 4 hours, with subsequent analysis of a portion of the interior atmosphere of the container for the toxic CA. The volume of the container as well as the sample volume must be noted.
- V6.E4.7.6.6. PPE found to emit toxic CA concentrations above the XXX level after decontamination shall not be reused. It shall be disposed of IAW the DoD Component guidance and in compliance with all Federal, State, and local requirements.
- V6.E4.7.6.7. Before toxic CA disposal systems are converted to different agents, the piping, tanks, etc. of the disposal systems shall be filled with decontaminating solution and a contact time of 10 half lives or greater shall be provided. Walls and floors of process areas shall be decontaminated to ensure the absence of contact hazards.
- V6.E4.7.7. <u>Recertification of Protective Clothing</u>. After decontamination, clothing that has been determined to be XXX may be laundered, visually examined, and recertified by the DoD Component for use. Other PPE, such as boots and gloves, shall be tested, laundered, and recertified for use in the same manner.
- V6.E4.7.8. <u>Transportation of Items or Materials Contaminated with Toxic CAs</u>. Items or materials contaminated with toxic CAs may be transported from one location to another. They shall be encapsulated within an agent-tight barrier. In addition, the following shall be overpacked in compatibly lined drums or provided with other suitably tested containment before being transported:

- V6.E4.7.8.1. Items or materials potentially contaminated with liquid toxic CA.
- V6.E4.7.8.2. Items or materials that fail a XXX determination.
- V6.E4.7.8.3. Items or materials suspected of offering hazards due to skin exposure to a toxic CA.
- V6.E4.7.9. <u>Transportation of Toxic Chemical Munitions and Bulk Agents</u>. The requirements established by the DoD Component shall be met.
- V6.E4.8. ENGINEERING DESIGN GUIDANCE FOR FACILITIES. The chemical handling and maintenance areas associated with industrial operations shall be isolated from the main facility and shall be operated at a negative pressure with respect to the main facility area. The agent handling rooms shall be equipped with local exhaust ventilation that may be cascaded to more contaminated areas and exhausted out of a common exhaust stack. All air leaving the facility shall be filtered through redundant filter banks or other DDESB-approved decontamination methods. The flow of air (negative pressures) shall go from less-hazardous areas to more-hazardous areas.
- V6.E4.8.1. <u>Air Ventilation Systems</u>. Air ventilation systems shall be designed and periodically tested to ensure that control of toxic CA-contaminated exhaust shall not exceed source emission limits of Table V6.E4.T45.
- V6.E4.8.1.1. Filters or scrubbers for exhaust air shall be designed and approved for the MCE of the operations involved.
- V6.E4.8.1.2. Redundant filters shall be used when filter breakthrough of the toxic CA is expected. Filters shall be changed when agent breaks through the filter that is just upstream of the last filter.
- V6.E4.8.1.3. All exhaust equipment shall have backup blowers that automatically engage if the main blower fails.
- V6.E4.8.1.4. Filter systems shall be fitted with the means to measure the pressure drop across the filters.
- V6.E4.8.1.5. Exhaust hoods and glove boxes shall be designed to contain toxic CAs so that concentrations specified in Table V6.E4.T45. for unmasked agent workers are not exceeded outside engineering controls. The design of these items shall permit airflow adjustments sufficient to maintain the required protection level when laboratory equipment is in place.
- V6.E4.8.1.5.1. Catch basins and traps or spill trays of sufficient capacity to contain the quantity of toxic CA involved shall be provided within hoods and glove boxes.

- V6.E4.8.1.5.2. Glove boxes shall be used when the hazards analysis indicates that toxic CA aerosols or dusts may be present during an operation.
- V6.E4.8.1.6. Special design features shall be used when exposed explosives are involved to segregate explosives from air ventilation systems.

V6.E4.8.2. Mechanical and Utilities Design for Facilities

- V6.E4.8.2.1. The design parameters shall consider equipment and process layout, makeup airflow, and operational positions with regard to maintaining flow balance and cross currents. The system shall maintain negative pressure in operating areas in relation to hallways, offices, and other nontoxic CA areas.
- V6.E4.8.2.2. Working surfaces, walls, floors, and ceilings within a facility likely to be contaminated shall be constructed of agent-resistant materials. Flooring material shall cover wall surfaces to a height of 6 inches [15.2 centimeters].
- V6.E4.8.2.3. Access to nontoxic CA areas (e.g., utilities, mechanical rooms, etc.) shall be accomplished without entry into toxic CA areas.
- V6.E4.8.2.4. Electrical systems shall be equipped with a backup power source designed to start automatically and supply sufficient power to support critical functions in the event of power outage.
- V6.E4.8.2.5. Safety showers and eyewash fountains shall be readily accessible and tested.
- V6.E4.8.2.6. Water outlets in a toxic CA operational facility shall be fitted with backflow devices.
- V6.E4.8.2.7. Dedicated liquid waste systems shall be designed to collect and hold potentially toxic CA-contaminated effluent produced by the activity until disposal IAW applicable laws. Vents or other openings in the waste system shall be fitted with approved toxic CA filters or connected or exhausted to facility toxic CA air filtration system.
- V6.E4.8.2.8. Decontamination facilities of sufficient capacity to catch and contain liquid effluents shall be provided for toxic CA operations. Adequate decontamination solution shall be available for immediate use on personnel or on facilities.
- V6.E4.8.2.9. When operations require work assignments to be conducted at exposure levels above or potentially above the AEL for unmasked agent workers (see Table V6.E4.T45.), change facilities with showers shall be provided.

V6.E4.8.3. General Design Considerations

- V6.E4.8.3.1. <u>Facility Alarms and Monitors for Engineering Systems</u>. Each toxic CA facility shall have a master alarm and control panel that will permit functional verification of the exhaust blowers and air handlers. Visual and audible alert alarms shall be keyed to this master alarm panel to indicate failures.
- V6.E4.8.3.2. <u>Fire Detection and Protection</u>. Fire detection and protection systems for production and maintenance facilities shall comply with the requirements and guidelines in U.S. Army Armament and Research Development Command publication (Reference (i)).
- V6.E4.8.3.3. <u>Bulk Storage Tanks</u>. Impermeable dikes to hold at least 110 percent of the tank capacity, plus the required volume of decontaminant solution, shall be placed around all bulk agent tanks, reactors, and mixers. However, a system designed to pump the toxic CA from the dikes to a vessel designed to accommodate the decontamination will satisfy this requirement that the dike contain sufficient volume for the decontaminating solutions.
- V6.E4.8.3.4. <u>Isolation of Facility Functions</u>. Toxic CA facilities shall be designed to isolate unrelated activities by physical barriers or approved engineering controls. Design criteria shall prevent explosives from entering drain lines and sumps containing toxic CAs.
- V6.E4.8.3.5. <u>Monitoring</u>. Air monitoring stations shall be established around toxic CA operational areas and storage areas to determine if Table V6.E4.T45. AELs are exceeded. In laboratory environments, this requirement is met by routine area monitors and stack sampling.
- V6.E4.8.3.5.1. Monitoring analyses conducted for the purpose of demonstrating compliance with AELs shall be based on DoD Component-certified reference materials.
- V6.E4.8.3.5.2. Monitoring analyses conducted for the purpose demonstrating compliance with AELs shall be conducted under quality assurance plans that address the:
- V6.E4.8.3.5.2.1. Production, characterization, and storage of DoD Component-certified reference materials.
- V6.E4.8.3.5.2.2. Documentation of precision, accuracy, and quantification limits of analytical methodology.
 - V6.E4.8.3.5.2.3. External oversight of laboratory results.

ENCLOSURE 5

RISK-BASED SITING

V6.E5.1. SCOPE. This enclosure provides guidance and minimum requirements for quantitative risk-based siting. It provides the basis for quantifying the risks from a PES to personnel at each exposed ES (individual risk (probability of fatality (P_f))) and at all exposed ESs (group risk (expected fatalities (E_f))) by performing a quantitative risk assessment when the QD criteria of this Manual cannot be met. Procedures are provided for preparing, submitting, and periodically reviewing risk-based site plans.

V6.E5.2. RISK-BASED SITING TOOL

- V6.E5.2.1. Safety Assessment for Explosives Risk (SAFER[©]) is a DDESB-approved software code (tool) for conducting risk-based explosives safety siting (DDESB Technical Paper 19 (Reference (j))). A detailed description of the approved risk and analysis approach and methodology (model) implemented in SAFER[©] is given in DDESB Technical Paper 14 (Reference (k)).
- V6.E5.2.2. The approved model for risk-based siting (Reference (k)) provides risk estimates for individual and group risks.
- V6.E5.2.2.1. P_f is a function of the probability of an explosives event, the probability of fatality given an event and exposure, and the exposure of one person.
- V6.E5.2.2.2. E_f is a function of the probability of an explosives event, the probability of fatality given an event and exposure, and the exposure of all persons within the risk-based evaluation distance.
 - V6.E5.2.2.3. The approved model treats those risk estimates as statistical distributions.
- V6.E5.2.3. The approved model is only applicable if all PESs are separated by IMD IAW this Manual, or the individual NEWQDs for each PES are summed and treated as a single PES.
- V6.E5.3. <u>RISK-BASED SITE PLANNING REQUIREMENTS</u>. A risk-based explosives safety site plan submitted to the DDESB for approval must satisfy these conditions:
- V6.E5.3.1. Have in place a current QD waiver, exemption, or Secretarial Certification, or an approved justification for the proposed siting. In the latter case, the DoD Component shall determine procedures for approving the justification. The DoD Component-approved justification shall be provided with the risk-based explosives safety site plan; this justification is provided for information purposes only and is not subject to DDESB approval.

- V6.E5.3.2. Use the latest approved version of the SAFER[©] code or equivalent DDESB-approved analysis tools for risk-based explosives safety site plan assessments. (See section V6.E5.7. for requirements for equivalent analysis tools.) The DoD Components may submit explosives safety site plans to the DDESB for approval that were initiated under previous versions of SAFER[©] or the equivalent DDESB-approved analysis tool.
- V6.E5.3.3. Evaluate all ESs within the ES group exposed by the PES (of the PES/ES pair not meeting QD separation criteria). The ES group contains those ESs out to a distance from the PES where contributions to P_f are no longer significant (i.e., out to the risk-based evaluation distance where P_f is equal to 1×10^{-8} for an individual present 24/7/365 in the open or IBD, whichever is greater).
- V6.E5.3.4. Determine P_f by summing the risks from all PESs that expose the ES to significant risk (i.e., from all PESs for which the ES is in the ES group exposed by the PES).
- V6.E5.3.5. Evaluate ESs exposed to a new PES and include significant risks from all other PESs.
- V6.E5.3.6. Determine group risk by summing all P_f, as explained in paragraph V6.E5.3.4., for all of the ESs within the ES group, as described in paragraph V6.E5.3.3.
 - V6.E5.3.7. Use (i.e., input) the full siting amount (NEWQD) and full yield.
- V6.E5.3.8. Accept, as the DoD Component, the risks not evaluated by the DDESB-approved risk tool (i.e., risks to facilities, equipment, assets, and mission). This risk acceptance by the DoD Component does not address other violations of this Manual.
- V6.E5.3.9. Ensure the results of the quantitative risk assessment satisfy the criteria of Table V6.E5.T17.

Table V6.E5.T47. Risk-Based Explosives Siting Acceptance Criteria

Risk to:	Criteria:
Any one related individual – Related P _f	$\leq 1 \times 10^{-4}$ per year
All related individuals – Related $E_{\rm f}$	$\leq 1 \times 10^{-3}$ per year
Any one unrelated individual – Unrelated P _f	$\leq 1 \times 10^{-6}$ per year
All unrelated individuals – Unrelated E _f	≤ 1x10 ⁻⁵ per year

- V6.E5.4. <u>RISK-BASED EXPLOSIVES SAFETY SITE PLAN DOCUMENTATION</u> <u>REQUIREMENTS</u>. Risk-based explosives safety site plans submitted to the DDESB for approval must include:
- V6.E5.4.1. The DoD Component approved justification for not meeting QD. (See paragraph V6.E5.3.1.)

- V6.E5.4.2. Explanation of assumptions made for the inputs in the DDESB-approved risk tool to define the situation to be analyzed.
 - V6.E5.4.3. Explanation of inputs used in the DDESB-approved risk tool.
- V6.E5.4.4. Summary of results compared to the risk-based siting acceptance criteria IAW Table V6.E5.T47.
 - V6.E5.4.5. Data required IAW paragraph V1.E5.1.3. (Site plan documentation is required.)
- V6.E5.5. <u>RISK-BASED EXPLOSIVES SAFETY SITE PLAN REVIEW REQUIREMENTS</u>. DDESB-approved risk-based site plan reviews shall be conducted:
- V6.E5.5.1. By the originating DoD Component a minimum of every 5 years to ensure that siting conditions have not changed. If conditions have not changed, this information shall be documented in the site plan files at the installation and at the DoD Component confirming the continued acceptable status of the site plan. If conditions have changed, paragraph V6.E5.5.2. shall be applied.
- V6.E5.5.2. Whenever DDESB-approved siting assumptions and the risk-based program inputs change and those changes have a potential increase on individual or group risk, or if there is uncertainty as to what the risk impact will be. Examples of changes that might increase individual and group risk are adding additional personnel to an ES, adding a new ES, increasing NEWQD at a PES, adding a new PES, a change in PES mission, and changes in ES construction. In such cases, the existing risk-based explosives safety site plan shall be updated and reevaluated to determine the risk impact of the changes using one of these methods:
- V6.E5.5.2.1. If risk does not violate the acceptance criteria in Table V6.E5.T47., a revised risk-based explosives safety site plan shall be prepared IAW the procedures in sections V6.E5.3. and V6.E5.4. and submitted to the DDESB for approval.
- V6.E5.5.2.2. If risk does violate the acceptance criteria in Table V6.E5.T47. but does not increase beyond the DDESB-approved risk-based siting criteria in effect at the time the explosives safety site plan was previously approved, a revised risk-based explosives safety site plan shall be prepared IAW the procedures in sections V6.E5.3. and V6.E5.4. and submitted to the DDESB for approval.
- V6.E5.5.2.3. If the risk violates both the acceptance criteria in Table V6.E5.T47. and the DDESB-approved risk-based siting acceptance criteria in effect at the time the explosives safety site plan was previously approved, the DDESB-approved risk-based siting is no longer valid, and the DDESB must be so notified.

- V6.E5.6. <u>QUANTITATIVE RISK MANAGEMENT COMPARATIVE ANALYSIS</u>. It is recommended that a DDESB-approved risk-based assessment model be used for conducting comparative analyses for risk management purposes. (See paragraph V6.E5.3.2.)
- V6.E5.7. <u>EQUIVALENT RISK-BASED ANALYSIS TOOL</u>. An equivalent risk-based analysis tool for use in risk-based siting must meet these requirements to be approved by the DDESB:
- V6.E5.7.1. Address all applicable aspects of the approved risk-based model. (See Reference (k).)
 - V6.E5.7.2. Document all data sources used to develop the algorithms used in the model.
- V6.E5.7.3. Provide software validation and verification results to the DDESB for an assessment and have the software certified by the DoD Information Technology Security Certification and Accreditation Process.
- V6.E5.7.4. Provide the results of a peer review of the model to the DDESB for an assessment.

GLOSSARY

ABBREVIATIONS AND ACRONYMS

AE ammunition and explosives
AEL airborne exposure limit
AGM aboveground magazine

BLAHA basic load ammunition holding area

BLSA basic load storage area

°C degrees Celsius CA chemical agent

CAPA combat aircraft parking area

DDESB Department of Defense Explosives Safety Board

DUSD(I&E) Deputy Under Secretary of Defense for Installations and Environment

ECM earth-covered magazine E_f expected fatalities

EQN equation ES exposed site

°F degrees Fahrenheit

FARP forward arming and refueling point

ft foot or feet

GA dimethylaminoethoxy-cyanophosphine oxide (common name is tabun)

(nerve agent)

GB isopropyl methylphosphonofluoridate (common name is sarin) (nerve

agent)

GD pinacolyl methylphosphonofluoridate (common name is soman) (nerve

agent)

HAS hardened aircraft shelter

HD hazard division

H/HD 2,2' dichlorodiethyl sulfide (common name is distilled mustard) (blister

agent)

H/HT 60% HD and 40% 2,2' dichloroethylthiodiethyl ether (common name is

mustard-T mixture) (blister agent)

IAW in accordance with

IBD inhabited building distance

ILD intraline distance IMD intermagazine distance JTF Joint Task Force

kg kilogram kPa kilopascal

L dichloro (2-chlorovinyl) arsine (common name is lewisite) (blister agent)

lbs pounds

m meter cubic meter

MCE maximum credible event

mg milligram

mg-min milligram-minute MIL-STD Military Standard

MOOTW military operations other than war

NEWQD net explosive weight for quantity-distance

NIOSH National Institute of Occupational Safety and Health

 $\begin{array}{ll} PES & potential\ explosion\ site \\ P_f & probability\ of\ fatality \end{array}$

PPE personal protective equipment

psi pounds per square inch PTRD public traffic route distance

QD quantity-distance

SAFER[©] Safety Assessment for Explosives Risk SCBA self-contained breathing apparatus

TWA time-weighted average

USD(AT&L) Under Secretary of Defense for Acquisition, Technology, and Logistics

VX 0-ethyl S-[2-(diisopropylamino) Ethyl] Methylphosphonothioate (nerve

agent)



Department of Defense MANUAL

NUMBER 6055.09-M, Volume 7 February 29, 2008 Administratively Reissued August 4, 2010

USD(AT&L)

SUBJECT: DoD Ammunition and Explosives Safety Standards: Criteria for Unexploded

Ordnance, Munitions Response, Waste Military Munitions, and Material

Potentially Presenting an Explosive Hazard

References: See Enclosure 1

V7.1. PURPOSE

- V7.1.1. <u>Manual</u>. This Manual is composed of several volumes, each containing its own purpose, and administratively reissues DoD 6055.09-STD (Reference (a)). The purpose of the overall Manual, in accordance with the authority in DoD Directives 5134.01 and 6055.9E (References (b) and (c)), is to establish explosives safety standards (hereafter referred to as "standards") for the Department of Defense.
- V7.1.1.1. These standards are designed to manage risks associated with DoD-titled ammunition and explosives (AE) by providing protection criteria to minimize serious injury, loss of life, and damage to property.
- V7.1.1.2. Due to the size and complexity of this Manual, alternate paragraph numbering has been approved for use throughout. The initial numeric set (V#) refers to the volume number within the Manual; the second set (E#) refers to the enclosure number; and subsequent numbers refer to the section, paragraph, and subparagraph numbers. If there is no E#, the reference is to a section above the signature of the volume.
- V7.1.2. <u>Volume</u>. This Volume provides criteria for unexploded ordnance (UXO), munitions response, waste military munitions, and material potentially presenting an explosive hazard (MPPEH).

V7.2. APPLICABILITY. This Volume:

V7.2.1. Applies to:

- V7.2.1.1. OSD, the Military Departments, the Office of the Chairman of the Joint Chiefs of Staff and the Joint Staff, the Combatant Commands, the Office of the Inspector General of the Department of Defense, the Defense Agencies, the DoD Field Activities, and all other organizational entities within the Department of Defense (hereafter referred to collectively as the "DoD Components").
 - V7.2.1.2. DoD-titled AE wherever it is located.
- V7.2.1.3. DoD personnel and property when potentially endangered by known host-nation or off-installation AE hazards.
 - V7.2.1.4. DoD facilities siting and construction, except as indicated in paragraph V7.2.2.
- V7.2.1.5. The evaluation of non-DoD explosives siting submissions on DoD installations (see section V4.E5.21.).
- V7.2.2. Provided the documentation requirements of paragraph V7.E2.3.5. are met, does not apply to:
- V7.2.2.1. Existing facilities, or those approved for construction under then-current editions of these standards. This exception applies for the balance of the useful lives of such facilities provided:
 - V7.2.2.1.1. The facility continues to be used for its intended purpose.
 - V7.2.2.1.2. The explosives safety hazards are not increased.
 - V7.2.2.1.3. Redesign or modification is not practicable.
- V7.2.2.1.4. The quantity of AE cannot be reduced for reasons of operational necessity.
- V7.2.2.2. Those planned facilities that do not meet these standards, but have been certified by the Heads of the DoD Components (see section V1.E3.4.) as essential for operational or other compelling reasons.
- V7.2.2.3. Other situations that, upon analysis by the Heads of the DoD Components and the Department of Defense Explosives Safety Board (DDESB), are determined to provide the required degree of safety through use of protective construction or other specialized safety features.

V7.3. DEFINITIONS

V7.3.1. Abbreviations and Acronyms. See Glossary.

- V7.3.2. Terms. See Volume 8 of this Manual.
- V7.4. <u>POLICY</u>. As established in Reference (c) and consistent with peacetime, contingency, or wartime operational requirements and corresponding DoD military munitions requirements from the broadest and most fundamental explosives safety management (ESM) perspective, it is DoD policy to:
- V7.4.1. Provide the maximum possible protection to people and property from the potential damaging effects of DoD military munitions (explosive and chemical). Applying the standards herein provides only the minimum protection criteria for personnel and property, and greater protection should always be provided when practicable.
- V7.4.2. Minimize exposures consistent with safe and efficient operations (i.e., expose the minimum number of people for the minimum time to the minimum amount of explosives or chemical agents (CAs)).
- V7.5. RESPONSIBILITIES. See Enclosure 2.
- V7.6. <u>PROCEDURES</u>. See Enclosures 3 through 6. Criteria provided in this Manual are given in English units (e.g., foot or feet (ft), pounds (lbs), pounds per square inch (psi)), with metric equivalents shown in brackets (e.g., meters (m), kilograms (kg), kilopascals (kPa)).
- V7.7. <u>RELEASABILITY</u>. UNLIMITED. This Volume is approved for public release and is available on the Internet from the DoD Issuances Website at http://www.dtic.mil/whs/directives.
- V7.8. <u>EFFECTIVE DATE</u>. This Volume is effective upon its publication to the DoD Issuances Website.

Enclosures

- 1. References
- 2. Responsibilities
- 3. UXO
- 4. Real Property Known or Suspected to Contain MEC and CAs
- 5. Special Storage Procedures for Waste Military Munitions
- 6. MPPEH

Glossary

TABLE OF CONTENTS

ENGLOGUE A. DEGDONGIDU ITIEG	7
ENCLOSURE 2: RESPONSIBILITIES	• /
UNDER SECRETARY OF DEFENSE FOR ACQUISITION, TECHNOLOGY, AND	
LOGISTICS (USD(AT&L))	.7
CHAIRMAN, DDESB	.7
HEADS OF THE DoD COMPONENTS	.7
ENCLOSURE 3: UXO	.8
SCOPE	8
GENERAL	
DISPOSITION OF UXO AND OF OTHER MILITARY MUNITIONS BEING	
MANAGED AS UXO	10
SPECIAL CONSIDERATIONS	12
ACCESS TO AREAS KNOWN OR SUSPECTED TO CONTAIN UXO	
IDENTIFICATION AND CONTROL	
MSD FOR UXO	
OTHER CONSIDERATIONS	
ENCLOSURE 4: REAL PROPERTY KNOWN OR SUSPECTED TO CONTAIN MEC AND CAs	
SCOPE2	20
EXPLOSIVES SAFETY STANDARDS FOR THE IDENTIFICATION AND CONTROL	
OF AREAS KNOWN OR SUSPECTED TO CONTAIN MEC OR CAs	21
EXPLOSIVES AND CA SAFETY ASPECTS OF RESPONSE ACTIONS2	
SPECIAL CONSIDERATIONS	26
REQUIRED SAFETY SUBMISSIONS (ESS, CSS, AND EXPLOSIVES OR CWM SITE PLANS	22
AMENDMENTS AND CORRECTIONS	
AAR TRANSFER OF REAL PROPERTY OUTSIDE OF DoD CONTROL	
TRANSFER OF REAL PROPERTY OUTSIDE OF DOD CONTROL	+0
ENCLOSURE 5: SPECIAL STORAGE PROCEDURES FOR WASTE MILITARY	40
MUNITIONS	1 8
SCOPE AND APPLICATION	48
WAIVERS AND EXEMPTIONS	48
REQUIREMENTS FOR STORAGE OF WASTE MILITARY MUNITIONS UNDER CE	10
OTHER STORAGE STANDARDS	

4

UNPERMITTED AND UNCONTROLLED LOSS REPORTING	50
CLOSURE OF FACILITIES STORING WASTE MILITARY MUNITIONS UNDER	
CE	51
CLOSURE OF FACILITIES STORING WASTE MILITARY MUNITIONS UNDER	
RCRA	52
ENCLOSURE 6: MPPEH	53
SCOPE	53
FUNCTIONS	53
COLLECTED MPPEH	53
GLOSSARY	56
ABBREVIATIONS AND ACRONYMS	56
TABLES	
V7.E4.T1. HWCLs	
V7.E4.T2. HBESLs	31

REFERENCES

- (a) DoD 6055.09-STD, "DoD Ammunition and Explosives Safety Standards," February 29, 2008 (cancelled by Volume 1 of this Manual)
- (b) DoD Directive 5134.01, Under Secretary of Defense for Acquisition, Technology, and Logistics (USD(AT&L))," December 9, 2005
- (c) DoD Directive 6055.9E, "Explosives Safety Management and the DoD Explosives Safety Board," August 19, 2005
- (d) Department of Defense Explosives Safety Board, Technical Paper 15, "Approved Protective Construction," May 2010¹
- (e) Department of Defense Explosives Safety Board, Technical Paper 16, "Methodologies for Calculating Primary Fragment Characteristics," April 1, 2009¹
- (f) Section 1512 of title 50, United States Code
- (g) Management Guidance for the Defense Environmental Restoration Program (DERP) Guidance, Deputy Under Secretary of Defense for Installations & Environment (DUSD(I&E)), September 2001²
- (h) Section 2710 of title 10, United States Code
- (i) Department of Defense Explosives Safety Board, Technical Paper 18, "Minimum Qualifications for Unexploded Ordnance (UXO) Technicians and Personnel," December 20, 2004¹
- (j) DoD Instruction 4165.72, "Real Property Disposal," December 21, 2007
- (k) Subpart EE, parts 264 and 265; subpart M, part 266; and subpart 266.205 of title 40, Code of Federal Regulations
- (l) Section 6901 of title 42, United States Code
- (m) DoD Instruction 4140.62, "Material Potentially Presenting an Explosive Hazard," November 25, 2008

-

Available at http://www.ddesb.pentagon.mil/techpapers.html.

² Available at https://www.denix.osd.mil/portal/page/portal/content/environment/cleanup/LA/Cleanup/guida.html.

RESPONSIBILITIES

- V7.E2.1. <u>UNDER SECRETARY OF DEFENSE FOR ACQUISITION, TECHNOLOGY, AND LOGISTICS (USD(AT&L))</u>. The USD(AT&L) shall provide overall policy guidance for the DoD Explosives Safety Management Program.
- V7.E2.2. <u>CHAIRMAN, DDESB</u>. The Chairman, DDESB, shall report to the Deputy Under Secretary of Defense for Installations and Environment (DUSD(I&E)) and, on behalf of the USD(AT&L) and the DUSD(I&E), shall collaborate with the Military Service-appointed voting DDESB members to maintain explosives safety standards.
- V7.E2.3. HEADS OF THE DoD COMPONENTS. The Heads of the DoD Components shall:
 - V7.E2.3.1. Implement these DoD explosives safety standards.
- V7.E2.3.2. Comply with applicable Federal and State laws and regulations. Where this Manual conflicts with such laws and regulations, ensure the safety of DoD personnel and the public while complying and notify the Chairman, DDESB, through the Component's board member, of the conflict. These standards are not intended to be so rigid as to prevent the DoD Components from accomplishing their assigned missions.
- V7.E2.3.3. Issue DoD Component guidance that implements these standards and provides DoD Component unique requirements.
- V7.E2.3.4. Send a copy of any implementing and supplementary guidance to these standards to the Chairman, DDESB.
- V7.E2.3.5. Document the exceptions described in paragraph V7.2.2. in permanent records. These records must include:
- V7.E2.3.5.1. The effective date the applicable DoD explosives safety standards were first published.
- V7.E2.3.5.2. The date the deviant facility was either approved, from an explosives safety viewpoint, for use or was first used in the deviating manner.

UXO

V7.E3.1. <u>SCOPE</u>. This enclosure establishes standards to protect personnel and property from explosive and CA hazards (see Volume 6, Enclosure 4) associated with UXO or other military munitions, to include discarded military munitions (DMM), that have experienced abnormal environments. This enclosure's standards do not apply during contingencies, combat operations, and military operations other than war; however, these explosives safety principles should always be considered in such circumstances and applied as the situation allows.

V7.E3.2. GENERAL

- V7.E3.2.1. UXO are considered the most dangerous category of military munitions. However, other military munitions, to include DMM, that are encountered outside the DoD munitions logistics management system, particularly those that have experienced an abnormal environment, should be considered equally dangerous and managed as UXO until assessed and determined otherwise by technically qualified personnel (i.e., explosive ordnance disposal (EOD) personnel, EOD-qualified U.S. Army Forces Command/20th Support Command/22nd Chemical Battalion personnel and, when specifically authorized by a DoD Component, UXO-qualified personnel). Military munitions that have experienced abnormal environments include, but are not limited to, munitions remaining after attempted demilitarization by open burning (OB) or open detonation (OD); munitions involved in accidents or fires; and munitions or components subjected to certain tests (e.g., fuze arming tests, jolt, and jumble tests) that might cause arming. U.S. Army Forces Command/20th Support Command/22nd Chemical Battalion is manned with specially trained personnel that provide verification, sampling, detection, mitigation, render safe, decontamination, packaging, escort, and remediation of chemical, biological, and industrial devices or hazardous materials.
- V7.E3.2.1.1. UXO will most likely be found in areas that the Department of Department currently uses (e.g., operational ranges) or once used (e.g., former ranges) for military munitions training or testing. For a variety of reasons, UXO can also be encountered in other areas, to include where contingency, combat, or military operations other than war have occurred.
- V7.E3.2.1.2. Munitions that may have experienced an abnormal environment might be encountered in areas where an accident or incident involving military munitions occurred; in areas that the Department of Defense uses or once used for OD of excess, obsolete, or unserviceable military munitions; or in other areas.
- V7.E3.2.2. Positive identification of any potential explosive or CA hazards and consideration of the potential consequences of an intentional or accidental detonation is required before disposition of any recovered munitions. This is essential for munitions that might contain CAs that would pose a potential downwind CA hazard. Therefore, for both explosives and CA safety reasons, munitions found outside the Department of Defense's established logistical

- munitions management systems (e.g., UXO, DMM) shall be managed as UXO until assessed, identified, and evaluated as to their explosive or CA hazards and determined otherwise by technically qualified personnel. Munitions that contain an unknown liquid fill shall also be managed as chemical warfare material (CWM) until assessed and the fill determined.
- V7.E3.2.2.1. Only EOD personnel and, in some cases, U.S. Army Forces Command/20th Support Command/22nd Chemical Battalion personnel will respond to military or civilian authority requests for support to an explosives or munitions emergency.
- V7.E3.2.2.2. For responses that either involve recovered chemical warfare material (RCWM) or munitions that contain an unknown liquid fill, U.S. Army Forces Command/20th Support Command/22nd Chemical Battalion personnel and, in cases where the munitions' physical characteristics allow positive identification, EOD personnel, are the only DoD personnel authorized to determine the most probable fill of such munitions. The determination as to whether certain munitions contain a CA fill is difficult, if not impossible, solely by visual inspection.
- V7.E3.2.2.2.1. Many munitions have physical characteristics (e.g., shape, markings) that permit technically qualified personnel to rule out the potential for a CA fill. For example, a U.S.-manufactured 4-inch Stokes mortar's physical dimensions clearly indicate whether it contains a CA or explosive fill. However, the design or physical condition of some munitions may not allow their complete identification by visual inspection. This is especially true for used munitions and for munitions that have either experienced abnormal environments or been exposed to the elements (e.g., buried or submerged) for an extended period.
- V7.E3.2.2.2.2. Munitions with an external design that does not always allow positive visual identification of their filler include, but may not be limited to: 4.2-inch mortars (M1, M2, and the M2A1 models) and Livens projectiles (MKII (M1) and MKIIAI) models. U.S. Army Forces Command/20th Support Command/22nd Chemical Battalion personnel and, in some cases, EOD personnel, are the only DoD personnel authorized to determine the most probable fill of these munitions.
- V7.E3.2.3. Discovery of military munitions (e.g., UXO) outside the DoD munitions logistics management system might indicate, in some circumstances that a munitions response (see Enclosure 4 of this volume) or other protective measures are warranted. The DoD Components shall notify the Chairman, DDESB, and their respective Service-level explosives safety office of:
- V7.E3.2.3.1. Repetitive explosives or munitions emergency responses to a discrete geographic area, where the circumstances surrounding the explosives or munitions emergency response are similar.
- V7.E3.2.3.2. A single explosives or munitions emergency response that involves multiple military munitions (e.g., UXO, DMM, or RCWM) discovered at a discrete geographic area. Such discoveries might indicate that the area is a formerly used defense site (FUDS).

V7.E3.2.4. To meet the notification requirements of paragraph V7.E3.2.3., the DoD Components and the executive manager for EOD Technology and Training are encouraged to jointly work toward development of an explosives or munitions emergency response incident reporting system that will ensure all incidents are similarly reported and retained in a single DoD database, which can be queried, and will automatically identify the conditions of paragraph V7.E3.2.3.

V7.E3.3. <u>DISPOSITION OF UXO AND OF OTHER MILITARY MUNITIONS BEING</u> MANAGED AS UXO

- V7.E3.3.1. The Department of Defense is responsible for protecting people, property, and the environment from potential explosive hazards (e.g., blast and fragmentation) or CA hazards (e.g., downwind hazards) associated with DoD-owned UXO. The Department of Defense is equally responsible for protecting personnel who respond to address such hazards.
- V7.E3.3.2. The DoD Components shall work collaboratively with environmental regulators and safety officials toward resolving, in a mutually agreeable manner, any concerns with the planned disposition of UXO during a response action; however, the protection of people, to include DoD response personnel, from the hazards associated with the discovered munitions and their disposition is paramount.
- V7.E3.3.3. There are no safe procedures for moving, rendering safe, or destroying UXO, but merely procedures considered less dangerous. Destruction-in-place (also referred to as blow-in-place (BIP)) is the least dangerous; therefore, it is the preferred method of UXO destruction.
- V7.E3.3.4. DoD response actions to address UXO must comply with these standards and other applicable DoD policies and with applicable Federal, State, interstate, and local laws and regulations, and any enforceable agreements. The DoD Components must ensure that, if not already in place, protective measures (e.g., site security) are implemented as quickly as practicable following discovery of UXO or other munitions outside the DoD munitions logistics management system. Should environmental regulators and safety officials have concerns regarding the sufficiency of the protective measures to be taken, these concerns should be raised to the appropriate-level DoD authority for resolution. Protective measures must be maintained throughout any delay caused by:
 - V7.E3.3.4.1. Compliance with laws, regulations, and agreements.
- V7.E3.3.4.2. The need to address concerns raised by environmental regulators and safety officials about:
- V7.E3.3.4.2.1. Methods for managing any potential adverse impacts (e.g., harming endangered species, damaging cultural resources) of implementing a pending BIP operation.
 - V7.E3.3.4.2.2. The use of alternative (to BIP) disposition methods.

- V7.E3.3.4.3. Other factors (e.g., weather).
- V7.E3.3.5. Military munitions known to contain CAs or that contain or are suspected to contain an unknown liquid fill will not normally be destroyed by OD because they pose potential downwind CA hazards. The responsible DoD Component (normally the Department of the Army), no lower than the Deputy Assistant Secretary level, may approve individual exceptions. Such exceptions should only be approved after discussions (see paragraph V7.E3.3.2.) with appropriate elected representatives, environmental regulators, and safety officials from those communities that could potentially be impacted by the munitions' disposition. The DoD Components must make sure that protective measures to ensure explosives safety are maintained during any delay in disposition.
- V7.E3.3.6. UXO shall not be moved unless technically qualified personnel determine that the risks associated with movement are acceptable. During munitions responses, specifically authorized UXO-qualified personnel may make this determination. Although environmental regulators and safety officials recognize the expertise of DoD personnel involved in UXO disposition decisions, they may challenge a DoD field expert's decision and seek to elevate their concerns to higher levels of authority for resolution. (See paragraphs V7.E3.3.2. and V7.E3.3.4.)
- V7.E3.3.6.1. If technically qualified personnel determine that the risk associated with movement is unacceptable, or if the munitions' condition precludes a complete assessment beyond positive identification of any potential explosive hazard or determination that it does not present a CA hazard, then it should be BIP.
- V7.E3.3.6.2. In some circumstances, EOD personnel may determine that careful movement of a UXO, for a limited distance and using prescribed EOD procedures, is both necessary and allowed by EOD procedures. In such circumstances, destruction by detonation will occur in the general vicinity of discovery.
- V7.E3.3.7. Under some circumstances, when BIP does not pose an immediate, certain, and unacceptable risk to people, critical operations, facilities, or equipment, environmental regulators and safety officials may seek collaboration (see paragraph V7.E3.3.2.) with the DoD Components to mutually agree to mitigation measures to reduce potential impacts of the pending BIP to public safety, the environment, and cultural resources. (See paragraph V7.E3.3.4.)
- V7.E3.3.8. When BIP poses an immediate, certain, and unacceptable risk to people, critical operations, facilities, or equipment, EOD personnel may determine that render safe procedures (RSPs) should be attempted.
- V7.E3.3.8.1. Because the application of RSPs exposes EOD personnel to added risks (greater than BIP), the application of RSPs shall only be attempted in limited circumstances.
- V7.E3.3.8.2. Should EOD personnel employ RSPs, protective measures shall be applied to mitigate potential explosive effects and, when necessary, a possible CA release.
 - V7.E3.3.8.3. Only EOD personnel are authorized to conduct RSPs.

- V7.E3.3.8.4. EOD personnel shall perform RSPs per Joint Service EOD Technical Data.
- V7.E3.3.8.4.1. Conflicts between this Manual and the Joint Service EOD Technical Data should be raised to the Chairman, DDESB, and to the Joint EOD Program Board for resolution.
- V7.E3.3.8.4.2. When the condition of UXO (e.g., crushed, bent, broken, mangled) precludes strict adherence to published procedures, onsite EOD personnel will determine and perform the procedure—established or innovative—that will have the most probable degree of success to render the munitions safe while mitigating potential explosive or, when necessary, CA effects.
- V7.E3.3.9. The onsite EOD supervisor or, in the case of munitions responses, the UXO safety officer, shall ensure that the detonation site is inspected after each detonation or any misfire. No one shall be allowed within minimum separation distance (MSD) from the detonation site until the onsite EOD supervisor or UXO safety officer declares the area is safe.
- V7.E3.3.10. When EOD personnel or, in the case of munitions responses, authorized UXO-personnel, positively identify UXO as to its explosive hazard and determine it safe to dispose of by other than BIP or immediate destruction by detonation, either in the general vicinity of discovery or at a designated location, then technically qualified personnel or an appropriate-level DoD authority with the advice of technically qualified personnel may evaluate a variety of safe disposition alternatives and options for managing any potentially adverse impact of the selected disposition alternative. (See paragraph V7.E3.3.2.)

V7.E3.4. SPECIAL CONSIDERATIONS

V7.E3.4.1. Disassembly and Inerting Operations

- V7.E3.4.1.1. Disassembly and inerting operations shall not be conducted without proper authorization.
- V7.E3.4.1.2. The DoD Components must establish procedures for authorizing such operations.

V7.E3.4.2. Construction Support

- V7.E3.4.2.1. Construction support may be required during intrusive activities (e.g., laying or repairing utilities, improving roads) on property known or suspected to contain UXO or DMM.
- V7.E3.4.2.2. The responsible authority (e.g., installation commander or designated representative) shall determine the level of construction support required on a case-by-case basis. Construction support is determined by the probability of encountering UXO or DMM.

- V7.E3.4.2.2.1. <u>Low Probability</u>. EOD personnel or UXO-qualified personnel must be contacted to ensure their availability, advised about the project, and placed "on call" to assist if suspected UXO are encountered during construction. Discoveries of UXO or DMM on such sites require reassessment of the level of support required.
- V7.E3.4.2.2.1.1. A "low" determination may only be assigned to those areas for which a search of available historical records and onsite investigation data indicates that, given the military or munitions-related activities that occurred at the site, the likelihood that UXO or other munitions and explosives of concern (MEC) are present is low.
- V7.E3.4.2.2.1.2. Munitions-related activities that may merit a "low" determination include, but are not limited to, the use of the area for live-fire training exclusively with small arms ammunition; for maneuver training, to include maneuver training involving the use of smokes, pyrotechnics, and simulators; as firing points; for munitions inspection, handling, storage, or transfers, to include residue points and inert storage yards; for air defense; or as munitions operating facilities, the exceptions being facilities in which the processes used might have resulted in the generation of concentrations of munitions constituents high enough to present an explosive hazard. Areas on which a previous response has been completed, pursuant to a DDESB-approved explosives safety submission (ESS), for the stipulated reuse also qualify for "low" determinations.
- V7.E3.4.2.2.2. <u>Moderate to High Probability</u>. EOD personnel or UXO-qualified personnel must attempt to identify and remove any explosive or CA hazards in the construction footprint prior to any intrusive construction activities.
- V7.E3.4.2.2.2.1. A "moderate to high" determination may be assigned to those areas for which a search of available historical records or onsite investigation data indicates that, given the military or munitions-related activities that occurred at the site, there is more than a low probability that UXO or other MEC are present.
- V7.E3.4.2.2.2. Munitions-related activities that may merit a "moderate to high" determination include, but are not limited to, the use of the area for live-fire training other than exclusively with small arms ammunition (e.g., munitions containing high-explosive projectiles); as operational range impact areas; for OB or OD of excess, obsolete, or unserviceable munitions; as munitions operating facilities where processes used might have resulted in the generation of concentrations of munitions constituents high enough to present an explosive hazard; for munitions burial; or for any activities involving possible disposition of CWM.
- V7.E3.4.3. <u>Anomaly Avoidance</u>. Anomaly avoidance techniques must be employed on properties known or suspected to contain UXO or DMM to avoid surface UXO and, when necessary, subsurface anomalies.
- V7.E3.4.3.1. When anomaly avoidance is used during training (e.g., maneuver training, live-fire training), testing, or operational range management activities conducted on such properties, the commander responsible for such activities will ensure:

- V7.E3.4.3.1.1. A risk assessment to evaluate the potential hazards associated with the proposed activities is completed and methods to mitigate any potential exposures are implemented.
- V7.E3.4.3.1.2. Training in anomaly avoidance, explosives safety and, when appropriate, CA safety training is provided to all personnel involved in the training, testing, or operational range management activities that access property known or suspected to contain UXO or DMM.
- V7.E3.4.3.2. When anomaly avoidance is used during other than training or testing activities, or during activities involving other than operational range management activities:
- V7.E3.4.3.2.1. Surface UXO must be avoided during any activities that require entry to the area (e.g., conducting cultural resource studies).
- V7.E3.4.3.2.2. Surface UXO and subsurface anomalies must be avoided during any intrusive work (e.g., drilling environmental monitoring wells).
 - V7.E3.4.3.2.3. Escort support must be provided by EOD personnel or:
- V7.E3.4.3.2.3.1. Within areas known or suspected to contain UXO, excluding CAs, regardless of configuration, by:
 - V7.E3.4.3.2.3.1.1. UXO-qualified personnel.
- V7.E3.4.3.2.3.1.2. UXO Technician I personnel under the supervision of UXO-qualified personnel. The responsible commander or authority may, based on a risk assessment and implementation of methods to mitigate any potential exposures, approve UXO Technician I personnel to perform escort duties without supervision.
- V7.E3.4.3.2.3.2. Within areas known or suspected to contain CAs, regardless of configuration, to include areas where such CA is commingled with other UXO, by UXO-qualified personnel trained in CWM responses.
 - V7.E3.4.3.2.4.. During anomaly avoidance:
- V7.E3.4.3.2.4.1. Discovered surface UXO must be avoided and their locations noted and reported to appropriate authorities.
- V7.E3.4.3.2.4.2. Detected subsurface anomalies that must not be investigated shall be marked, when appropriate, and avoided.

- V7.E3.5. <u>ACCESS TO AREAS KNOWN OR SUSPECTED TO CONTAIN UXO</u>. To ensure explosives and CA safety risk is identified and controlled on real property currently or formerly under the jurisdiction, custody, or control of a DoD Component, the DoD Components must:
- V7.E3.5.1. Prohibit unnecessary access (e.g., livestock grazing, recreational uses such as hunting and hiking) and take appropriate action to deter unauthorized access to areas under DoD control that are known or suspected to contain UXO or other munitions that have experienced abnormal environments.
- V7.E3.5.1.1. Access to such areas, particularly operational range impact areas, shall be limited to personnel who have an operational requirement to enter such areas (e.g., range maintenance, environmental monitoring, and security). A risk assessment to evaluate the potential hazards associated with the proposed activity shall be completed and methods to mitigate any potential exposures shall be implemented before allowing access.
- V7.E3.5.1.2. Actions to prohibit or deter access may include establishing access controls (e.g., fencing the area, establishing roving security patrols) and providing public notifications (e.g., posting UXO hazard warning signs, conducting UXO safety education programs) of any potential hazards. When used, signs must be legible and, when appropriate, multilingual or pictograms.
- V7.E3.5.2. When the Department of Defense does not control the area (e.g., FUDS), at a minimum, provide written notification to the property owner and, if known, any tenants of the potential explosive and CA hazards present. A record of this notification must be maintained in permanent records.
- V7.E3.5.3. Assume the following areas contain UXO or other munitions that have experienced abnormal environments:
- V7.E3.5.3.1. Operational range impact areas, to include their associated safety zones (e.g., caution area, safety buffer zone). Exceptions include, but are not limited to, ranges used exclusively for training with small arms ammunition.
- V7.E3.5.3.2. Ranges (sites) used for OB or OD of excess, obsolete, or unserviceable munitions.
- V7.E3.5.3.3. Former impact areas and former OB or OD sites, unless documentation exists to show that they were adequately cleared during range closure or that an appropriate munitions response has been completed. In some cases, because these former impact areas or former OB or OD sites may have transferred from DoD control, the Department of Defense's ability to restrict access may be limited or nonexistent. In such cases, the responsible DoD Component shall, at a minimum, ensure that:
- V7.E3.5.3.3.1. The property owner is provided written notification of the potential explosives and CA hazards and the risks inherent in any use of property that is inconsistent with those hazards.

- V7.E3.5.3.3.2. A public UXO safety education program is implemented, when appropriate.
- V7.E3.5.4. On DoD property, prohibit construction in areas known or suspected to contain UXO or DMM without required:
- V7.E3.5.4.1. Construction or UXO avoidance support. (See paragraphs V7.E3.4.2. or V7.E3.4.3.)
- V7.E3.5.4.2. Approved ESS, chemical safety submission (CSS), or site plan for munitions responses. (See Enclosure 4 of this Volume.)
- V7.E3.5.5. Provide, or in the case of owners or tenants of non-DoD controlled property, offer explosives safety and, when appropriate, CA safety training to all individuals authorized access to DoD property known or suspected to contain UXO.
- V7.E3.5.6. Develop guidelines to determine when individuals, who for operational reasons (e.g., environmental monitoring), are authorized access to areas under DoD control that are known or suspected to contain UXO, must be escorted into the area in accordance with (IAW) subparagraph V7.E3.4.3.2.3.
- V7.E3.5.7. Establish UXO safety education programs to educate DoD personnel, their dependents, and private citizens that live near areas known or suspected to contain UXO about explosive hazards and, when appropriate, CA hazards associated with UXO, and with the risks associated with trespassing on operational ranges or with entering areas known or suspected to contain UXO.
- V7.E3.5.8. Prior to changing the use of a property known or suspected to contain UXO or munitions that have experienced abnormal environments to a use that is incompatible with their presence:
- V7.E3.5.8.1. For operational ranges, perform an appropriate range clearance, whether changing to a similar (e.g., converting an impact area to a hand grenade range) or dissimilar use (e.g., changing a range to a maneuver area).
- V7.E3.5.8.2. For areas on DoD property, other than operational ranges, perform an appropriate munitions response.
- V7.E3.5.8.3. For property not under DoD control, upon learning of a proposed change in use or pertinent munitions response action, offer to engage in munitions response activities only to the extent necessary to ensure planned response actions afford protectiveness from an explosives and CA safety perspective. The DoD engagement in such munitions response activities may be limited to explosives safety experts providing basic guidance and advice during applicable deliberations, decision making, and approval activities unless additional DoD services

are arranged through contractual or reimbursement mechanisms between the DoD Components and other responsible parties.

V7.E3.6. <u>IDENTIFICATION AND CONTROL</u>. To ensure explosives and CA safety risk is identified and controlled on real property currently or formerly under the jurisdiction, custody, or control of a DoD Component, the DoD Components must create and maintain permanent records required by paragraph V7.E4.2.2. When an operational range is closed or an installation is deactivated, the DoD Component concerned must designate the office to transfer these records to ensure their permanent retention.

V7.E3.7. MSD FOR UXO

- V7.E3.7.1. The MSD for intentional detonations (see Volume 5, Enclosure 3, which may be reduced if supported by a hazard assessment or when using approved engineering controls (ECs) listed in EOD publications (for explosives or munitions emergency responses), DDESB Technical Paper 15 (Reference (d)), or other DDESB-approved ECs (for munitions responses), is the greatest distance of:
- V7.E3.7.1.1. Blast overpressure, as computed by using the formula: $D = 328W^{1/3}$ [D=130.16Q^{1/3}].
- V7.E3.7.1.2. The calculated maximum fragment distance (MFD), as provided in DDESB Technical Paper 16 (Reference (e)).
 - V7.E3.7.1.3. The appropriate downwind hazard distance for CAs.
- V7.E3.7.2. The MSD for unintentional detonations (see Volumes 3, 4, and 5), which may be reduced if supported by a hazard assessment or when approved ECs are employed, for:
 - V7.E3.7.2.1. Nonessential Personnel. The greatest distance of:
- V7.E3.7.2.1.1. Blast overpressure, as computed by using the formula: $D = 40W^{1/3}$ [D=15.87Q^{1/3}].
- V7.E3.7.2.1.2. The calculated MFD, as provided in Reference (e). Lesser distances may be used if supported by a hazard assessment; however, in no case will the distance be less than the hazardous fragment distance (HFD) as provided in Reference (e); the exception is when approved ECs are used.
 - V7.E3.7.2.1.3. The appropriate downwind hazard distance for CAs.
 - V7.E3.7.2.2. <u>Team Separation Distance (TSD)</u>. The greatest distance of:

- V7.E3.7.2.2.1. Blast overpressure, as computed by the formula: $D = 40W^{1/3}$ [D=15.87O^{1/3}].
 - V7.E3.7.2.2.2. The appropriate downwind hazard distance for CAs.

V7.E3.8. OTHER CONSIDERATIONS

- V7.E3.8.1. <u>Transportation</u>. All transportation must comply with the requirements of applicable Federal, State, interstate, and local laws, and all implementing regulations relating to transportation of solid waste, hazardous substances, hazardous materials, and toxic substances.
- V7.E3.8.1.1. <u>UXO</u>. Before UXO that may pose an explosive or CA hazard may be transported or shipped over public transportation routes, EOD personnel must determine whether the UXO is safe for transport. (For MPPEH, see subparagraph V7.E6.3.3.2.) A determination that the UXO is safe for transport must be documented in the EOD incident report. A copy of the incident report must accompany the shipment.
- V7.E3.8.1.2. <u>RCWM</u>. Before RCWM may be transported or shipped, it must be assessed by the Army Material Assessment Review Board as safe for transport and packaged in an overpack container specifically designed and approved by the Army and by the Department of Transportation (DoT) for the transport of RCWM. (See subparagraph V7.E4.5.9.6.) In addition, the specific notifications and concurrences required in section 1512 of title 50 United States Code (U.S.C) (Reference (f)) must be met.
- V7.E3.8.2. <u>Firefighting Involving Areas Known or Suspected to Contain UXO or DMM</u>. (See Volume 1, Enclosure 10.)
- V7.E3.8.2.1. Advanced planning is essential for firefighting operations involving areas that are known or suspected to contain UXO or DMM or CA hazards. Coordination of such plans between firefighters and explosives safety personnel or EOD personnel and, when appropriate, CA safety professionals, is essential.
- V7.E3.8.2.2. Senior firefighting personnel should carefully assess whether to fight a fire involving areas that are known or suspected to contain explosive or CA hazards. Factors to consider include, but are not limited, to: the types of munitions that might be present; the safety of firefighting personnel and of the public; the potential loss of critical assets; and the duration and intensity of the fire.
- V7.E3.8.2.2.1. When the decision is made not to fight such fires, the area should be evacuated and remain so until it has cooled for at least 24 hours. (See paragraph V1.E10.5.2.)
- V7.E3.8.2.2.2. When the decision is made to fight such fires, all firefighters involved in fighting the fire should be provided basic safety training for fighting fires involving military munitions.

V7.E3.8.3. Controlled Burns

V7.E3.8.3.1. Burning vegetation to facilitate safe UXO clearance or removal operations is permitted, provided proper safeguards are in place to protect all personnel from unintentional detonations. These burns must be carefully planned and executed to manage explosives safety risks and environmental effects. During such burning operations, all personnel shall be at MFD from the burning or burned area, based on the munition with the greatest fragmentation distance (MGFD), and shall remain out of the area until it has cooled for at least 24 hours.

V7.E3.8.3.2. Controlled burns will not be performed on areas known or suspected to contain CWM.

V7.E3.8.4. Technology

V7.E3.8.4.1. Explosives safety is a paramount consideration when determining the most appropriate technologies to be used to detect, excavate, remove, and dispose of UXO and other munitions that present an explosive hazard.

V7.E3.8.4.2. The use of remotely operated equipment (e.g., excavators, sifters, and shredders) or other standoff technologies (e.g., lasers) may offer the safest approach for excavating and destroying UXO and should be considered.

V7.E3.8.4.3. Subparagraph V7.E4.5.8.3.5. addresses mechanized UXO processing operations.

REAL PROPERTY KNOWN OR SUSPECTED TO CONTAIN MEC AND CAS

- V7.E4.1. SCOPE. This enclosure:
- V7.E4.1.1. Establishes explosives safety standards that, when applied, will protect people and real property from explosive and CA hazards associated with:
 - V7.E4.1.1.1. Real property known or suspected to contain:
 - V7.E4.1.1.1.1 MEC.
- V7.E4.1.1.1.2. CAs in other than munitions configurations (e.g., DoD laboratory vials, CA identification sets, one-ton containers, CA-contaminated soil).
- V7.E4.1.1.2. Munitions responses to MEC. (A munitions response to CA-filled munitions will be addressed as a CWM response.)
 - V7.E4.1.1.3. CWM responses.
 - V7.E4.1.2. Establishes a process for determining site-specific actions that, when taken, will:
- V7.E4.1.2.1. Ensure explosives safety is addressed throughout munitions responses to MEC.
- V7.E4.1.2.2. Ensure CA safety and, when applicable, explosives safety is addressed throughout CWM responses.
- V7.E4.1.2.3. Result in DDESB approval of required safety submissions for munitions responses to MEC and for CWM responses. (See section V7.E4.5. for required safety submission and their contents.)
 - V7.E4.1.2.4. Document and report completion of:
 - V7.E4.1.2.4.1. Munitions responses to MEC.
 - V7.E4.1.2.4.2. CWM responses.
 - V7.E4.1.3. Does not apply to:
- V7.E4.1.3.1. Operational ranges, with the exception of military munitions burial sites located on such ranges.
 - V7.E4.1.3.2. Explosives or munitions emergency responses.

- V7.E4.2. <u>EXPLOSIVES SAFETY STANDARDS FOR THE IDENTIFICATION AND CONTROL OF AREAS KNOWN OR SUSPECTED TO CONTAIN MEC OR CAs</u>. To ensure explosives and CA safety risk is identified and controlled on real property currently or formerly under the jurisdiction, custody, or control of a DoD Component, the DoD Components must:
- V7.E4.2.1. Identify all areas known or suspected to present explosive or CA hazards (Geographic Information Systems) should be used:
- V7.E4.2.1.1. In installation master plans for active installations. (In some cases, these areas are also required to be identified in other documents.)
- V7.E4.2.1.2. In the DoD Military Munitions Response Site Inventory for those sites that are included in the Military Munitions Response Program (see Management Guidance for the Defense Environmental Restoration Program (DERP) (Reference (g)) and section 2710(a) of title 10 U.S.C. (Reference (h))).
- V7.E4.2.2. Maintain permanent records of those areas identified pursuant to paragraph V7.E4.2.1. and ensure such records are readily available to current and future users of the property. Records should be retained for areas such as operational ranges, former ranges, current or former munitions manufacturing facilities, current or former sites used for munitions demilitarization activities, and locations previously used for the burial of munitions. Records shall:
- V7.E4.2.2.1. When practicable, include the nomenclature and the known or suspected location.
- V7.E4.2.2. Summarize any clearance or response (removal or remediation) actions, or explosives or munitions emergency responses previously conducted within the area.
- V7.E4.2.3. Prohibit unnecessary access and take appropriate action to deter unauthorized access to areas under DoD control that are known or suspected of containing potential explosive or CA hazards. Such actions may include establishing access controls (e.g., fencing the area, establishing roving security patrols), which may be risk-based, or providing public notifications of any potential hazards (e.g., posting UXO-hazard warning signs, conducting UXO-safety education programs). When used, signs must be kept legible and, when appropriate, in the predominant languages of the region, or as pictograms. When the Department of Defense does not exercise jurisdiction, custody, or control over the area (e.g., FUDS), the responsible DoD Component shall, at a minimum, provide written notification of the potential explosive or CA hazards to the property owner and any known tenants. A record of this notification must be maintained as a permanent record. (See paragraph V7.E4.2.2.)
- V7.E4.2.3.1. The DoD Components should, unless there is evidence to the contrary, assume the following areas present explosive hazards:

- V7.E4.2.3.1.1. Impact areas on operational ranges. Exceptions are ranges known to have been exclusively used for training with only small arms ammunition.
 - V7.E4.2.3.1.2. Former ranges known or suspected to contain MEC.
 - V7.E4.2.3.1.3. Outdoor demolition areas, to include locations used for OB or OD.
- V7.E4.2.3.1.4. Areas that are associated with military munitions production, demilitarization, renovation, or similar processes (e.g., operating buildings and any installed equipment) that generated explosives residues (e.g., dust, vapors, liquids) and that might have become contaminated with such residues in concentrations sufficient to present explosive hazards, to include areas receiving processing wastewater (e.g., settling ponds, drainage swales).
- V7.E4.2.3.2. The DoD Components should, unless there is evidence to the contrary, assume the following areas present CA hazards:
 - V7.E4.2.3.2.1. Former CWM or CA burial sites.
 - V7.E4.2.3.2.2. Former CWM or CA disposal areas.
 - V7.E4.2.3.2.3. Former CWM impact areas.
 - V7.E4.2.3.2.4. Former training areas used for training with CWM or CAs.
 - V7.E4.2.3.2.5. Former CWM or CA production and demilitarization facilities.
- V7.E4.2.3.3. When access to areas known or suspected to present explosive or CA hazards is necessary, a risk assessment to evaluate the potential hazards associated with the proposed activity shall be completed and methods to mitigate any potential exposures shall be implemented before access is allowed. When access is necessary to real property not under DoD ownership, custody, or control, the DoD Component should obtain a right of entry for the property.
- V7.E4.2.4. Prohibit the disposal (e.g., burying, dumping) of military munitions on land or in water except when specifically authorized by the DoD Component. Such disposal actions must comply with applicable regulatory requirements. This prohibition does not preclude:
- V7.E4.2.4.1. The covering of munitions with earth to control fragments and noise during authorized destruction by detonation.
- V7.E4.2.4.2. The use of *in situ* capping when implemented as an engineered remedy under an authorized response action.

V7.E4.3. EXPLOSIVES AND CA SAFETY ASPECTS OF RESPONSE ACTIONS

V7.E4.3.1. General

- V7.E4.3.1.1. Plans for munitions responses to MEC or CWM responses shall:
- V7.E4.3.1.1.1. Ensure close coordination, as applicable, between DoD explosives and CA safety organizations, DoD environmental organizations, and appropriate regulatory agencies and stakeholders.
- V7.E4.3.1.1.2. Specify those actions necessary to protect DoD personnel, installation-related personnel, and the public from exposure to explosive and CA hazards.
 - V7.E4.3.1.1.3. Provide the design for and explain the execution of:
- V7.E4.3.1.1.3.1. Munitions responses, when MEC has been determined to present an unacceptable risk.
- V7.E4.3.1.1.3.2. CWM responses, when a CA, regardless of configuration, has been determined to present an unacceptable risk.
- V7.E4.3.1.1.4. Explain how the selected response actions will achieve a degree of protectiveness necessary for the current, determined, or reasonably anticipated future land use.
- V7.E4.3.1.1.4.1. Provide the rationale for selection of technologies to be used to detect anomalies that can indicate the presence of MEC or CAs, regardless of CA configuration.
- V7.E4.3.1.1.4.2. Address how periodically (e.g., during 5-year reviews or consistent with long-term monitoring agreements) completed response actions will be reviewed to ensure the response remains effective. The need for such reviews is particularly important in areas where natural phenomena (e.g., frost heave, soil erosion, droughts, or tidal action) could expose MEC or CAs, regardless of CA configuration, or where land use controls (LUCs) constitute a major element of the response. These reviews shall consider:
- V7.E4.3.1.1.4.2.1. The explosives safety aspects of munitions responses to MEC.
- V7.E4.3.1.1.4.2.2. The CA safety and, when applicable, the explosives safety aspects of CWM responses.
- V7.E4.3.1.1.5. Address how the personnel qualification provisions of DDESB Technical Paper 18 (Reference (i)) will be met.
 - V7.E4.3.1.1.6. Be approved by the DDESB for compliance with these standards.
- V7.E4.3.1.1.7. Provide for the submission of an after action report (AAR) to the DDESB upon completion of the response. AARs are not provided for DDESB approval, but are used to close out files maintained by the DDESB Staff.

- V7.E4.3.1.2. The following pertain to residual explosive and CA hazards:
- V7.E4.3.1.2.1. Some areas that the military has used for munitions-related activities (e.g., live-fire training or testing, OB or OD) or for CA-related activities may not be appropriate, even after the performance of response activities, for certain uses (e.g., residential development). Such areas include former military range impact areas on which the military has used munitions containing either high explosives or CAs and sites used for either OB or OD. Such areas may, after a response, be better suited for uses that restrict or limit intrusive activities (e.g., wildlife refuges, surface recreational areas).
- V7.E4.3.1.2.2. Some MEC or CAs, regardless of CA configuration, might not be detected or removed during a response. Although residual risks can be managed (e.g., by use of agreed-upon LUC, to include safety education; recurring reviews; and construction support), residual hazards might still exist.
- V7.E4.3.1.2.3. From an explosives and, when applicable, CA safety perspective, the degree to which MEC or CA removal is undertaken depends largely on the current, determined, or reasonably anticipated future land use. When MEC or CAs, regardless of CA configuration, cannot be removed to the degree necessary to safely allow the current, determined, or reasonably anticipated future land use, the use must be changed or appropriately restricted to obtain DDESB approval of the relevant plan.
- V7.E4.3.1.3. When DoD does not control the land and the imposition of LUC is not possible (e.g., on FUDS), the responsible DoD Component should, at a minimum, provide the property owner, and any known tenants, written notification of the potential residual explosive or CA hazards and the risks inherent in any use of property that is inconsistent with those hazards.
- V7.E4.3.2. Explosives Safety and CA Safety Aspects in the Selection and Design of Responses. Explosives safety must be addressed in the selection and design of a munitions response to MEC. CA safety, and when applicable, explosives safety must be addressed in the selection and design of a CWM response. The protection afforded by a response must be consistent with the current, determined, or reasonably anticipated land use. The design of the response that is included in the required submission must consider the following site-specific information:
- V7.E4.3.2.1. <u>Historical Information</u>. Historical information, which is documented in a written report, is gathered through a records search, to include the permanent records outlined in section V7.E4.2., and interviews. The following information is required:
- V7.E4.3.2.1.1. The boundaries of the response area. For munitions responses, the munitions response area (MRA) boundaries and, when appropriate, the boundaries of any munitions response sites (MRSs) (e.g., firing points, impact areas, and burial sites) within the MRA are required.

- V7.E4.3.2.1.2. The type of MEC known or suspected to be present based on the types of munitions-related operations, training, or testing previously performed in the MRA or MRS.
- V7.E4.3.2.1.3. The type and configuration of any CA known or suspected to be present.
- V7.E4.3.2.2. <u>Land Use</u>. Land use is the current, determined, or reasonably anticipated future use of real property. Because portions of the response area (e.g., the MRA or MRS) might be used differently (e.g., public highway, wildlife refuge, sports field, industrial complex), different responses actions (e.g., surface removal, subsurface removal, no removal, remedial response) may be appropriate within any given response area.
- V7.E4.3.2.2.1. Where the land use is, or will be, limited to surface activities, the munitions or CWM response may only involve removing surface MEC or surface CAs (i.e., a surface removal). This removal may be technology aided.
- V7.E4.3.2.2.2. When the land use will involve or allow intrusive activities to occur, the response will normally require a subsurface removal, and may require follow-on construction support.
- V7.E4.3.2.2.3. Where the current, determined, or reasonably anticipated land use is compatible with the explosive or CA hazards present or suspected, a response action to remove any explosive or CA hazard may not be necessary.
- V7.E4.3.2.2.4. Where a response would adversely impact natural or cultural resources, a removal action may not be practical.
- V7.E4.3.2.3. <u>Results of Onsite Investigations</u>. These results should be used to validate and augment information discovered during the historical review and to determine the specific boundaries of the response area (e.g., the boundary of an MRA or of any MRS within an MRA).
- V7.E4.3.2.4. <u>Analysis</u>. A detailed analysis of available records, technical data, and the results of onsite investigations. This analysis should evaluate:
- V7.E4.3.2.4.1. The types of MEC or CAs, regardless of CA configuration, known to be present, to include its technical characteristics (e.g., filler, fuzing) and estimated distribution.
 - V7.E4.3.2.4.2. The potential explosive or CA hazards present.
- V7.E4.3.2.4.3. Physical site characteristics (e.g., flora and fauna (including endangered species), cultural, geological, topographical, hydrological).
 - V7.E4.3.2.4.4. Persons potentially endangered.
 - V7.E4.3.2.4.5. Information from previous or current responses.

- V7.E4.3.2.5. <u>LUCs</u>. The appropriateness and effectiveness of LUCs to manage any residual explosives safety or CA safety risks.
- V7.E4.3.2.6. <u>Technology</u>. The applicability, capabilities, and limitations of available technologies (e.g., detection, discrimination, removal).

V7.E4.3.2.7. Other Relevant Factors.

V7.E4.4. SPECIAL CONSIDERATIONS

V7.E4.4.1. Explosive Soil

- V7.E4.4.1.1. Because of some past munitions-related activities (e.g., settling ponds or explosives sumps at munitions production or demilitarization facilities), concentrations of explosives in soil (e.g., sand, sludge, clay) can exist such that the mixture itself presents an explosive hazard. Such mixtures are referred to as "explosive soil."
- V7.E4.4.1.2. The net explosive weight for quantity-distance (NEWQD) of explosive soil is the weight of the mixture multiplied by the explosives concentration (e.g., 1,000 lbs [454 kg] of explosive soil that is 10 percent trinitrotoluene (TNT) has an NEWQD of 100 lbs [45.4 kg]).
- V7.E4.4.1.3. The concentration necessary to present an explosive hazard depends on the distribution and type of explosives in the soil and the soil's characteristics.

V7.E4.4.1.3.1. Primary (Initiating) Explosives

- V7.E4.4.1.3.1.1. Soil containing 2 percent or more by weight of any primary explosive or mixture of primary explosives presents an explosive hazard and shall be treated as hazard division (HD) 1.1.
- V7.E4.4.1.3.1.2. Soil containing less than 2 percent by weight of any primary explosive does not present an explosive hazard.

V7.E4.4.1.3.2. Secondary Explosives

- V7.E4.4.1.3.2.1. Secondary explosives are much less sensitive than primary explosives.
- V7.E4.4.1.3.2.2. Soil containing 10 percent or more by weight of either any secondary explosives or a mixture of secondary explosives presents an explosive hazard and shall be treated as HD 1.1.
- V7.E4.4.1.3.2.3. Soil containing less than 10 percent by weight of any secondary explosive or a mixture of secondary explosives does not present an explosive hazard.

V7.E4.4.1.3.3. Nitroglycerin, Nitrocellulose, and Nitroguanidine

- V7.E4.4.1.3.3.1. Soil containing 10 percent or more by weight of nitroglycerin, nitrocellulose, or nitroguanidine presents an explosive hazard and shall be treated as HD 1.1.
- V7.E4.4.1.3.3.2. Soil containing less than 10 percent by weight of nitroglycerin, nitrocellulose, or nitroguanidine does not present an explosive hazard. Care must be taken when applying this threshold rule to less-permeable soils, such as clay, that may cause nitroglycerin to pond, rather than be absorbed.
- V7.E4.4.1.3.4. Other Energetic Materials Mixtures. The potential explosive hazard of such mixtures in soil may be unknown and may require testing. If the hazard is unknown, manage soil mixtures containing only propellants as secondary explosives, and all other soil mixtures containing energetics (e.g., liquid propellants) as primary explosives.
- V7.E4.4.2. Real Property (Buildings and Installed Equipment). Military munitions operating buildings (e.g., munitions production or demilitarization facilities) and any installed equipment may contain residual explosives that present an explosive hazard. Of particular concern are building features (e.g., floors, roofs, walls, drains, internal and external piping, ventilation systems) in which explosives residues could present explosive hazards and industrial equipment, particularly equipment with internal cavities from facilities used in munitions production or demilitarization operations (e.g., cast loading or milling, steam-out) that generated explosives residues (e.g., dust, vapors, liquids). To the extent such buildings or installed equipment is believed to present an explosive or CA hazard, the DoD Components must submit to the DDESB for review and approval the explosives or CA safety provisions of any required plans for transfer or use of such buildings and installed equipment before use or transfer for purposes incompatible with the presence of the explosive hazard (see Enclosure 6 of this Volume).

V7.E4.4.3. Construction Support

- V7.E4.4.3.1. The DoD Components should consider the level of construction support required, based on site-specific data, during the following activities:
- V7.E4.4.3.1.1. Intrusive activities (e.g., building construction, laying utilities, or road improvements) on property known or suspected to contain MEC or CAs, regardless of CA configuration, or on property on which residual explosive or CA hazards may exist.
- V7.E4.4.3.1.2. The removal or remediation of debris or media in areas where there is a probability of encountering MEC (e.g., former OB or OD grounds) or CAs.
- V7.E4.4.3.2. The responsible authority (e.g., installation commander or designated representative) will determine whether such support is required and the level of effort of required support on a case-by-case basis (see paragraph V7.E4.5.7.). Construction support is determined by the probability of encountering MEC or CAs, regardless of CA configuration.

- V7.E4.4.3.2.1. <u>Low Probability</u>. "On-call" construction support is appropriate.
- V7.E4.4.3.2.1.1. A "low" determination may only be assigned to those areas for which a search of available historical records and onsite investigation data indicates that, given the military or munitions-related activities that occurred at the site, the likelihood of encountering MEC or CAs, regardless of CA configuration, is low.
- V7.E4.4.3.2.1.2. Munitions-related activities that may merit a "low" determination include, but are not limited to, the former use of the area for live-fire training exclusively with small arms ammunition; for maneuver training, to include maneuver training involving the use of smokes, pyrotechnics, and simulators; as firing points; for munitions inspection, handling, storage, or transfers, to include residue points and inert storage yards; for air defense; or as munitions operating facilities. The exceptions are facilities in which the processes used might have resulted in the generation of concentrations of munitions constituents high enough to present an explosive hazard. Areas on which previous responses have been completed may also qualify for "low" determinations.
- V7.E4.4.3.2.1.3. Immediate reassessment by the responsible authority of the level of construction support required is appropriate upon the discovery of MEC or CAs, regardless of CA configuration.
- V7.E4.4.3.2.2. <u>Moderate to High Probability</u>. "Onsite" construction support should be provided to remove explosive or CA hazards in the construction footprint, per a DDESB-approved ESS or CSS, before intrusive construction or other intrusive activities occur. When the depth of intrusive activities exceeds the detection limits of the detection equipment used, soil should be removed in layers to allow detection and removal of MEC or CAs, regardless of CA configuration, in the construction footprint.
- V7.E4.4.3.2.2.1. A "moderate to high" determination may be assigned to those areas for which a search of available historical records or onsite investigation data indicates that, given the military or munitions-related activities that occurred at the site, there is more than a low probability that MEC or CAs are present.
- V7.E4.4.3.2.2.2. Munitions-related activities that may merit a "moderate to high" determination include, but are not limited to, the former use of the area for live-fire training other than exclusively with small arms ammunition; as operational range impact areas; for OB or OD of munitions; as munitions operating facilities where processes used might have resulted in the generation of concentrations of munitions constituents high enough to present an explosive hazard; for munitions burial; or for any activities involving CAs.

V7.E4.4.4. Anomaly Avoidance

V7.E4.4.4.1. The use of anomaly avoidance techniques is appropriate on properties known or suspected to contain UXO or other munitions (e.g., DMM) that may have experienced abnormal environments to allow the activities in subparagraphs V7.E4.4.4.1.1. and

- V7.E4.4.4.1.2. in such areas while avoiding surface explosive or CA hazards and, when necessary, subsurface anomalies. Anomaly avoidance is used when:
- V7.E4.4.4.1.1. Surface MEC or CAs, regardless of CA configuration, will be avoided during any activities that require entry to the area (e.g., collections of environmental samples, the conduct of cultural resource studies).
- V7.E4.4.4.1.2. Subsurface anomalies will be avoided during any intrusive work (e.g., drilling environmental monitoring wells).
 - V7.E4.4.4.2. During anomaly avoidance:
 - V7.E4.4.4.2.1. Escort support must be provided by EOD personnel, or:
- V7.E4.4.4.2.1.1. Within areas known or suspected to contain MEC, excluding CAs, regardless of configuration, by:
 - V7.E4.4.4.2.1.1.1. UXO-qualified personnel.
- V7.E4.4.4.2.1.1.2. UXO Technician I personnel under the supervision of UXO-qualified personnel. The responsible commander or authority may, based on a risk assessment and implementation of methods to mitigate any potential exposures, approve UXO Technician I personnel to perform escort duties without supervision.
- V7.E4.4.4.2.1.2. Within areas known or suspected to contain CAs, regardless of configuration, to include areas where such CA is commingled with other MEC, by UXO-qualified personnel trained in CWM responses.
- V7.E4.4.4.2.2. Explosives safety requires that discovered surface MEC or CAs, regardless of CA configuration, be avoided and their location noted and reported to appropriate authorities.
- V7.E4.4.4.2.3. Detected subsurface anomalies must not be investigated, but they shall be marked, when appropriate, and avoided.
- V7.E4.4.5. <u>Frost Heave</u>. This phenomenon occurs when three conditions are met: (a) freezing temperatures are present in the soil column; (b) the soil is frost susceptible; and (c) there is sufficient moisture present in the soil to cause soil movement upon ice crystal formation. These three factors will be evaluated to assess the likelihood of frost heave moving residual MEC or CAs, regardless of CA configuration, upward through the soil column. Where frost heave may have such an effect, explosives safety requires procedures be implemented to monitor the effectiveness of response actions for the affected area. Other naturally occurring phenomena (e.g., erosion, tidal changes) could necessitate similar monitoring.

V7.E4.4.6. Soil Containing CAs

V7.E4.4.6.1. The criteria in subparagraphs V7.E4.4.6.3. through V7.E4.4.6.7. apply to soil known to be contaminated with one or more of the following CAs: mustard, dichloro (2-chlorovinyl) arsine (common name is Lewisite) (L), pinacolyl methylphosphonofluoridate (common name is soman) (GD), dimethylaminoethoxy-cyanophosphine oxide (common name is tabun) (GA)/isopropyl methylphosphonofluoridate (common name is sarin) (GB), o-cyclohexyl methylphosphono-fluoridate (GF) (common name is cylcosarin), or 0-ethyl S-[2-(diisopropylamino) ethyl] methylphosphonothioate (VX). These criteria apply only if a headspace measurement is at or above the short-term exposure limits (STELs) (see subparagraph V7.E4.4.6.4.1.) or a laboratory extraction sample is at or above the hazardous waste control limit (HWCL) for solid materials: mustard, L, GD, GA/GB, GF, or VX. Certain CA-related operations, such as taking core samples at a suspect CWM or CA burial site, require laboratory extraction sampling.

V7.E4.4.6.2. Soil for which no evidence exists of CA contamination does not require treatment or remediation.

V7.E4.4.6.3. An appendix to the site's Site Safety and Health Plan that addresses the procedures (e.g., personnel protection, monitoring, sampling, packaging, and disposal) for the handling and disposition of CA-contaminated soil is required for environmental responses to soil known or suspected to be contaminated with CAs.

V7.E4.4.6.4. Air-sampling methods will be used to detect CAs during CWM responses. When soil contaminated with CAs is encountered and an air concentration is at or above the STEL based on off-gas monitoring of the headspace of a container or of air in the immediate area of the operation, appropriate personnel protective measures shall be employed and the CA-contaminated soil shall be decontaminated to below the HWCL levels of subparagraph V7.E4.4.6.4.2. unless the CA-contaminated soil may be shipped per DoT regulations and approvals and a receiving Treatment Storage Disposal Facility is qualified to process the CA-contaminated soil per Federal, State, interstate, and local laws and regulations. If air monitoring is below the STEL, soil samples will be taken to determine if the soil exceeds the HWCL.

V7.E4.4.6.4.1. The STELs for air sampling CA contamination are:

V7.E4.4.6.4.1.1. 0.003 milligrams per cubic meter (mg/m³) for mustard agent (2,2' dich1orodiethyl sulfide (common name is distilled mustard) (H/HD) or 60 percent HD and 40 percent 2,2' dichloroethylthiodiethyl ether (common name is mustard-T mixture) (H/HT)).

V7.E4.4.6.4.1.2. 0.003 mg/m³ for L.

V7.E4.4.6.4.1.3. 0.0002 mg/m³ for GD/GF.

 $V7.E4.4.6.4.1.4.\ 0.0001\ mg/m^3\ for\ GA/GB.$

 $V7.E4.4.6.4.1.5.\ 0.00001\ mg/m^3\ for\ VX.$

V7.E4.4.6.4.2. When soil contaminated with CAs is encountered at or above the HWCL levels listed in Table V7.E4.T1. as determined by laboratory extraction and analysis of soil samples, the CA-contaminated soil shall be decontaminated to below the levels listed for the HWCL, or to a level required by Federal, State, interstate, and local laws and regulations.

Table V7.E4.T1. HWCLs

	Population	Exposure Scenario	CA Per Soil Mass (mg/kg)					
Standard Name			GD/ GF	GA	GB	VX	H/HD & H/HT	L
HWCL	Worker (Civilian/DoD)	Possible occasional exposure at hazardous waste treatment facility	52	680	320	10	6,7	37

V7.E4.4.6.5. Once decontaminated to the appropriate level, the CA-contaminated waste must be packaged in a DoT-approved shipping container and shipped to an approved, licensed treatment or disposal facility per Federal, State, and local laws and regulations. Records of disposition must be maintained by the generator per Federal, State, interstate, and local laws and regulations.

V7.E4.4.6.6. Soil that is found to be below the HWCL, but above the levels of subparagraph V7.E4.4.6.7., shall be disposed of as hazardous waste per Federal, State, interstate, and local laws and regulations or treated by an approved, licensed treatment or disposal facility to the levels of subparagraph V7.E4.4.6.7.

V7.E4.4.6.7. Soil that is at or below the health-based environmental screening levels (HBESLs) for residential or industrial soil listed in Table V7.E4.T2., as appropriate, may be used or disposed of per Federal, State, interstate, and local laws and regulations (e.g., returned to the hole or disposed of as non-contaminated, non-hazardous material).

Table V7.E4.T2. HBESLs

			CA Per Soil Mass (mg/kg)					
Standard Name	Population	Exposure Scenario	GD/ GF	GA	GB	VX	H/HD & H/HT	L
HBESL - Residential	General Population (adults and children)	Daily Exposure (lifetime)	0.22	2.8	1.3	0.042	0.01	0.3
HBESL - Industrial	General Adult Population	Frequent Exposures (250 days per year for 30 years)	5.2	68	32	1.1	0.3	3.7

V7.E4.5. <u>REQUIRED SAFETY SUBMISSIONS (ESS, CSS, AND EXPLOSIVES OR CWM SITE PLANS)</u>

- V7.E4.5.1. <u>Requirements</u>. Explosives and CA safety requires:
- V7.E4.5.1.1. A DDESB-approved site plan, ESS, or CSS before the start of munitions response activities (e.g., field activities) that involve the placement of explosives on a site; the intentional physical contact with MEC or CAs, regardless of CA configuration; or the conduct of ground-disturbing or other intrusive activities in areas known or suspected to contain MEC or CAs, regardless of CA configuration; or
- V7.E4.5.1.2. A Service-level explosives safety office review and approval pending DDESB review and approval of the submission, provided the submission is at the DDESB for review and approval and the Service accepts that the DDESB approval may impose different or additional munitions or CWM response requirements.
- V7.E4.5.2. <u>DDESB Approval Required</u>. A DDESB-approved ESS or CSS, or an explosives or CWM site plan, or a combination thereof, is required for:
- V7.E4.5.2.1. MRS investigation or characterization (e.g., Engineering Evaluation/Cost Analysis or Remedial Investigation/Feasibility Study) that involves the intentional physical contact with MEC or CAs, regardless of CA configuration (see paragraph V7.E4.5.4.).
- V7.E4.5.2.2. A determination of "no DoD action indicated" (NDAI) or "no further action" (NOFA) (see paragraph V7.E4.5.5.).
 - V7.E4.5.2.3. Time critical removal action (TCRA) (see paragraph V7.E4.5.6.).
 - V7.E4.5.2.4. Construction support (see paragraph V7.E4.5.7.).
- V7.E4.5.2.5. Execution of the explosives safety or CA safety aspects of the selected response (see paragraphs V7.E4.5.8. and V7.E4.5.9.).
- V7.E4.5.3. <u>DDESB Approval Not Required</u>. A DDESB-approved ESS or CSS, or an explosives or CWM site plan is not required for:
 - V7.E4.5.3.1. Munitions or explosives emergency responses.
- V7.E4.5.3.2. Preliminary assessments or site inspections (e.g., site visits in conjunction with an archival search) when intentional physical contact with MEC or CAs, regardless of CA configuration, or the conduct of ground-disturbing or other intrusive activities are not intended (see subparagraph V7.E4.5.3.6.).
- V7.E4.5.3.3. Clearance activities on operational ranges. (Addressing military munitions burial sites on operational ranges is not a clearance activity.)

V7.E4.5.3.4. Munitions responses on former ranges used exclusively for training with small arms ammunition.

V7.E4.5.3.5. On-call construction support.

V7.E4.5.3.6. Anomaly avoidance activities.

V7.E4.5.4. MRS Investigation or Characterization. An explosives or, when appropriate, a CWM site plan is required for MRS investigations or characterizations that involve intentional physical contact with MEC or CAs, regardless of CA configuration. Such site plans will address areas (e.g., magazines) used for the storage of commercial or military demolition explosives, MEC or CAs, regardless of CA configuration; planned or established demolition or disposal areas; and the MRA, MRS, or response area boundaries. (See subparagraph V7.E4.5.8.3.7.) MRS investigation and characterization are used to collect the information needed to design the required munitions response and to prepare, as appropriate, an ESS or CSS for the selected response.

V7.E4.5.5. <u>NDAI or NOFA ESS or CSS</u>. When a NDAI or NOFA decision is made for an MRA or MRS or for a response area, an ESS or CSS must, at a minimum, provide:

V7.E4.5.5.1. The site identification (e.g., name, unique identifier).

V7.E4.5.5.2. The site location.

V7.E4.5.5.3. Justification for the decision.

V7.E4.5.6. <u>TCRA ESS or CSS</u>. To expedite the approval process, the DoD Components are encouraged to submit a TCRA ESS or CSS electronically through their chain of command to the DDESB. A TCRA ESS or CSS must, at a minimum, identify or provide:

V7.E4.5.6.1. The site identification (e.g., name, unique identifier).

V7.E4.5.6.2. The TCRA's location.

V7.E4.5.6.3. The TCRA's purpose, in sufficient detail to explain the reason the TCRA was authorized.

V7.E4.5.6.4. The estimated date that the TCRA will be:

V7.E4.5.6.4.1. Initiated.

V7.E4.5.6.4.2. Completed.

V7.E4.5.6.5. The MGFD.

- V7.E4.5.6.6. Explosives safety quantity-distance (ESQD) maps (see subparagraph V7.E4.5.8.3.7.) that show the MSD for:
- V7.E4.5.6.6.1. The removal area within an MRA or MRS or within a response area for:
 - V7.E4.5.6.6.1.1. Unintentional detonations (see subparagraph V7.E4.5.8.3.2.1.).
 - V7.E4.5.6.6.1.2. Intentional detonations (see subparagraph V7.E4.5.8.3.2.2.).
- V7.E4.5.6.6.2. Areas or magazines for the storage of demolition explosives, MEC, or CAs, regardless of CA configuration.
- V7.E4.5.6.7. Actions and controls to be implemented (e.g., surface removal, evacuation, fences) as part of the TCRA.
 - V7.E4.5.6.8. DDESB-approved ECs (see Reference (d)) to be used, if any.
 - V7.E4.5.6.9. A point of contact for additional information.
- V7.E4.5.7. <u>Construction Support ESS or CSS</u>. A safety submission is required for construction support where the probability of encountering MEC or CAs, regardless of CA configuration, is considered moderately or highly probable. This submission must provide the information outlined in paragraphs V7.E4.5.8. and V7.E4.5.9., as appropriate. The information may be tailored based on site-specific conditions.
- V7.E4.5.8. <u>Selected Munitions Response ESS</u>. The information in subparagraphs V7.E4.5.8.1. through V7.E4.5.8.15. is required in an ESS for the execution of the selected munitions response to address MEC. When a CA, regardless of configuration, is known or suspected to be present along with explosive hazards, or when it is explosively configured, a submission that provides both explosives safety (as outlined in subparagraphs V7.E4.5.8.1. through V7.E4.5.8.15.) and CA safety information (see paragraph V7.E4.5.9.) is required.
- V7.E4.5.8.1. <u>Background</u>. The ESS must provide, for informational purposes, a brief description of the reasons for the munitions response. The ESS must identify or provide:
 - V7.E4.5.8.1.1. The scope of munitions response activities.
- V7.E4.5.8.1.2. Any significant differences in munitions response activities that will occur within the MRA or MRS. The ESS must identify significant differences in the current, determined, or reasonably anticipated future land use of different sections of the property, significant differences in the types or conditions of MEC expected to be encountered, and any sections of the MRA that will not require munitions response activities.
 - V7.E4.5.8.2. Maps. The following maps and related information must be furnished:

- V7.E4.5.8.2.1. <u>Regional Map</u>. A map depicting the regional location of the MRA or MRS (e.g., a state or boundary illustration map with the MRA indicated on it).
- V7.E4.5.8.2.2. <u>MRA or MRS Maps</u>. Maps of the area or areas at which the munitions response is planned. These maps and related information shall indicate:

V7.E4.5.8.2.2.1. Areas that:

V7.E4.5.8.2.2.1.1. Contain or are suspected of containing MEC that the ESS addresses.

V7.E4.5.8.2.2.1.2. Were suspected of containing MEC, but that research or site characterizations have subsequently shown do not contain such.

V7.E4.5.8.2.2.1.3. The ESS does not address, but that either a previous safety submission addressed or a future safety submission will address.

V7.E4.5.8.2.2.2. The current, determined, or reasonably anticipated future land use of property within the MRA or MRS that is known or suspected to contain MEC that the ESS addresses.

V7.E4.5.8.2.2.3. The ownership and land use of adjacent properties, as appropriate.

V7.E4.5.8.2.2.4. Any other situation that may influence or require consideration during the response (e.g., flight corridors, traffic routes).

V7.E4.5.8.3. ESOD

V7.E4.5.8.3.1. <u>MEC Response-Related Operations Map</u>. The planned locations for MEC response-related operations must be shown on ESQD maps. Preliminary site work, such as surveying, laying search lanes, and detecting anomalies does not require establishment of an ESQD arc.

V7.E4.5.8.3.2. <u>ESQD Maps</u>. ESQD arcs for both intentional and unintentional detonations must be established and shown on ESQD maps for each MRS.

V7.E4.5.8.3.2.1. The MSD for unintentional detonations, which may be reduced by employing the ECs listed in Reference (d) or other DDESB-approved ECs, for:

V7.E4.5.8.3.2.1.1. Nonessential personnel is the greatest distance of:

V7.E4.5.8.3.2.1.1.1. Blast overpressure, as computed by using the formula: $D = 40W^{1/3}$ [D=15.87Q^{1/3}].

V7.E4.5.8.3.2.1.1.2. The calculated HFD as provided in DDESB TP 16 (Reference (e)).

V7.E4.5.8.3.2.1.2. Essential personnel is the TSD, based on blast overpressure, as computed by the formula: $D = 40W^{1/3} [D=15.87Q^{1/3}]$.

V7.E4.5.8.3.2.2. The MSD for intentional detonations (see Volume 5, Enclosure 3), which may be reduced by employing the ECs listed in Reference (d) or other DDESB-approved ECs, is the greatest distance of:

V7.E4.5.8.3.2.2.1. Blast overpressure, as computed by using the formula: $D = 328W^{1/3}$ [D=130.16Q^{1/3}].

V7.E4.5.8.3.2.2.2. The calculated MFD, as provided in Reference (e).

V7.E4.5.8.3.3. <u>MEC, Excluding CA-filled Munitions, Hazard Classification, and Storage</u>

V7.E4.5.8.3.3.1. Recovered MEC, other than RCWM, shall be managed as HD 1.1, unless assigned differently by an Interim Hazard Classification authority, and assigned an appropriate CG. When storage at the MRA or MRS is necessary, recovered MEC must be stored separately from serviceable munitions and from any RCWM. (For RCWM, see subparagraph V7.E4.5.9.6.)

V7.E4.5.8.3.3.2. Nonessential personnel in structures shall be afforded protection equivalent to inhabited building distance (IBD) from storage locations. Nonessential personnel in the open shall be afforded protection equivalent to public traffic route distance from storage locations. (See Volumes 3 and 4.) There is no required ESQD protection for essential personnel from locations they are using for storage.

V7.E4.5.8.3.3.3. The intermagazine distance (IMD), based on the NEWQD of the munition with the greatest NEWQD that is reasonably expected to be encountered, applies from intrusive operations to storage sites to prevent propagation to a storage location in event of an accidental explosion during intrusive operations. For distances less than IMD, DDESB-approved ECs must be used during intrusive operations.

V7.E4.5.8.3.4. <u>Planned or Established Demolition Areas</u>. A planned or established demolition area is an area used repetitively to destroy munitions during a munitions response. Such areas may be an existing OD area or a new area planned for intentional detonation. An ESQD arc must be provided around demolition areas. The size of the ESQD arc will be based on requirements of this Manual (see Volume 5, Enclosure 3).

V7.E4.5.8.3.5. <u>Mechanized MEC Processing Operations, Excluding CA-filled Munitions.</u>

- V7.E4.5.8.3.5.1. <u>High- and Low-Input Operations</u>. Mechanized MEC processing operations can be classified as either "high-input" or "low-input" based on a risk assessment that considers the degree of energy with which the process would impact any MEC potentially processed.
- V7.E4.5.8.3.5.1.1. High-input processing operations (e.g., shredders, crushers) are intended to physically deform material including any MEC being processed and certain excavations depending upon the risk assessment.
- V7.E4.5.8.3.5.1.2. Low-input processing operations (e.g., on-site transport, dumping, screening, raking, spreading, sifting, and magnetically separating) are not intended to intentionally deform material including MEC being processed and certain excavations depending upon the risk assessment.

V7.E4.5.8.3.5.2. <u>Personnel Separation Distances</u>

V7.E4.5.8.3.5.2.1. Nonessential Personnel

- V7.E4.5.8.3.5.2.1.1. During high-input processing operations, nonessential personnel shall be provided protection for intentional detonations based on the MGFD. (See subparagraph V7.E4.5.8.3.2.2.)
- V7.E4.5.8.3.5.2.1.2. During low-input processing operations, nonessential personnel shall be provided protection for accidental (unintentional) detonations (greater of HFD or K40).
- V7.E4.5.8.3.5.2.2. <u>Essential Personnel</u>. For both high- and low-input processing operations, essential personnel shall:
- V7.E4.5.8.3.5.2.2.1. Be protected by shields or barricades designed to defeat hazardous fragments from the MGFD.
- V7.E4.5.8.3.5.2.2.2. Be separated from the operation by K24 [9.52] based on the munition with the greatest NEWQD that is reasonably expected to be encountered. DDESB-approved overpressure-mitigating ECs may be used to provide an equivalent level of protection (2.3 psi) [15.9 kPa].
- V7.E4.5.8.3.6. <u>Intentional Burning of Buildings Contaminated with Explosives Residues that Present an Explosive Hazard</u>. All personnel shall be separated by K328 [130.1] overpressure distance based on the maximum credible event (MCE) for the building, but not less than 1,250 ft [381 m].
- V7.E4.5.8.3.7. <u>ESQD Maps</u>. The ESQD arcs and the MRA and MRS boundaries may be shown on the same map provided all potential explosion sites (PESs) and exposed sites (ESs) are shown in sufficient detail.

V7.E4.5.8.3.7.1. ESQD maps should be to scale and legible per subparagraph V1.E5.1.3.3.2.

V7.E4.5.8.3.7.2. When a map does not contain a scale, all distances must be labeled.

V7.E4.5.8.3.7.3. The ESQD map shall show the following:

V7.E4.5.8.3.7.3.1. Each MRA or MRS.

V7.E4.5.8.3.7.3.2. The storage locations for demolition explosives and for recovered MEC.

V7.E4.5.8.3.7.3.3. Locations (planned or established) for the intentional detonations or burning of MEC, excluding CA-filled munitions. Such locations include areas where contained detonation technology will be used.

V7.E4.5.8.3.7.3.4. All ESs and PESs and their relationships. Describe any protective measures (e.g., evacuation of inhabited buildings, blocking off public highways) that will be used to eliminate or minimize any exposures within the established exclusion zone.

V7.E4.5.8.3.7.3.5. All controlling ESQD arcs.

V7.E4.5.8.3.7.4. ESQD arcs must be shown for:

V7.E4.5.8.3.7.4.1. <u>Munitions</u>. The MGFD shall be used for ESQD purposes for any particular MRA or MRS. However, if a munition with a greater fragmentation distance is encountered during the conduct of a munitions response, the ESQD arcs must be adjusted and the ESS or explosives safety site plan must be amended.

V7.E4.5.8.3.7.4.2. Explosive Soil. To determine the ESQD arc for explosive soil, calculate the MCE by multiplying the weight of the mix by the concentration of explosives (e.g., 1,000 lbs [453.60 kg] of soil containing 15 percent TNT has an MCE of 150 lbs [68 kg]). When concentrations vary within the site, weighted averages or other valid mathematical technique can be used to determine the exclusion zone; however, the ESS must support their use. The MSD for nonessential personnel shall be the greater of IBD for overpressure or the soil ejecta radius per the Buried Explosion Module contained in Reference (e) or other DDESB-approved procedures (see Reference (d)).

V7.E4.5.8.3.7.4.3. <u>Real Property (Buildings and Installed Equipment)</u>. For real property that is known or suspected to be contaminated with explosives residues that present an explosive hazard, and that is slated for cleanup or dismantlement, the MCE will be estimated on a case-by-case basis. The ESS shall include the rationale used for the estimation.

- V7.E4.5.8.3.8. <u>Soil Sampling Maps</u>. When the property involves concentrations of explosives in the soil that are high enough to present an explosive hazard (see paragraph V7.E4.4.1.):
- V7.E4.5.8.3.8.1. Provide a map that indicates areas that were determined to contain explosive soil.
- V7.E4.5.8.3.8.2. Address methods (e.g., blending, bio-remediation) to be used to reduce explosives concentrations to a non-reactive level.
- V7.E4.5.8.3.8.3. Address methods (e.g., wetting the soil before blending) to be used to reduce any explosive hazards.
- V7.E4.5.8.4. <u>Types of MEC</u>. Based on research or data generated from characterization of the MRA or MRS, provide the types of MEC expected to be encountered during munitions response activities.
- V7.E4.5.8.5. <u>Start Date</u>. Provide the expected date that munitions response activities that involve the placement of explosives on a site, the intentional physical contact with MEC, or the conduct of ground-disturbing or intrusive activities in areas known or suspected to contain MEC are scheduled to start. Indicate the potential consequence, if any, if DDESB approval does not occur by the start date. Site preparation activities (e.g., surveying, gridding, or locating anomalies) may be conducted while awaiting DDESB approval of an ESS.
- V7.E4.5.8.6. <u>MEC Migration</u>. Describe naturally occurring phenomena (e.g., drought, flooding, erosion, frost heave, tidal changes) that could cause the migration or exposure of MEC, and procedures for monitoring and managing such.
- V7.E4.5.8.7. <u>Detection Equipment and Response Techniques</u>. The intent of the following requirements is to describe the capabilities of detection equipment relative to the degree of removal required to support the current, determined, or reasonably anticipated end use.
 - V7.E4.5.8.7.1. Describe the techniques to be used to detect and remove MEC.
- V7.E4.5.8.7.2. Identify the types of detection equipment to be used and the areas in which they will be employed.
- V7.E4.5.8.7.3. Summarize methods used (e.g., test plots) to establish the expected detection capabilities of the equipment used. If anomaly discrimination will be used, explain what methods will be used to establish the expected accuracy of the discrimination.
 - V7.E4.5.8.7.4. When describing the detection methods:
- V7.E4.5.8.7.4.1. Describe the rationale (e.g., best available technology based on geology, topography, munitions characteristics, resource requirements) used to select the detection methods and technologies to be used during the response.

- V7.E4.5.8.7.4.2. Address any limitations (e.g., equipment, terrain, soil type) and mitigating actions, if any.
- V7.E4.5.8.7.4.3. Describe quality assurance and quality control (QA/QC) standards and pass or fail criteria for QA/QC control audits.

V7.E4.5.8.8. Disposition Techniques

V7.E4.5.8.8.1. MEC, Excluding CA-Filled Munitions

- V7.E4.5.8.8.1.1. Briefly, describe the MEC, excluding CA-filled munitions, disposition techniques (e.g., OB, OD, contained detonation, incineration) to be used.
- V7.E4.5.8.8.1.2. When recovered MEC, excluding CA-filled munitions, cannot be destroyed within the MRA or MRS, address how explosives safety requirements will be met during transportation and during offsite storage, treatment, or disposal. Disposition actions should consider requirements applicable to waste military munitions.
- V7.E4.5.8.8.2. MPPEH. Describe the process to be used to manage MPPEH (see Enclosure 6 of this Volume).
- V7.E4.5.8.9. <u>Environmental, Ecological, Cultural and Other Considerations</u>. Address any environmental, ecological (e.g., endangered species), cultural (e.g., tribal spiritual or gathering sites) and other factors that impacted, from an explosives safety perspective, the selection of the munitions response.
- V7.E4.5.8.10. <u>Technical Support</u>. Summarize EOD, U.S. Army Forces Command/20th Support Command/22nd Chemical Battalion, or UXO-technician or UXO-qualified personnel support that may be required. U.S. Army Forces Command/20th Support Command/ 22nd Chemical Battalion is manned with specially trained personnel that provide verification, sampling, detection, mitigation, render safe, decontamination, packaging, escort, and remediation of chemical, biological and industrial devices or hazardous materials.

V7.E4.5.8.11. Residual Risk Management. Address:

- V7.E4.5.8.11.1. <u>LUCs</u>. The ESS must summarize any LUCs to be implemented and maintained on the property.
- V7.E4.5.8.11.2. <u>Long-term Management</u>. The ESS must address how any potential residual risks will be managed.
- V7.E4.5.8.12. <u>Safety Education Program</u>. Address methods to be used to educate the public on the risks associated with MEC and CAs, regardless of CA configuration.

- V7.E4.5.8.13. <u>Stakeholder Involvement</u>. Briefly, summarize how stakeholder concerns affecting the explosives safety aspects of the selected munitions response were addressed.
- V7.E4.5.8.14. <u>Contingencies</u>. To reduce the need to submit amendments (see paragraph V7.E4.6.1.), an ESS may describe alternative actions that could be used to address contingencies. As an example, an ESS may list alternative DDESB-approved ECs (see Reference (d)) that may be used under specified conditions.
- V7.E4.5.8.15. <u>Unexpected CA Discoveries</u>. Should a CA, regardless of its configuration, be discovered during munitions responses to MEC, excluding CA-filled munitions, all onsite activities shall be halted until the need for a CWM response is evaluated and a decision is approved by the Service-level explosives safety office. If it is decided that a CWM response is necessary, response actions that involve the intentional physical contact with a CA, regardless of configuration, or the conduct of ground-disturbing or other intrusive activities in areas known or suspected to contain CAs shall not begin until the required CSS or CWM site plan is approved by the DDESB.

V7.E4.5.9. Selected CWM Response CSS and CWM Site Plans

V7.E4.5.9.1. General

V7.E4.5.9.1.1. A response in an area (e.g., a munitions response in an MRA or MRS) that is known or suspected to contain CAs, regardless of configuration, must include a CWM site plan for an interim holding facility (IHF) and, when the use of onsite destruction technology is planned, for the site at which those destruction activities will occur. Generally, the information required in a CSS parallels that for an ESS (see paragraph V7.E4.5.8.); however, such information will be tailored to address CWM.

V7.E4.5.9.1.2. A CSS is not required for certain activities on a site with a history of CA-related activities when an installation or district commander, or a command-designated representative, has approved a probability assessment finding for such activities stating that the probability of discovering CAs is expected to be "seldom" or "unlikely." However, the site safety and health plan must include contingency plans providing for the safe and expeditious evacuation of the site in the event a CA is discovered. Should CAs, regardless of configuration, be discovered during these activities, all onsite activities shall be halted until the need for a CWM response is evaluated and a decision is approved by the Service-level explosives safety office. If it is decided that a CWM response is necessary, response actions that involve the intentional physical contact with a CA, regardless of configuration, and/or the conduct of ground-disturbing or other intrusive activities in areas known or suspected to contain CAs shall not begin until the required CSS or CWM site plan is approved by the DDESB.

V7.E4.5.9.2. <u>Explosives Hazards</u>. When explosives hazards are known or suspected to exist along with CA hazards within a response area (e.g., the MRA or MRS), a submission that addresses both explosives safety (see paragraph V7.E4.5.8.) and CA safety (as outlined in paragraphs V7.E4.5.9.3. through V7.E4.5.9.15.) is required.

- V7.E4.5.9.3. <u>Background</u>. (See subparagraph V7.E4.5.8.1.)
- V7.E4.5.9.4. <u>Maps</u>. The maps provided with a CSS must meet the requirements of subparagraph V7.E4.5.8.2. In addition, the One Percent Lethality Distance and the IBD shall be shown.
- V7.E4.5.9.5. <u>CA Hazards</u>. When CA hazards are known or suspected to exist within a response area (e.g., the MRA or MRS), the CA downwind hazard must be considered when determining the MSD. The CSS shall provide the following information:
 - V7.E4.5.9.5.1. A description of the CA MCE.
- V7.E4.5.9.5.2. A description of how essential and nonessential personnel and the public will be protected should the CA MCE occur (see Volume 6, Enclosure 4 for basic personnel protection requirements (e.g., hazard zones and protective equipment) for operations involving CWM). If an EC, which has not been DDESB-approved, is to be used to provide such protection, the CSS must include the technical data substantiating the new EC's effectiveness. ECs may be used for:
- V7.E4.5.9.5.2.1. Protection from overpressure and fragments when explosively configured CWM are known or suspected.
- V7.E4.5.9.5.2.2. Protection from CA effects (prevent vapor releases to the environment) during both response activities and when RCWM is stored in the IHF.

V7.E4.5.9.6. RCWM Hazard Classification and Storage

- V7.E4.5.9.6.1. RCWM, suspected or confirmed, regardless of its configuration, must be stored separately from serviceable munitions and from other MEC. Additionally, suspect RCWM shall be stored separately from all other munitions and from RCWM.
- V7.E4.5.9.6.2. Suspect and known RCWM shall be managed as HD 1.1 until stowed in an approved overpack container or until determined not to be RCWM (see subparagraph V7.E4.5.8.3.3.) or to be non-explosively configured RCWM (see subparagraph V7.E4.5.9.6.4.). The CA downwind hazard must be considered, with the greater of the two distances used for siting purposes.
- V7.E4.5.9.6.3. Explosively configured RCWM in an approved overpack container shall be managed as HD 1.2.1 with an explosive MCE of one round or HD 1.2.2, based on its NEWQD. Such storage may be considered HD 1.1 if advantageous for computing HFD using DDESB-approved procedures. (See Reference (e).) The CA downwind hazard must be considered, with the longer of the two distances used for siting purposes.
- V7.E4.5.9.6.4. Non-explosively configured RCWM shall be managed as HD 6.1. The CA downwind hazard must be used for siting purposes.

V7.E4.5.9.7. <u>CWM Site Plan</u>. A DDESB-approved CWM site plan for an IHF is required when a CA, regardless of configuration, is known or suspected to exist on a response area. The IHF site plan, which is based on the worst-case CA configuration expected to be encountered, is included in the CSS. The IHF site plan shall:

V7.E4.5.9.7.1. Identify the public access exclusion distance (PAED).

V7.E4.5.9.7.2. Identify all associated ESQD arcs (see subparagraph V7.E4.5.8.3.).

V7.E4.5.9.7.3. Address the evacuation procedures for personnel within the PAED.

V7.E4.5.9.7.4. Address any security measures and access controls for the IHF.

V7.E4.5.9.7.5. Address any EC that will be used to mitigate a CA release during IHF activities, such as:

V7.E4.5.9.7.5.1. Static storage within the IHF.

V7.E4.5.9.7.5.2. RCWM assessment activities (e.g., X-ray, portable isotopic neutron spectroscopy).

V7.E4.5.9.7.5.3. Transportation preparation activities (e.g., transloading of multiple round containers (MRCs), MRC movement into or out of the IHF).

V7.E4.5.9.7.6. Address soil sampling maps. (See subparagraph V7.E4.5.8.3.8.).

V7.E4.5.9.7.7. Address types of CAs. (See subparagraph V7.E4.5.8.4.).

V7.E4.5.9.7.8. Address start date. (See subparagraph V7.E4.5.8.5.).

V7.E4.5.9.8. <u>Detection Equipment and Response Techniques</u>. (See subparagraph V7.E4.5.8.7.)

V7.E4.5.9.9. Disposition Techniques

V7.E4.5.9.9.1. CA, Regardless of Configuration

V7.E4.5.9.9.1.1. Briefly, describe the disposition techniques (e.g., onsite destruction) to be used.

V7.E4.5.9.9.1.2. When RCWM cannot be destroyed on site, address how CA safety and, if applicable, explosives safety requirements will be met during transportation and offsite storage, treatment, or disposal. Disposition actions should consider guidance applicable to waste military munitions.

- V7.E4.5.9.9.2. <u>MPPEH</u>. Describe the process to be used to manage MPPEH. (See Enclosure 6 of this Volume.)
- V7.E4.5.9.10. <u>Environmental, Ecological, Cultural, and Other Considerations</u>. (See subparagraph V7.E4.5.8.9.)
 - V7.E4.5.9.11. Technical Support. (See subparagraph V7.E4.5.8.10.)
 - V7.E4.5.9.12. Residual Risk Management. (See subparagraph V7.E4.5.8.11.)
 - V7.E4.5.9.13. Safety Education Program. (See subparagraph V7.E4.5.8.12.)
 - V7.E4.5.9.14. Contingencies. (See subparagraph V7.E4.5.8.14.)
- V7.E4.5.9.15. <u>Unexpected MEC or Explosively Configured CWM Discoveries</u>. Should unexpected MEC or explosively configured CWM be discovered during a CWM response, all onsite activities that involve intentional physical contact with such MEC or explosively configured CWM, or the conduct of ground-disturbing or other intrusive activities in areas known or suspected to contain such MEC or explosively configured CWM, shall be halted until the newly identified explosive hazards are evaluated and the DDESB approves all required CSS amendments or explosives site plans.
- V7.E4.6. <u>AMENDMENTS AND CORRECTIONS</u>. An amendment or correction to an approved ESS or CSS does not require the resubmission of the complete ESS or CSS package. However, the information submitted must be in sufficient detail to identify the specific ESS or CSS being amended or corrected, the affected portions, and the precise amendments or corrections.
- V7.E4.6.1. <u>Amendments</u>. Amendments are only required when a change to an approved ESS or CSS increases explosives safety or CA risks, identifies requirements for additional or increased explosive or CA hazard controls, or increases or decreases an ESQD arc.
- V7.E4.6.1.1. An amendment requires DDESB approval before the affected response actions can continue. However, response actions need not be stopped pending such approval provided:
- V7.E4.6.1.1.1. The amendment pertains to an area (e.g., MRA or MRS) for which an ESS or CSS has already been approved; and
 - V7.E4.6.1.1.2. The DoD Component:
- V7.E4.6.1.1.2.1. Institutes protective measures (e.g., increased ESQD, use of DDESB-approved EC) to address any explosive or CA hazards.

- V7.E4.6.1.1.2.2. Accepts the possibility that the DDESB approval process may impose different or additional explosives safety or CA safety requirements.
- V7.E4.6.1.2. If the amendment is for a new response area (e.g., a new MRS), then the DDESB must approve the amendment before intrusive activities begin in the new response area.
- V7.E4.6.1.3. To allow the response to continue with minimal interruption, amendments should be processed by electronic means.
 - V7.E4.6.1.4. Changes that require an amendment include:
- V7.E4.6.1.4.1. Constraints in funding, technology, access, and other site-specific conditions that impact the degree of removal addressed in the approved ESS or CSS.
 - V7.E4.6.1.4.2. Any increase or decrease of the ESQD arcs.
- V7.E4.6.1.4.3. A change in operations requiring explosives siting or re-siting of an IHF for CWM.
- V7.E4.6.1.4.4. Changes in LUCs or long-term management to address residual risks. Such changes would not require intrusive activities to stop while the amendment is being processed.

V7.E4.6.2. Corrections

- V7.E4.6.2.1. Address changes to an approved ESS or CSS that do not increase explosives safety or CA risks or exposures.
 - V7.E4.6.2.2. Do not require approval.
- V7.E4.6.2.3. Are primarily administrative in nature and provided for information purposes.

V7.E4.7. AAR

V7.E4.7.1. An AAR for completed munitions or CWM responses is a required feature of all DDESB-approved ESSs or CSSs. The AAR's purpose is to document that the explosives and chemical safety aspects of the selected response have been completed per the approved ESS or CSS. In most cases, a "Statement of MEC Removal" or "Statement of Munitions Response MEC Removal Actions" fulfills the requirements in subparagraphs V7.E4.7.2.4. through V7.E4.7.2.8. The DDESB Staff shall acknowledge receipt of an AAR, and raise any issues that require resolution before land transfer or an alternative use can safely proceed.

V7.E4.7.2. The AAR:

- V7.E4.7.2.1. Shall be submitted to the DDESB through the responsible DoD Component.
 - V7.E4.7.2.2. May be submitted electronically.
- V7.E4.7.2.3. Will remain part of the DDESB's action file; however, the DoD Components continue to be responsible for complying with all recordkeeping requirements.
 - V7.E4.7.2.4. Shall summarize the MEC or CAs, regardless of CA configuration, found.
- V7.E4.7.2.5. Shall describe the relative effectiveness and any limitations of the technologies used during the munitions response or CWM response and the effects on residual risk relative to that originally projected.
 - V7.E4.7.2.6. Shall include maps showing:
- V7.E4.7.2.6.1. Areas from which MEC or CAs, regardless of CA configuration, were removed.
- V7.E4.7.2.6.2. Areas within a response area (e.g., within an MRA or MRS) where response actions were not performed and the rationale for not addressing those areas.
 - V7.E4.7.2.6.3. The known or reasonably anticipated end use of each area.
- V7.E4.7.2.7. Shall summarize the LUCs that were implemented, if any, and the areas to which they apply.
 - V7.E4.7.2.8. Shall address provisions for long-term management.
- V7.E4.8. TRANSFER OF REAL PROPERTY OUTSIDE OF DoD CONTROL. Pursuant to DoD Instruction 4165.72 (Reference (j)), real property known to contain or suspected of containing explosive or CA hazards may not be transferred out of DoD control (other than to the Coast Guard) until the Chairman, DDESB, has approved measures submitted by the transferring Component to ensure the recipient of the property is fully informed of both the actual and potential hazards relating to the presence or possible presence of explosives or CAs, and restrictions or conditions placed on the use of the property to avoid harm to users due to the presence of explosives or CAs.
 - V7.E4.8.1. <u>Notices</u>. A recipient of such DoD property shall be provided:
 - V7.E4.8.1.1. Details of any past removal or remedial actions, including:
 - V7.E4.8.1.1.1. The degree of MEC or CA removal.

- V7.E4.8.1.1.2. The process used to determine that degree of removal to be adequately protective.
- V7.E4.8.1.2. Written notification that detection and removal methods are not 100 percent effective, and that residual hazards may remain in areas (e.g., MRS) that were subjected to response actions.
- V7.E4.8.2. <u>Restrictions and Conditions</u>. Based on potential explosive and CA hazards present and the projected use of the property, the following types of use restrictions and conditions shall be imposed, as appropriate, on such DoD property:
- V7.E4.8.2.1. A prohibition on excavation or drilling in any areas known or suspected to contain MEC or CAs, regardless of CA configuration, without appropriate permits or assistance.
- V7.E4.8.2.2. A prohibition on disturbing, removing, or destroying any found MEC or CAs, regardless of CA configuration.
- V7.E4.8.2.3. A requirement to immediately notify local law enforcement representatives of any discovery of MEC or CAs, regardless of configuration.
- V7.E4.8.2.4. A prohibition on the construction or installation of particular improvements including utilities, roadways, airstrips, navigable waterways, pipelines, and structures, both above and below ground.
- V7.E4.8.2.5. A prohibition on specific alterations, extensions, or expansions to such improvements.
- V7.E4.8.2.6. A prohibition on certain types of uses, such as childcare centers, housing, or farming.
- V7.E4.8.2.7. A restriction to a specific type of use or owner, such as a state National Guard range.
- V7.E4.8.2.8. Inclusion of the DoD Component explosives and CA safety personnel and the Chairman, DDESB, in deliberations, decision making, and approvals pertaining to future munitions response activities to address MEC or CAs, regardless of CA configuration.
- V7.E4.8.2.9. Inclusion of the restrictions and conditions in the recorded land records for the jurisdiction, to the extent allowed by State law.

ENCLOSURE 5

SPECIAL STORAGE PROCEDURES FOR WASTE MILITARY MUNITIONS

V7.E5.1. SCOPE AND APPLICATION

- V7.E5.1.1. The Environmental Protection Agency promulgated the Munitions Rule (MR), subpart M of part 266 of title 40, Code of Federal Regulations (CFR) (Reference (k)) to define when chemical and conventional military munitions become a solid or hazardous waste and to provide for the safe storage and transportation of such waste. The MR takes precedence over these standards. The MR sets forth two approaches for the storage of waste military munitions:
- V7.E5.1.1.1. A conditional exemption (CE) from certain "Resource Conservation and Recovery Act (RCRA)" (see section 6901 of title 42, U.S.C. (Reference (1))) requirements.
- V7.E5.1.1.2. A new RCRA storage unit standard (i.e., subpart EE of parts 264 and 265 of Reference (k)).
- V7.E5.1.2. This enclosure establishes additional requirements for storage of waste military munitions in the United States.

V7.E5.2. WAIVERS AND EXEMPTIONS

- V7.E5.2.1. <u>CE Storage</u>. Waivers and exemptions from this Manual are not authorized for AE storage facilities (hereafter designated as an ammunition storage unit (ASU)) storing CE waste military munitions.
- V7.E5.2.2. <u>RCRA Storage</u>. Waivers and exemptions from this Manual shall only be available to the DoD Components storing waste munitions under RCRA unit standards (e.g., subpart EE, part 264 of Reference (k)). The approval authority for these waivers and exemptions is the Secretary of the Military Department, who may delegate the authority no lower than an assistant secretary.

V7.E5.3. <u>REQUIREMENTS FOR STORAGE OF WASTE MILITARY MUNITIONS UNDER</u> CE

- V7.E5.3.1. <u>40 CFR 266.205(a) Compliance</u>. The DoD Components shall ensure that waste military munitions stored under CE comply with subpart 266.205(a) of Reference (k). The MR-established CE does not apply to toxic CAs or toxic chemical munitions.
- V7.E5.3.2. <u>DoD Component Responsibilities</u>. The DoD Components shall ensure that installations and responsible activities:

- V7.E5.3.2.1. Maintain records of stored waste military munitions for a minimum of 3 years from the date they were last stored. The records must be distinguished by type. A separate record or line item is required for each type of munition in any mixed lot of munitions received for storage. The record shall include the following:
- V7.E5.3.2.1.1. The type of waste military munitions stored by standard nomenclature, lot number, Federal supply class, national stock number, DoD identification code, and condition code.
 - V7.E5.3.2.1.2. The quantity stored.
 - V7.E5.3.2.1.3. The date identified as "waste."
 - V7.E5.3.2.1.4. The date they left storage.
- V7.E5.3.2.1.5. The storage location or locations (e.g., building number or storage pad, and grid coordinates) where they were stored.
- V7.E5.3.2.1.6. The means (e.g., destroyed, demilitarized, and shipped) and date of disposition.
- V7.E5.3.2.1.7. When applicable, the sending and receiving sites for those waste military munitions received from or shipped to offsite sources.
- V7.E5.3.2.2. Physically separate (e.g., on a separate pallet or shelf) waste military munitions from non-waste military munitions when both are stored in the same ASU.
- V7.E5.3.2.3. Clearly mark the physically separated waste military munitions to ensure proper identification.
- V7.E5.3.2.4. Store waste military munitions under CE in ASUs that comply (without waiver or exemption) with the provisions of this Manual. Each ASU storing waste military munitions or explosives under CE must be included in a DDESB-approved explosives safety site plan that the installation keeps on file. Those portions of the site plan addressing ASUs storing waste military munitions under CE shall be made available to applicable Federal or State environmental regulatory authorities on request.
- V7.E5.3.2.5. Have standard operating procedures or plans (see section V1.E10.6.) that provide safety, security, and environmental protection. Those plans shall be coordinated with the applicable Federal, State, and local emergency response authorities (e.g., law enforcement, fire departments, and hospitals) and any established Local Emergency Planning Committee.

V7.E5.3.3. Loss of CE

V7.E5.3.3.1. The unpermitted or uncontrolled detonation, release, discharge, or migration (e.g., loss or theft, or as a result of fire or explosion) of waste military munitions out of

- any ASU that might endanger human health or the environment shall result in the immediate loss of CE for those waste military munitions. Incidents of that nature and the loss of CE require reporting under section V7.E5.5.
- V7.E5.3.3.2. The applicable Federal or State environmental regulatory authorities may withdraw CE based on review or inspection of the installation's or responsible activity's compliance with the requirements for storage of waste military munitions under CE. The DoD Components may, at any time, restrict an activity from using CE. Additionally, the DDESB or the DoD Component, upon discovery of a condition that could warrant loss of CE, shall report the condition to the applicable DoD Component and to the commander of the installation or responsible activity.
- V7.E5.3.3.3. If CE is lost, the waste military munitions are subject to other RCRA hazardous waste regulations. The installation or responsible activity must obtain any required RCRA permits because of the loss of CE.
- V7.E5.3.3.4. Installations and responsible activities may apply for reinstatement of CE under subpart 266.205(c) of Reference (k).

V7.E5.4. OTHER STORAGE STANDARDS

- V7.E5.4.1. The DoD Components shall forward to the Chairman, DDESB, a copy of their implementing standards or regulations pertaining to the storage of waste military munitions.
- V7.E5.4.2. Many States regulate waste management activities, including the storage of waste military munitions. Their authority is based on the waiver of sovereign immunity in federal environmental laws. Their laws, to the extent they fall within the waivers of sovereign immunity, take precedence over these standards. If such State regulations conflict with DDESB or the DoD Components' explosives safety standards, the affected Component shall attempt to resolve the conflict. For those issues that cannot be resolved, the DoD Component shall notify the Chairman, DDESB, through its Board Member if it has one, of any irreconcilable conflict of State law, regulation, or directive with these or other DoD or Military Component explosives safety standards.
- V7.E5.5. <u>UNPERMITTED AND UNCONTROLLED LOSS REPORTING</u>. In addition to other applicable reporting requirements, installations and responsible activities shall notify their chain of command, the DDESB Chairman (through the DoD Component channels), the applicable Federal or State environmental regulatory authority, and established local committees, as follows:
- V7.E5.5.1. Telephonically or, in the case of the DoD Component and the DDESB, electronically (by email message or facsimile and using the format specified in Volume 1, Enclosure 4) within 24 hours from the time the installation or responsible activity becomes aware of any unpermitted or uncontrolled detonation, release, discharge, or migration of waste military

munitions out of any ASU (e.g., loss or theft, or as a result of fire or explosion) that may endanger human health or the environment; and

V7.E5.5.2. In writing, if the initial report was telephonic, within 5 days from the time the installation or responsible activity becomes aware of any unpermitted or uncontrolled detonation, release, discharge, or migration of waste military munitions out of any ASU (e.g., loss or theft, or as a result of fire or explosion) that may endanger human health or the environment. Follow-up reports to the DoD Component and the DDESB are required only when pertinent information, which was not previously reported, becomes known. Such reports, to include a report of investigation, shall comply with the requirements of Volume 1, Enclosure 4.

V7.E5.6. <u>CLOSURE OF FACILITIES STORING WASTE MILITARY MUNITIONS UNDER CE</u>

- V7.E5.6.1. In addition to the explosives safety requirements of Enclosure 11 of Volume 1 of this Manual:
- V7.E5.6.1.1. When an ASU that stored waste military munitions under CE is permanently taken out of service for the storage of non-waste and waste military munitions, installations and responsible activities shall ensure that such ASUs are closed IAW applicable requirements.
- V7.E5.6.1.2. Installations or responsible activities must notify the cognizant Federal or State environmental regulatory authorities in writing at least 45 days before the closure activities begin, or as provided by applicable law. Initiation of those closure procedures should occur within 180 days, or as provided by applicable law, after the date the decision is made to permanently stop using the ASU for the storage of military munitions.
- V7.E5.6.1.3. On completion of closure activities, a "Certification of Closure," signed by the installation or responsible activity commander, or other equivalent level authority, and by an independent (i.e., an individual not assigned within the commander's or equivalent-level authority's chain of command) registered professional engineer must be submitted to the cognizant Federal or State environmental regulatory authorities within 90 days of completing the closure activities, or as provided by applicable law.
- V7.E5.6.1.4. The Certificate of Closure must state, at a minimum, that each of the explosives safety requirements in Enclosure 11 of Volume 1 of this Manual have been met and that waste military munitions and residues are removed in such a manner as to protect the public and the environment consistent with the planned use of the ASU and the property.
- V7.E5.6.1.5. If closure certification cannot be rendered, the installation or responsible activity must contact the cognizant Federal or State environmental regulatory authorities to determine the required course of action.

V7.E5.6.2. When an ASU that stored waste military munitions under CE is permanently taken out of service for the storage of waste military munitions, but is to continue in service for the storage of non-waste military munitions, installations and responsible activities shall ensure that waste military munitions and residues are removed.

V7.E5.7. <u>CLOSURE OF FACILITIES STORING WASTE MILITARY MUNITIONS UNDER RCRA</u>. In addition to those explosives safety requirements in Enclosure 11 of Volume 1 of this Manual, closure procedures for those sites operating under existing RCRA (subpart EE of parts 264 and 265 of Reference (k)) permits shall follow the closure requirements stipulated in the respective permit.

ENCLOSURE 6

MPPEH

V7.E6.1. <u>SCOPE</u>. This enclosure establishes explosives safety standards for MPPEH that supplement guidance provided in DoD Instruction 4140.62 (Reference (m)). These standards are intended to protect personnel and property from unintentional exposure to potential explosive hazards associated with material (including waste material) being managed or transferred within or released from DoD control.

V7.E6.2. FUNCTIONS

- V7.E6.2.1. The Heads of the DoD Components shall establish criteria that may be risk-based to determine and document whether a receiver, either a DoD Component or non-DoD entity, is qualified to receive, manage, and process MPPEH through its release from DoD control. These criteria shall be coordinated with the DDESB and the Assistant Secretary of Defense for Logistics and Materiel Readiness.
- V7.E6.2.2. The DDESB shall develop, through its coordination processes, specific ESM procedures and standards for determining the explosives safety status of material and for processing MPPEH through its release from DoD control. The requirements of Reference (m) and other DoD issuances will be synchronized with these ESM procedures and standards.
- V7.E6.2.3. MPPEH, material documented as safe (MDAS), and material documented as an explosive hazard (MDEH) shall be managed in a manner that complies with explosives safety standards, materiel management policies, and environmental requirements. The effective management of MPPEH, MDAS, and MDEH will help prevent the unauthorized or unintentional transfer or release of an explosive hazard from DoD control; the transfer or release of material documented hazardous to an unqualified receiver; or a shipment that violates hazardous material transportation regulations.

V7.E6.3. COLLECTED MPPEH

V7.E6.3.1. Control

- V7.E6.3.1.1. MPPEH shall be controlled and managed (e.g., sorted, segregated, stored, secured) to prevent its unauthorized use, transfer or release, and to protect personnel and property from uncontrolled exposures to potential explosive hazards.
- V7.E6.3.1.2. Prior to its transfer within the Department of Defense or release from DoD control, personnel certified by the responsible authority (e.g., installation commander) as technically qualified to act as signatories in determining the material's explosives safety status

shall document, in writing, that the material's characterization as safe (i.e., MDAS) or explosively hazardous (i.e., MDEH) is proper IAW the requirements in Reference (l).

V7.E6.3.2. <u>Siting</u>

- V7.E6.3.2.1. Locations used for collected MPPEH processing operations (e.g., consolidation, inspection, sorting, storage, transfer, release) (MPPEH processing points) shall be sited per Volumes 3, 4, and 5 of this Manual as:
 - V7.E6.3.2.1.1. An ES, at not less than intraline distance from surrounding PESs.
- V7.E6.3.2.1.2. A PES, when the MPPEH has not been documented as having an explosives safety status of safe (i.e., MDAS) or when the material has been documented as an explosive hazard (i.e., MDEH).
- V7.E6.3.2.2. DDESB approval of siting is not required for locations on operational ranges that are used temporarily during range clearance activities for intermediate management of collected MPPEH (MPPEH collection points) prior to transfer to a MPPEH processing point. Range managers shall ensure that MPPEH collection points are located so that their ESQD arcs, based on the hazard classification and NEWQD assigned (see subparagraph V7.E6.3.2.3.), remain within the operational range's impact area and associated safety buffer zone.
- V7.E6.3.2.3. The hazard classification and NEWQD shall be based upon characteristics of the type material involved, its packaging arrangement (if packaged), and the estimated or, if known, calculated amount of explosives potentially present.

V7.E6.3.3. Marking and Securing

- V7.E6.3.3.1. Containers and holding areas for material being processed shall be secured and clearly marked as to the explosive hazard, if any that may be present.
- V7.E6.3.3.2. MPPEH processing shall be managed in a manner (see definition of "chain of custody" in Volume 8 of this Manual) that prevents:
 - V7.E6.3.3.2.1. MDEH from being commingled with MPPEH or MDAS.
- V7.E6.3.3.2.2. MDEH from being misidentified as MPPEH or MDAS once the explosive hazards it presents have been determined.
 - V7.E6.3.3.2.3. MDAS from being commingled with MPPEH or MDEH.
- V7.E6.3.3.2.4. MDAS from being misidentified as MPPEH or MDEH once it has been determined to be safe.

V7.E6.3.4. Transporting

- V7.E6.3.4.1. MDAS may, from an explosives safety perspective, be transported or shipped over public transportation routes.
- V7.E6.3.4.1.1. The explosives safety status documentation must accompany the shipment.
- V7.E6.3.4.1.2. If the shipment contains hazardous materials or hazardous wastes other than explosives, transportation must comply with all applicable requirements of federal, state, interstate, and local laws.
- V7.E6.3.4.1.2.1. Hazard classification assignments for the material being shipped may be required.
- V7.E6.3.4.1.2.2. Any hazard classification assignments required must accompany the shipment.
- V7.E6.3.4.2. MPPEH or MDEH shall not be transported or shipped over public transportation routes unless determined safe for transport by personnel who the commander or responsible authority certifies as technically qualified to make such a determination.
- V7.E6.3.4.2.1. A determination that MPPEH or MDEH is safe for transport must be documented and signed by the individual making the determination. A copy of this certification must accompany the shipment.
- V7.E6.3.4.2.2. Hazard classification assignments are required to accompany the shipment (see subparagraph V7.E6.3.2.3.).

GLOSSARY

ABBREVIATIONS AND ACRONYMS

AAR after action report

AE ammunition and explosives ASU ammunition storage unit

BIP blow-in-place

CA chemical agent

CE conditional exemption
CFR Code of Federal Regulations
CSS chemical safety submission
CWM chemical warfare material

DDESB Department of Defense Explosives Safety Board DERP Defense Environmental Restoration Program

DMM discarded military munitions DOT Department of Transportation

DUSD(I&E) Deputy Under Secretary of Defense for Installations and Environment

EC engineering control

EOD explosive ordnance disposal

ES exposed site

ESM explosives safety management ESQD explosives safety quantity-distance explosives safety submission

ft foot or feet

FUDS formerly used defense site

GA dimethylaminoethoxy-cyanophosphine oxide (common name is tabun)

(nerve agent)

GB isopropyl methylphosphonofluoridate (common name is sarin) (nerve

agent)

GD pinacolyl methylphosphonofluoridate (common name is soman) (nerve

agent)

GF o-cyclohexyl methylphosphonofluoridate (common name is cyclosarin)

(nerve agent)

HBESL health-based environmental screening level

HD hazard division

HFD hazardous fragment distance

H/HD 2,2' dich1orodiethyl sulfide (common name is distilled mustard)

H/HT 60 percent HD and 40 percent 2,2' dichloroethylthiodiethyl ether

(common name is mustard-T mixture)

HWCL hazardous waste control limit

IAW in accordance with

IBD inhabited building distance IHF interim holding facility IMD intermagazine distance

kg kilogram kPa kilopascal

L dichloro (2-chlorovinyl) arsine (common name is lewisite) (blister agent)

lbs pounds

LUC land use control

m meter m³ cubic meter

MCE maximum credible event MDAS material documented as safe

MDEH material documented as an explosive hazard

MEC munitions and explosives of concern

MFD maximum fragment distance

mg milligram

MGFD munition with the greatest fragmentation distance MPPEH material potentially presenting an explosive hazard

MR Munitions Rule

MRA munitions response area
MRC multiple round container
MRS munitions response site
MSD minimum separation distance

NDAI no DoD action indicated

NEWQD net explosive weight for quantity-distance

NOFA no further action

OB open burning OD open detonation

PAED public access exclusion distance

PES potential explosion site psi pounds per square inch

QA/QC quality assurance and quality control

RCRA Resource Conservation and Recovery Act

RCWM recovered chemical warfare material

RSP render safe procedure

STEL short-term exposure limit

TCRA time critical removal action

TNT trinitrotoluene

TSD team separation distance

U.S.C. United States Code

USD(AT&L) Under Secretary of Defense for Acquisition, Technology, and Logistics

UXO unexploded ordnance

VX 0-ethyl S-[2-(diisopropylamino) ethyl] methylphosphonothioate (nerve

agent)



Department of Defense MANUAL

NUMBER 6055.09-M, Volume 8 February 29, 2008 Administratively Reissued August 4, 2010 Incorporating Change 1, March 12, 2012

USD(AT&L)

SUBJECT: DoD Ammunition and Explosives Safety Standards: Glossary

References: See Enclosure

V8.1. PURPOSE

- V8.1.1. <u>Manual</u>. This Manual is composed of several volumes, each containing its own purpose, and administratively reissues DoD 6055.09-STD (Reference (a)). The purpose of the overall Manual, in accordance with the authority in DoD Directives 5134.01 and 6055.9E (References (b) and (c)), is to establish explosives safety standards (hereafter referred to as "standards") for the Department of Defense.
- V8.1.1.1. These standards are designed to manage risks associated with DoD-titled ammunition and explosives (AE) by providing protection criteria to minimize serious injury, loss of life, and damage to property.
- V8.1.1.2. Due to the size and complexity of this Manual, alternate paragraph numbering has been approved for use throughout. The initial numeric set (V#) refers to the volume number within the Manual; the second set (E#) refers to the enclosure number; and subsequent numbers refer to the section, paragraph, and subparagraph numbers. If there is no E#, the reference is to a section above the signature of the volume.
- V8.1.2. <u>Volume</u>. This Volume contains a complete glossary for Volumes 1 through 7 of DoDM 6055.09-M.
 - V8.1.2.1. Volume 1 provides general explosives safety information and requirements.
- V8.1.2.2. Volume 2 provides criteria for the construction of barricades and explosives facilities, to include criteria for facilities with reduced separation distances.

- V8.1.2.3. Volume 3 provides general quantity-distance (QD) criteria for the accidental detonation of hazard division (HD) 1.1 through 1.6 AE, and HD 6.1 items containing toxic chemical agents.
- V8.1.2.4. Volume 4 provides QD criteria for airfields and heliports, piers and wharfs, and specific facilities.
- V8.1.2.5. Volume 5 provides QD criteria for intentional burning or detonation of AE, storage and operations involving energetic liquids, and underground storage of AE.
- V8.1.2.6. Volume 6 provides criteria for contingency operations, toxic chemical munitions and agents, and risk-based siting.
- V8.1.2.7. Volume 7 provides criteria for unexploded ordnance, munitions response, waste military munitions, and material potentially presenting an explosive hazard.

V8.2. APPLICABILITY. This Volume:

V8.2.1. Applies to:

- V8.2.1.1. OSD, the Military Departments, the Office of the Chairman of the Joint Chiefs of Staff and the Joint Staff, the Combatant Commands, the Office of the Inspector General of the Department of Defense, the Defense Agencies, the DoD Field Activities, and all other organizational entities within the Department of Defense (hereafter referred to collectively as the "DoD Components").
 - V8.2.1.2. DoD-titled AE wherever it is located.
- V8.2.1.3. DoD personnel and property when potentially endangered by known host-nation or off-installation AE hazards.
 - V8.2.1.4. DoD facilities siting and construction, except as indicated in paragraph V8.2.2.
- V8.2.1.5. The evaluation of non-DoD explosives siting submissions on DoD installations (see section V4.E5.21.).
- V8.2.2. Provided the documentation requirements of paragraph V8.E2.3.5 are met, does not apply to:
- V8.2.2.1. Existing facilities, or those approved for construction under then-current editions of these standards. This exception applies for the balance of the useful lives of such facilities provided:
 - V8.2.2.1.1. The facility continues to be used for its intended purpose.

- V8.2.2.1.2. The explosives safety hazards are not increased.
- V8.2.2.1.3. Redesign or modification is not practicable.
- V8.2.2.1.4. The quantity of AE cannot be reduced for reasons of operational necessity.
- V8.2.2.2. Those planned facilities that do not meet these standards, but have been certified by the Heads of the DoD Components (see section V1.E3.4.) as essential for operational or other compelling reasons.
- V8.2.2.3. Other situations that, upon analysis by the Heads of the DoD Components and the Department of Defense Explosives Safety Board (DDESB), are determined to provide the required degree of safety through use of protective construction or other specialized safety features.
- V8.3. <u>DEFINITIONS</u>. See Glossary.
- V8.4. <u>PROCEDURES</u>. This glossary of terms supports the procedures in Volumes 1 through 7. Criteria provided in this Manual are given in English units (e.g., foot or feet (ft), pounds (lbs), pounds per square inch (psi)), with metric equivalents shown in brackets (e.g., meters (m), kilograms (kg), kilopascals (kPa)).
- V8.5. <u>RELEASABILITY</u>. UNLIMITED. This Volume is approved for public release and is available on the Internet from the DoD Issuances Website at http://www.dtic.mil/whs/directives.
- V8.6. <u>EFFECTIVE DATE</u>. This Volume is effective upon its publication to the DoD Issuances Website.

Enclosure References Glossary

TABLE OF CONTENTS

ENCLOSURE: REFERENCES	
GLOSSARY	
ULUSSAK I	
ABBREVIATIONS AND ACRONYMS	
DEFINITIONS	1:

ENCLOSURE

REFERENCES

- (a) DoD 6055.09-STD, "DoD Ammunition and Explosives Safety Standards," February 29, 2008 (cancelled by Volume 1 of this Manual)
- (b) DoD Directive 5134.01, "Under Secretary of Defense for Acquisition, Technology, and Logistics (USD(AT&L))," December 9, 2005
- (c) DoD Directive 6055.9E, "Explosives Safety Management and the DoD Explosives Safety Board," August 19, 2005
- (d) Subpart EE, parts 260 and 266 of title 40, Code of Federal Regulations
- (e) Sections 101 and 2710 of title 10, United States Code
- (f) Military Handbook MIL-HDBK-240, "Hazards of Electromagnetic Radiation to Ordnance (HERO) Test Guide," November 1, 2002¹
- (g) Joint Publication 1-02, "Department of Defense Dictionary of Military and Associated Terms," current edition
- (h) Military Handbook MIL-HDBK-237D, "Electromagnetic Environmental Effects and Spectrum Supportability Guidance for the Acquisition Process," May 20, 2005¹
- (i) Defense Transportation Regulation 4500.9-R, "Defense Transportation Regulation Part II,
- Cargo Movement," June 2008
- (j) Section 1521(j)(1) of title 50, United States Code

-

¹ Available from Defense Automated Printing, 700 Robbins Avenue, Philadelphia, PA 19111; Phone: 215-697-2179

GLOSSARY

PART I. ABBREVIATIONS AND ACRONYMS

AAR after action report AC hydrogen cyanide

AE ammunition and explosives
AEL airborne exposure limit
AGM aboveground magazine
AGS aboveground structure/site

AGS (H) AGS, heavy wall

AGS (H/R) AGS, heavy wall and roof

AGS (L) AGS, light

AIT automatic identification technology

AM acquisition manager

ASME American Society of Mechanical Engineers

ASU ammunition storage unit

BIP blow-in-place

BLAHA basic load ammunition holding area

BLSA basic load storage area

°C degrees Celsius

C distance between cells

CA chemical agent

CAPA combat aircraft parking area
CBU cluster bomb/dispenser unit
CE conditional exemption
CFR Code of Federal Regulations

CG carbonyl dichloride (also known as phosgene), compatibility group

CK cyanogen chloride ClF₃ chlorine trifluoride ClF₅ chlorine pentafluoride

cm centimeter

cm² square centimeter

CSS chemical safety submission CWM chemical warfare material

DDESB Department of Defense Explosives Safety Board DERP Defense Environmental Restoration Program

DMM discarded military munition
DOT Department of Transportation

DUSD(I&E) Deputy Under Secretary of Defense for Installations and Environment

EC engineering control

ECM earth-covered magazine EED electro-explosive device E_f expected fatalities

EID electrically initiated device

EIDS extremely insensitive detonating substance

ELCG energetic liquid compatibility group EME electromagnetic environment

EMR electromagnetic radiation
EOD explosive ordnance disposal

EQN equation ES exposed site

ESM explosives safety management ESQD explosives safety quantity-distance ESS explosives safety submission

°F degrees Fahrenheit

FAA Federal Aviation Administration FARP forward arming and refueling point

ft foot or feet

ft² square foot or square feet

ft³ cubic feet

FUDS formerly used defense site

GA dimethylaminoethoxy-cyanophosphine oxide (common name is tabun)

(nerve agent)

GB isopropyl methylphosphonofluoridate (common name is sarin) (nerve

agent)

GD pinacolyl methylphosphonofluoridate (common name is soman) (nerve

agent)

GF o-cyclohexyl methylphosphonofluoridate (common name is cyclosarin)

(nerve agent)

GSA General Services Administration

H₂O₂ hydrogen peroxide

HAN hydroxyl ammonium nitrate HAS hardened aircraft shelter

HBESL health-based environmental screening level

HC hexachlorethane HD hazard division

HDD hazardous debris distance

HE high explosive

HERO hazards of electromagnetic radiation to ordnance

HEW high explosive weight

HFD hazardous fragment distance

H/HD 2,2' dichlorodiethyl sulfide (common name is distilled mustard) (blister

agent)

H/HT 60% HD and 40% 2,2' dichloroethylthiodiethyl ether (common name is

mustard-T mixture) (blister agent)

HMX cyclotetramethylene-tetranitramine

HPM high-performance magazine HWCL hazardous waste control limit

IA installation activity
IAW in accordance with

IBD inhabited building distance
IHF interim holding facility
ILD intraline distance
IMD intermagazine distance
ips inches per second

IRFNA inhibited red fuming nitric acid

ISO International Standardization Organization

J joule

JHCS joint hazard classification system

JP jet propellant JTF joint task force

K factor (also called K-factor) in the English system

kg kilogram

K_m value of K in the metric system

kPa kilopascal

kph kilometers per hour

kV kilovolt kW kilowatt

L dichloro (2-chlorovinyl) arsine (common name is lewisite) (blister agent)

lbs pounds

LH₂ liquid hydrogen LO₂ liquid oxygen

LPS lightning protection system

LUC land use control

M distance between modules

m meter

m² square meter m³ cubic meter

MC munitions constituent
MCE maximum credible event
MDAS material documented as safe

MDEH material documented as an explosive hazard

MEC munitions and explosives of concern

MFD maximum fragment distance

mg milligram

MGFD munition with the greatest fragmentation distance

mg-min milligrams per minute MIL-STD Military Standard

mm millimeter

MMH monomethylhydrazine MON mixed oxides of nitrogen

MOOTW military operations other than war

mph miles per hour

MPPEH material potentially presenting an explosive hazard

MPS maritime prepositioning ship

MR munitions rule

MRA munitions response area MRC multiple round container MRS munitions response site

ms millisecond

MSD minimum separation distance

MWD military working dog

MWR morale, welfare, and recreation

N₂H₄ hydrazine

N₂O₄ nitrogen tetroxide

NDAI no DoD action indicated
NEC National Electrical Code
NEQ net explosive quantity
NEW net explosive weight

NEWQD net explosive weight for quantity-distance NFPA National Fire Protection Association

NIOSH National Institute of Occupational Safety and Health

NOFA no further action NPW net propellant weight

OB open burning OD open detonation

OSHA Occupational Safety and Health Administration

P pad size

PAED public access exclusion distance

Pa-s Pascal-seconds

PBAN polybutadiene-acrylic acid-acrolyonitrile

PES potential explosion site
PETN pentaerythritol tetranitrate
Pf probability of fatality
PM program manager
POV privately owned vehicle

PPE personal protective equipment

psi pounds per square inch PTR public traffic route

PTRD public traffic route distance PWP plasticized white phosphorus

Q net explosive quantity in kilograms QA/QC quality assurance and quality control

QD quantity-distance

RCRA Resource Conservation and Recovery Act

RCS report control symbol

RCWM recovered chemical warfare material

RDX cyclotrimethylenetrinitramine (also known as cyclonite, hexogen, or royal

demolition explosive)

RF radio frequency

RFID radio frequency identification

RORO roll-on/roll-off RP rocket propellant RSP render safe procedure

s second

SAFER[©] Safety Assessment for Explosives Risk SCBA self-contained breathing apparatus

SD sympathetic detonation SDW substantial dividing wall

SG sensitivity group

SOP standard operating procedure STEL short-term exposure limit

TCRA time critical removal action

TEA triethyl aluminum TNT trinitrotoluene

TPA thickened triethyl aluminum
TSD team separation distance
TWA time-weighted average

UDMH unsymmetrical dimethylhydrazine

UN United Nations

USACE U.S. Army Corps of Engineers

U.S.C. United States Code

USD(AT&L) Under Secretary of Defense for Acquisition, Technology, and Logistics

UXO unexploded ordnance

VX 0-ethyl S-[2-(diisopropylamino) ethyl] methylphosphonothioate (nerve

agent)

w loading density WP white phosphorus



PART II. DEFINITIONS

Unless otherwise noted, these terms and their definitions are for the purpose of this Manual.

<u>aboveground magazine (AGM)</u>. Any open area, vehicle, or any aboveground structure not meeting the requirements of an earth-covered magazine (ECM) that is used for explosives storage.

aboveground structure/site (AGS). Any aboveground, non-earth-covered structure and/or site.

acceptor and donor. A total quantity of stored AE may be subdivided into separate storage units in order to reduce the maximum credible event (MCE). The separation distances between separate storage units, with or without an intervening barrier, need to be sufficient (e.g., intermagazine distance (IMD)) ensuring that propagation between units does not occur. The storage unit that reacts initially is termed the donor and nearby units, which may be endangered, are termed acceptors.

<u>action level</u>. One-half of the exposure limit for a chemical agent averaged over an 8-hour work shift.

<u>active installation</u>. A military installation that is currently in service and being regularly used for military activities.

<u>administration area</u>. The area containing administrative buildings that support the installation as a whole, excluding those offices located near and directly serving AE storage and operating areas.

<u>AE</u>. Includes, but is not necessarily limited to, all items of U.S.-titled (i.e., owned by the U.S. Government through the DoD Components) ammunition; propellants, liquid and solid; pyrotechnics; high explosives (HEs); guided missiles; warheads; devices; and chemical agent substances, devices, and components presenting real or potential hazards to life, property, and the environment. Excluded are wholly inert items and nuclear warheads and devices, except for considerations of storage and stowage compatibility, blast, fire, and nonnuclear fragment hazards associated with the explosives. (See military munitions.)

<u>AE aircraft cargo area</u>. Any area specifically designated for aircraft loading or unloading of transportation-configured AE or parking aircraft loaded with transportation-configured AE.

<u>AE area</u>. An area specifically designated and set aside from other portions of an installation for the development, manufacture, testing, maintenance, storage, or handling of AE.

AE facility. Any structure or location containing AE. (Formerly called explosives facility.)

<u>AGS (H)</u>. AGS with a wall thickness of 12 inches [304.8 mm] or more of reinforced concrete; as an ES, door must be barricaded if it faces a PES.

<u>AGS (H/R)</u>. AGS with a wall thickness of 12 inches [304.8 mm] or more of reinforced concrete and a roof thickness of more than 5.9 inches [149.9 mm] of reinforced concrete; as an ES, door must be barricaded if it faces a PES; side/rear exposures may or may not be barricaded.

<u>AGS (L)</u>. AGS that is a light structure, open stack, truck, trailer, or railcar.

<u>airborne exposure limit (AEL)</u>. Time-weighted averages or ceiling values that define the permissible limits of toxic chemical agent exposure for unprotected personnel.

aircraft passenger transport operations. Passenger transport operations are defined for the purposes of QD as follows: Passenger transport traffic involving military dependents and civilians other than those employed by or working directly for the DoD Components. The following are not considered passenger transport operations: infrequent flights of base and command administrative aircraft that may, on occasion, provide some space available travel to authorized personnel; travel of direct hire appropriated funds personnel employed by any DoD Component; travel of such personnel as contractor and technical representatives traveling to or from direct support assignments at DoD installations.

<u>ammunition</u>. Generic term related mainly to articles of military application consisting of all kinds of bombs, grenades, rockets, mines, projectiles, and other similar devices or contrivances.

<u>ammunition storage unit (ASU)</u>. All types of explosives storage magazines; e.g., open storage areas, sheds, bunkers, ECM, and AGM.

anchorages

<u>scuttling site</u>. A designated area of water for positioning a ship for its flooding or sinking under emergency situations.

<u>explosives anchorage</u>. A designated area of water used for AE loading and unloading of vessels and for anchoring vessels carrying a cargo of AE.

anomaly avoidance. Techniques employed on property known or suspected to contain unexploded ordnance (UXO), other munitions that may have experienced abnormal environments (e.g., discarded military munition (DMM)), munitions constituents in high enough concentrations to pose an explosive hazard, or CA, regardless of configuration, to avoid contact with potential surface or subsurface explosive or CA hazards, to allow entry to the area for the performance of required operations.

<u>auxiliary building</u>. Any building, e.g., power plant, change house, paint and solvent locker, and similar facilities, related to or maintained and operated to serve an operating building, line, plant, or pier area. AE is not present in an auxiliary building.

<u>barge piers</u>. Piers and wharves used exclusively for loading and/or unloading explosives on barges or utility craft.

barge units. See ship or barge units.

<u>barricade</u>. An intervening natural or artificial barrier of such type, size, and construction that limits the effect of an explosion on nearby buildings or exposures in a prescribed manner.

<u>barricaded open storage module</u>. A series of connected, barricaded cells with hard surface storage pads.

<u>blast impulse</u>. The area under the positive phase of the overpressure-time curve.

<u>blast overpressure</u>. The pressure above ambient in a shock wave.

<u>bonding</u>. A physical and electrical connection between a metal object and the lightning protection sysem (LPS). This produces electrical continuity between LPS and the object and minimizes electromagnetic potential differences. Bonding is done to prevent side-flash. Methods of bonding include mechanical, compression, and thermal types.

<u>break room</u>. A room in an operating building or a separate facility used by personnel to take breaks and eat meals.

<u>bunker suit</u>. Apparel that consists of trousers or overalls tucked into a pair of boots; it is designed for dressing quickly when answering an alarm.

<u>burning reaction</u>. The energetic material ignites and burns non-propulsively. The case may open, melt, or weaken sufficiently to rupture nonviolently, allowing mild release of combustion gases. Debris primarily remains within the area of the reaction. The debris is not expected to cause fatal wounds to personnel or be a hazardous fragment beyond 50 ft [15.2 m].

<u>CA</u>. A chemical compound (to include experimental compounds) that, through its chemical properties, produces lethal or other damaging effects on human beings, and is intended for use in military operations to kill, seriously injure, or incapacitate persons through its physiological effects. Excluded are research, development, test, and evaluation solutions; riot control agents; chemical defoliants and herbicides; smoke and other obscuration materials; flame and incendiary materials; and industrial chemicals.

<u>CA hazard</u>. A condition where danger exists because CA is present in a concentration high enough to present potential unacceptable effects (e.g., death, injury, damage) to people, operational capability, or the environment.

<u>CA safety</u>. A condition where operational capability and readiness, people, property, and the environment are protected from the unacceptable effects or risks of a mishap involving chemical warfare material (CWM) and CA in other than munitions configurations.

<u>catenary LPS</u>. An LPS consisting of one or more overhead wires suspended from poles connected to a grounding system via down conductors. The objective is to intercept lightning flashes and provide a zone of protection.

cavern storage site. A natural or manmade cavern adapted for the storage of AE.

<u>ceiling value</u>. The concentration of chemical agent that may not be exceeded for any period of time.

<u>chain of custody</u>. From the time of collection through release from DoD control, the procedures and their implementation, including documentation, marking, and securing, that maintain positive control of material potentially presenting an explosive hazard (MPPEH), material documented as an explosive hazard (MDEH), and material documented as safe (MDAS).

<u>chamber storage site</u>. An excavated chamber or series of excavated chambers especially suited to the storage of AE. A cavern may be subdivided or otherwise structurally modified for use as a chamber storage site.

<u>classification yard</u>. A railroad yard used for receiving, dispatching, classifying, and switching of cars.

<u>closure block</u>. A protective construction feature designed to seal the entrance tunnel to an underground storage chamber in the event of an explosion within the chamber.

<u>cluster bomb/dispenser unit (CBU) military munitions</u>. CBU weapons that are designed to carry and dispense submunitions. (See also sensitivity group (SG)). For purposes of determining case fragment distances for intentional detonations, these military munitions are considered as non-robust munitions.

<u>cold iron</u>. The status of a ship that has shut down its main power plant and is dependent on shore power. A ship in cold iron is not capable of providing immediate propulsion.

<u>combat aircraft parking area</u>. Any area specifically designated for aircraft loading or unloading of combat-configured munitions or parking aircraft loaded with combat-configured munitions.

<u>combustible construction</u>. Construction that uses materials that readily ignite and burn when exposed to fire (e.g., wood frame structures).

<u>compatibility</u>. AE are considered compatible if they may be stored or transported together without significantly increasing either the probability of an accident or, for a given quantity, the magnitude of the effects of such an accident.

<u>compatibility group (CG)</u>. Letter designation assigned to AE to indicate what may be stored or transported together without significantly increasing either the probability of an accident or, for a given quantity, the magnitude of the effects of such an accident.

<u>conditional exemption (CE)</u>. An exemption from the regulatory definition of hazardous waste (and therefore from compliance with specific environmental requirements pertaining to the

storage of hazardous waste) conditioned on compliance with certain criteria requirements, as in part 266.205 of title 40, Code of Federal Regulations (CFR) (Reference (d)).

<u>conductor</u>. An LPS component designed to transfer the current of a lightning flash to the earth electrode system. Conductors are usually heavy metallic cables. However, metallic building structural members (e.g., steel I-beams) can also function as conductors.

<u>connected-chamber storage site</u>. A chamber storage site consisting of two or more chambers connected by ducts or passageways. Such chambers may be at the ends of branch tunnels off a main passageway.

<u>constriction</u>. Short lengths of tunnel whose cross-sectional areas are reduced to one-half or less of the normal tunnel cross-section. Constrictions reduce the airblast effects passing through them. To be effective, constrictions should be placed within five tunnel diameters of the tunnel exit or to the entrances of storage chambers.

construction support. Assistance provided by DoD explosive ordnance disposal (EOD) or UXO-qualified personnel and/or by personnel trained and qualified for operations involving CA, regardless of configuration, during intrusive construction activities on property known or suspected to contain UXO, other munitions that may have experienced abnormal environments (e.g., DMM), munitions constituents in high enough concentrations to pose an explosive hazard, or CA, regardless of configuration, to ensure the safety of personnel or resources from any potential explosive or CA hazards.

<u>container</u>. A package designed to protect AE from hazardous environments during transportation and storage.

<u>counterpoise</u>. A type of an earth electrode system consisting of conductor cables buried around the structure to be protected. Generally, a counterpoise will have more surface area contacting the earth than ground rod systems.

<u>CWM</u>. Items generally configured as a munition containing a chemical compound that is intended to kill, seriously injure, or incapacitate a person through its physiological effects. CWM includes V- and G-series nerve agents or H-series (mustard) and L-series (lewisite) blister agents in other-than-munition configurations; and certain industrial chemicals (e.g., hydrogen cyanide (AC), cyanogen chloride (CK), or carbonyl dichloride (called phosgene or CG)) configured as a military munition. Due to their hazards, prevalence, and military-unique application, CA identification sets are also considered CWM. CWM does not include: riot control devices; chemical defoliants and herbicides; industrial chemicals (e.g., AC, CK, or CG) not configured as a munition; smoke and other obscuration producing items; flame and incendiary producing items; or soil, water, debris or other media contaminated with low concentrations of chemical agents where no CA hazards exist.

<u>CWM response</u>. Munitions responses and other responses to address the chemical safety; explosives safety, when applicable; human health; or environmental risks presented by CA-filled munitions and CA in other than munitions configurations. (See munitions response.)

<u>debris</u>. Any solid particle thrown by an explosion or other strong energetic reaction. For aboveground explosions, debris refers to secondary fragments. For explosions in underground facilities, debris refers to both primary and secondary fragments.

<u>debris trap</u>. A protective construction feature in an underground facility designed to capture fragments and debris from an explosion within the facility.

<u>defense sites</u>. Defined in section 2710(e)(1) of title 10, United States Code (U.S.C.) (Reference (e)).

<u>definitive drawing</u>. A design (e.g., a control bunker, a 3- or 7-Bar ECM, a missile test cell, or a barricade) that has been documented by a DoD Component on numbered drawings approved by the DDESB. The purpose of a definitive drawing is to provide a standard design to ensure consistency in construction. Upon approval by the DDESB, it is not necessary for the definitive drawing to be reviewed again if the design has not been changed.

<u>deflagration reaction</u>. Ignition and rapid burning of the confined energetic materials builds up high local pressures leading to nonviolent pressure release as a result of a low strength case or venting through case closures (e.g., loading ports or fuze wells). The case might rupture but does not fragment; closure covers might be expelled, and unburned and burning energetic materials might be thrown about and spread the fire. Propulsion might launch an unsecured test item, causing an additional hazard. No blast or significant fragmentation damage to the surroundings is expected, only heat and smoke damage from the burning explosive substances.

detonation reaction. A supersonic decomposition reaction propagates through the energetic materials and produces an intense shock in the surrounding medium and very rapid plastic deformation of metallic cases, followed by extensive fragmentation. All energetic materials will be consumed. Effects will include large ground craters for items on or close to the ground; holing, plastic flow damage, and fragmentation of adjacent metal structures; and blast overpressure damage to nearby structures.

<u>disposal</u>. End-of-life tasks or actions for residual materials resulting from demilitarization or disposition operations.

<u>disposition</u>. Reusing, recycling, converting, redistributing, transferring, donating, selling, demilitarizing, treating, destroying, or fulfilling other life-cycle guidance, for DoD property subject to these standards.

<u>dividing wall</u>. A wall designed to prevent, control, or delay propagation of a reaction involving AE on opposite sides of the wall.

<u>DMM</u>. See section 2710(e)(2) of Reference (e). Generally, military munitions that have been abandoned without proper disposal or removed from storage in a military magazine or other storage area for the purpose of disposal. The term does not include unexploded ordnance, military munitions that are being held for future use or planned disposal, or military munitions

that have been properly disposed of, consistent with applicable environmental laws and regulations.

documentation of the explosives safety status of material

Documentation attesting that material:

Does not present an explosive hazard and is consequently safe for unrestricted transfer within or release from DoD control, or

Is MPPEH, with the known or suspected explosive hazards stated, that is only transferable or releasable to a qualified receiver.

This documentation must be signed by a technically qualified individual with direct knowledge of:

The results of both the material's 100 percent inspection and 100 percent re-inspection or of the approved process used and the appropriate level of re-inspection, and

The veracity of the chain of custody for the material.

This signature is followed by the signature of another technically qualified individual who inspects the material on a sampling basis (sampling procedures are determined by the DoD entity that is inspecting the material).

<u>DoD explosives operations and/or storage</u>. Explosives operations *that are* conducted *in compliance with the explosives safety standard of this Manual* by the Department of Defense, or *ano*ther Federal agency *or contractor*, under DoD oversight, procedure, or control *or oversight*. and the explosives safety standards of this Manual. This term is applicable only to DoD and Federal explosives operations and to non-DoD commercial enterprises directly supporting DoD and Federal explosives contractual efforts such operations under contract, including cases where the actions of a single crew or operating line produces material procurable by either DoD or a non-DoD entity or where ownership of the product changes during the process.

donor and acceptor. See acceptor and donor.

down conductor. See conductor.

<u>dunnage</u>. Inert material associated with the packaging, containerization, blocking, and bracing of AE.

<u>earth electrode system</u>. An LPS component used for transferring current from a lightning flash to the earth. The earth electrode system (e.g., ground rods, counterpoise, buried metal plates, or Ufer grounds) is connected to down conductors and is in direct contact with the earth.

<u>ECM</u>. An aboveground, earth-covered structure that meets soil cover depth and slope requirements of this Manual. ECMs have three possible strength designations: 7-Bar, 3-Bar, or Undefined. The strength of an ECM's headwall and door determines its designation.

<u>electrically initiated device (EID)</u>. Defined in Military Handbook MIL-HDBK-240 (Reference (f)).

electro-explosive device. Defined in Joint Publication 1-02 (Reference (g)).

<u>electromagnetic environment (EME)</u>. Defined in Military Handbook MIL-HDBK-237D (Reference (h).

electromagnetic environmental effects. Defined in Reference (f).

electromagnetic radiation. Defined in Reference (g).

<u>emergency withdrawal distance</u>. The distance personnel are evacuated to from an exposed site (ES) during an explosive accident or incident.

emission control. Defined in Reference (g).

<u>energetic liquid</u>. A liquid, slurry, or gel consisting of or containing an explosive, oxidizer, fuel, or their combination that may undergo, contribute to, or cause rapid exothermic decomposition, deflagration, or detonation.

<u>engineering controls</u>. The management of facility operations using engineering principles (e.g., facility design, operation sequencing, equipment selection, or process limitations).

environmental regulators and safety officials. Includes, but may not be limited to, environmental regulators, environmental coordinators, or hazardous material coordinators, law enforcement officers, and safety personnel of the U.S. Environmental Protection Agency, State, interstate, and local governments (which may include Federally recognized Indians tribes and Alaska Native entities), and other Federal land managers. When appropriate, public health officials of various agencies may also be involved.

<u>EOD</u>. The detection, identification, onsite evaluation, rendering safe, recovery, and final disposal of unexploded ordnance and of other munitions that have become an imposing danger, for example by damage or deterioration.

<u>EOD personnel</u>. Military personnel who have graduated from the Naval School, Explosive Ordnance Disposal; are assigned to a military unit with a Service-defined EOD mission; and meet Service and assigned unit requirements to perform EOD duties. EOD personnel have received specialized training to address explosive and certain CA hazards during both peacetime and wartime. EOD personnel are trained and equipped to perform render safe procedures (RSP) on nuclear, biological, chemical, and conventional munitions, and on improvised explosive devices.

<u>EOD unit</u>. A military organization constituted by proper authority; manned with EOD personnel; outfitted with equipment required to perform EOD functions; and assigned an EOD mission.

<u>equivalent explosive weight</u>. The weight of trinitrotoluene (TNT) required to produce a selected shockwave parameter of equal magnitude at a specific location to that produced by a unit weight of the explosive in question.

<u>ES</u>. A location exposed to the potential hazardous effects (e.g., blast, fragments, debris, or heat flux) from an explosion at a potential explosion site (PES).

<u>ES group</u>. Those ESs out to a distance from the PES where contributions to individual risks are no longer significant (i.e., out to the risk-based evaluation distance). (See risk-based evaluation distance.)

<u>essential personnel</u>. Individuals, as identified by the DoD Component, associated with an AE operation.

<u>exemption</u>. A written authorization granted by the proper authority within a DoD Component for strategic or other compelling reasons that permits a long-term deviation from a mandatory requirement of DoD explosives safety criteria.

<u>expansion chamber</u>. A protective construction feature in an underground storage facility designed to reduce the overpressure exiting the facility by increasing the total volume of the tunnel chamber complex. It may also function as an operating area within the underground facility or as a debris trap.

<u>explosion reaction</u>. Ignition and rapid burning of the confined energetic materials builds up high local pressures leading to breakup of the confining structure. Metal cases are fragmented (e.g., brittle fracture) into large pieces that are often thrown long distances. Unreacted or burning energetic materials are also thrown about. Fire and smoke hazards will exist. Air shocks are produced that can cause damage to nearby structures. The blast and high velocity fragments can cause minor ground craters and damage (e.g., breakup, tearing, gouging) to adjacent metal plates. Blast pressures are lower than for a detonation reaction.

<u>explosive</u>. For the purposes of these standards, a substance or a mixture of substances that is capable by chemical reaction of producing gas at such temperature, pressure, and speed as to cause damage to the surroundings. The term "explosive" includes all substances variously known as HEs and propellants, together with igniters, primers, initiators, and pyrotechnics (e.g., illuminant, smoke, delay, decoy, flare, and incendiary compositions).

explosive accident. Accidents resulting in damage or injury from:

An explosion or functioning of explosive materials or devices (except as a result of enemy action).

Inadvertent actuation, jettisoning and releasing, or launching explosive devices.

Impacts of ordnance off-range.

<u>explosive hazard</u>. A condition where danger exists because explosives are present that may react (e.g., detonate, deflagrate) in a mishap with potential unacceptable effects (e.g., death, injury, damage) to people, property, operational capability, or the environment.

explosives or munitions emergency response. Defined in part 260.10 of Reference (d).

<u>explosives safety</u>. A condition where operational capability and readiness, people, property, and the environment are protected from the unacceptable effects or risks of potential mishaps involving DoD military munitions or other encumbering explosives or munitions.

<u>explosives safety management</u>. A cost-effective risk management process, including policies, procedures, standards, engineering, and resources, that addresses potential probabilities and consequences of mishaps involving DoD military munitions or other encumbering explosives or munitions, to sustain operational capabilities and readiness and to protect people, property, and the environment.

extremely heavy case munitions. Military munitions having a cylindrical section case weight to explosive weight ratio greater than 9. Examples of extremely heavy case munitions are 16-inch projectiles and most armor piercing projectiles. (See the Fragmentation Database located on the DDESB secure Web page to determine if a specific item is an extremely heavy case munition.) For purposes of determining sensitivity group (SG), extremely heavy case munitions are considered as robust munitions.

<u>extremely insensitive detonating substance</u>. A substance that, although capable of sustaining a detonation, has demonstrated through tests that it is so insensitive that there is a very low probability of accidental initiation.

<u>Faraday cage</u>. An LPS where the area to be protected is enclosed by a heavy metal screen (similar to a birdcage) or continuous metallic structure with no unbonded metallic penetrations. Lightning current flows on the exterior of the structure, not through its interior.

<u>Faraday-like shield</u>. An LPS that is not an ideal Faraday cage, but is formed by a contiguous conductive matrix that is properly bonded and grounded (e.g., electrically continuous steel arches and reinforcing bars of concrete end-walls and floors of steel arch magazines, reinforcing bars of ECM, or the metal shell of prefabricated "portable" magazines and metal buildings).

<u>firebrand</u>. A burning or hot projection that may transfer thermal energy to the surroundings.

<u>formerly used defense site (FUDS)</u>. Properties previously owned, leased, or otherwise possessed by the United States and under the jurisdiction of the Secretary of Defense.

forward arming and refueling point (FARP). A temporary facility, organized, equipped, and deployed to provide fuel and AE necessary to support aviation maneuver units in combat. The FARP permits combat aircraft to rapidly refuel and rearm and is normally located in the main battle area closer to the area of operation than the aviation unit's combat service area.

fragmentation. Fracture of AE confining cases and structures as the result of an initiation.

<u>fragmenting military munitions</u>. Military munitions having cases that are designed to fragment (e.g., naturally fragmenting warheads, continuous rod warheads, items with scored cases, and military munitions that contain pre-formed fragments). (See also SG.) For purposes of determining case fragment distances for intentional detonations, these military munitions are considered as robust munitions.

frost line. The depth to which frost will penetrate soil (region-dependent).

general public. Persons not associated with a DoD installation's mission or operations (e.g., visitors, guests of personnel assigned to the installation, or persons not employed or contracted by the Department of Defense or the installation).

grounding. The method used for providing an electrical path to the earth or to the earth electrode system. Good grounding is a function of the earth itself; temperature and moisture condition; an ionizing medium such as naturally occurring salts; or the volume of the earth electrode.

ground shock. Coupling of energy to the ground as a result of an AE reaction. Localized movement of the ground or structures in the vicinity will occur.

<u>hardened aircraft shelter (HAS)</u>. A structure designed to minimize aircraft QD separation distances and yet provide a high level of aircraft protection. Defined as being one of these structure types addressed by this Manual:

First Generation

TAB VEE. 24-ft [7.3 m] radius semicircular arch, 48-ft [14.7 m] wide by 100.8-ft [30.7 m] long. Double corrugated steel liner covered by a minimum of 18 inches [45.7 centimeters (cm)] of reinforced concrete cover. Front closure is prow-shaped and is produced when two vertically hinged, recessed doors come together. (The closure is recessed approximately 20 ft [6.1 m] from the front of the arch, which provides a smaller internal space for aircraft.) 24-inch [61.0 cm] thick reinforced concrete rear wall, with an interior 0.1255-inch [0.3188 cm] thick steel spall plate. Rear wall has an exhaust opening (normally closed) for venting when engines are running. (Also known as a USAFE TAB VEE.)

TAB VEE Modified. 24-ft [7.3 m] radius semicircular arch, 48-ft [14.7 m] wide by 100.8-ft [30.7 m] long. Double corrugated steel liner covered by a minimum of 18 inches [45.7 cm] of reinforced concrete cover. Front closure is prow-shaped, laterally opening, external flush door. 24-inch [61.0 cm] thick reinforced concrete rear wall, with an interior 0.1255-inch [0.3188 cm] thick steel spall plate. Rear wall has an exhaust opening (normally closed) for venting when

engines are running. (Same design as TAB VEE, except front closure door is redesigned and relocated to outside of arch.)

Second Generation. 29.4-ft [9.0 m] double-radius, pseudo-elliptical arch; 82-ft [25 m] wide by 124-ft [37.8 m] long. Double corrugated steel liner covered by a minimum of 18 inches [45.7 cm] of reinforced concrete cover. Front closure is a vertical reinforced concrete panel, laterally opening, sliding, external flush door. 24-inch [61.0 cm] thick reinforced concrete rear wall, with an interior 0.1255-inch [0.3188 cm] thick steel spall plate. Rear wall has an exhaust opening (normally closed) for venting when engines are running.

<u>Third Generation</u>. 27.4-ft [8.4 m] double-radius, pseudo-elliptical arch; 70.8-ft [21.6 m] wide by 120-ft [36.6 m] long. Double corrugated steel liner covered by a minimum of 18 inches [45.7 cm] of reinforced concrete cover. Front closure is a vertical reinforced concrete panel, laterally opening, sliding, external flush door. A personnel door is located out one side and is protected by a barricade. 24-inch [61.0 cm] thick reinforced concrete rear wall, with an interior 0.1255-inch [0.3188 cm] thick steel spall plate. Rear wall has an exhaust opening (normally closed) for venting when engines are running.

Korean TAB VEE. 24-ft [7.3 m] radius semicircular arch, 48-ft [14.7 m] wide by 100.8-ft [30.7 m] long (same dimensions and arch design as a First Generation). Double corrugated steel liner covered by a minimum of 18 inches [45.7 cm] of reinforced concrete cover. Either no front closure, or a non-hardened front closure. 18-inch [45.7 cm] thick reinforced concrete rear wall, with a 10-gauge (0.1382-inch) [3.51 millimeters (mm)] steel liner. Rear wall has an exhaust opening (normally closed) for venting when engines are running; exhaust opening is protected only by an exterior blast deflector earth-filled steel bin barricade.

<u>Korean TAB VEE Modified</u>. Same as a Korean TAB VEE, except a First Generation TAB VEE or TAB VEE Modified hardened front closure has been installed.

<u>Korean Flow-Through</u>. 27.4-ft [8.4 m] double-radius, pseudo-elliptical arch; 70.8-ft [21.6 m] wide by 120-ft [36.6 m] long (same dimensions and arch design as a Third Generation). Double corrugated steel liner covered by a minimum of 18 inches [45.7 cm] of reinforced concrete cover. Has an open front and rear.

<u>HAS Pair</u>. Two side-by-side HAS with a First, Second, or Third Generation arch design, separated by a minimum 6-inch [15.24 cm] air gap. The design may be a flow-through, or may have a rear wall, or a front and rear wall.

<u>Maintenance HAS</u>. A First, Second, or Third Generation HAS used for nonexplosive combat aircraft maintenance operations.

<u>HAS ready service ECM/AGM</u>. Facility intended to provide a holding area between HASs for quick-turn munitions. Limited to 22,000 lbs [9,979 kg] net explosive weight for quantity-distance (NEWQD) (originally based on four quick-turn loads per HAS).

<u>hazard classification</u>. Process by which hazardous materials are assigned to one of the nine United Nations (UN) -recognized classes of dangerous goods.

<u>hazardous debris distance</u>. Distance at which the areal number density of hazardous debris becomes one per 600 square feet (ft²) [55.7 square meters (m²)].

<u>hazardous fragment distance</u>. Distance at which the areal number density of hazardous fragments or debris becomes one per 600 ft² [55.7 m²].

<u>hazardous fragment or debris</u>. Fragments or debris having an impact energy of 58 ft-lbs [79 joule (J)] or greater.

hazards of electromagnetic radiation to ordnance (HERO). Situations in which transmitting equipment (e.g., radios, radar, electronic countermeasures, electronic counter-countermeasures, or ground penetrating radar) or other electromagnetic emitting devices can generate radiation of sufficient magnitude to induce or otherwise couple electromagnetic energy sufficient to exceed specified safety and/or reliability margins in EIDs contained within ordnance, or cause radiation-induced damage or degradation of performance in military munitions containing EID. (Also see Reference (f).)

<u>HD</u>. A division or subdivision denoting the character and predominant hazard within UN Classes 1, 2, 4, 5, and 6.

<u>HE</u>. An explosive substance designed to function by detonation (e.g., main charge, booster, or primary explosive.

<u>headwall</u>. An ECM's front wall. It is a critical feature that is directly associated with the strength designation assigned to an ECM.

<u>heavy armor</u>. Main battle tanks or other vehicles that are expected to contain fragments and reduce blast overpressure generated from an internal explosion of its AE stores.

HE equivalence. See "equivalent explosive weight."

<u>high performance magazine</u>. An earth-bermed, 2-story, box-shaped structure with internal non-propagation walls designed to reduce the MCE.

high pressure closure. See closure block.

<u>holding yard</u>. A temporary holding location for railcars, trucks, trailers, or shipping containers before storage or transportation.

<u>hybrid propellant</u>. A propellant charge using a combination of physically separated solid and liquid (or gelled) substances as fuel and oxidizer.

hygroscopic. A tendency of material to absorb moisture from its surroundings.

<u>hypergolic</u>. A property of various combinations of chemicals to self-ignite upon contact with each other without a spark or other external initiation source.

IMD. Distance to be maintained between two AE storage locations.

<u>inhabited building distance (IBD)</u>. Distance to be maintained between a PES and an inhabited building.

<u>inhabited buildings</u>. Structures, other than AE-related buildings, occupied by personnel or the general public, both within and outside DoD establishments (e.g., schools, churches, residences, quarters, Service clubs, aircraft passenger terminals, stores, shops, factories, hospitals, theaters, mess halls, post offices, or post exchanges).

<u>inspection station</u>. A designated location at which trucks and railcars containing AE are inspected.

<u>installation-related personnel</u>. Military personnel (to include family members), DoD employees, DoD contractor personnel, and other personnel having either a direct operational (military or other Federal personnel undergoing training at an installation) or logistical support (e.g., vendors) relationship with installation activities.

<u>integral air terminal LPS</u>. An LPS that has strike termination devices mounted on the structure to be protected. The strike termination devices are connected to the earth electrode system via down conductors.

<u>interchange yard</u>. An area on a DoD installation set aside for exchanging railroad cars or vehicles with a common carrier.

<u>interim holding facility (IHF)</u>. A temporary storage facility designed to hold recovered chemical warfare material (RCWM).

<u>intraline distance</u>. The distance to be maintained between any two AE-related buildings or sites within an AE related operating line.

joint DoD—non-DoD use runway or taxiway. A runway or taxiway serving both DoD and commercial aircraft. A runway or taxiway serving solely the Department of Defense, DoD-chartered, or non-DoD aircraft on DoD authorized business is not joint use.

joint hazard classification system (JHCS). A database containing hazard classification and safety data for DoD AE.

joint storage. AE storage in a facility that includes both DoD-titled and non-DoD-titled AE. In other than ownership, the stored AE items are similar.

<u>K-factor</u>. The factor in the formula D=KW^{1/3} used in QD determinations where D represents distance in ft and W is the net explosive weight (NEW) in lbs. The K-factor is a constant and represents the degree of protection that is provided.

<u>land use controls</u>. Physical, legal, or administrative mechanisms that restrict the use of, or limit access to, real property, to manage risks to human health and the environment. Physical mechanisms encompass a variety of engineered remedies to contain or reduce contamination, or physical barriers to limit access to real property, such as fences or signs.

<u>launch pad</u>. The load-bearing base, apron, or platform upon which a rocket, missile, or space vehicle and its launcher rest prior to launch.

<u>liquid propellant</u>. Energetic liquids used for propulsion or operating power for missiles, rockets, AE, and other related devices.

<u>loading density (w)</u>. Quantity of explosive per unit volume expressed as lbs/cubic feet (ft³) [kg/cubic meter (m³)].

<u>loading docks</u>. Facilities, structures, or paved areas used for transferring AE between modes of transportation.

<u>long-term management</u>. The period of site management (including maintenance, monitoring, record keeping, 5-year reviews, etc.) initiated after response (removal or remedial) objectives have been met (i.e., after Response Complete).

<u>lunch room</u>. A facility where meals may be distributed by food service personnel or brought by operating personnel for consumption. It may serve more than one PES.

magazine. Any building or structure used exclusively for the storage of AE.

marshalling yard. A designated area near a port facility where a unit or activity consolidates their equipment and prepares for movement.

<u>mass explosion</u>. Explosion that affects almost the entire quantity of AE virtually instantaneously.

<u>mast LPS</u>. An LPS consisting of one or more poles with a strike termination device connected to an earth electrode system by down conductors. Its purpose is to intercept lightning flashes and provide a zone of protection.

maximum fragment distance. The calculated maximum distance to which any fragment from the cylindrical portion of an AE case is expected to be thrown by the design mode detonation of a single AE item. This distance does not address fragments produced by sections of nose plugs, base plates, boat tails, or lugs. These special fragments, from the non-cylindrical portions of the AE case, can travel to significantly greater distances (i.e., more than 10,000 ft [3,048 m]) than

the calculated maximum distances. The maximum fragment distance may also be the measured distance, based on testing, to which any fragment from an AE item is thrown.

MCE. In hazards evaluation, the MCE from a hypothesized accidental explosion, fire, or toxic chemical agent release (with explosives contribution) is the worst single event that is likely to occur from a given quantity and disposition of AE. The event must be realistic with a reasonable probability of occurrence considering the explosion propagation, burning rate characteristics, and physical protection given to the items involved. The MCE evaluated on this basis may then be used as a basis for effects calculations and casualty predictions. For HD 1.2.1, the MCE is expressed as a weight that is the product of the NEWQD and either the number of AE that reacts virtually instantaneously in the Sympathetic Reaction or Liquid Fuel/External Fire tests, or the number of AE in three unpalletized, outer shipping packages. The authorized MCE for a specific HD 1.2.1 item is listed in the JHCS.

<u>MDAS</u>. MPPEH that has been assessed and documented as not presenting an explosive hazard and for which the chain of custody has been established and maintained. This material is no longer considered to be MPPEH.

<u>MDEH</u>. MPPEH that cannot be documented as MDAS, that has been assessed and documented as to the maximum explosive hazards the material is known or suspected to present, and for which the chain of custody has been established and maintained. This material is no longer considered to be MPPEH.

military munitions. Defined in section 101(e)(4) of Reference (e).

military munitions burial site. A site, regardless of location, where military munitions or CA, regardless of configuration, were intentionally buried, with the intent to abandon or discard. This term includes burial sites used to dispose of military munitions or CA, regardless of configuration, in a manner consistent with applicable environmental laws and regulations or the national practice at the time of burial. It does not include sites where munitions were intentionally covered with earth during authorized destruction by detonation, or where *in situ* capping is implemented as an engineered remedy under an authorized response action.

<u>minimum separation distance</u>. Minimum distance between a PES and personnel, assets, or structures required to provide the appropriate level of protection from a detonation (either intentional or unintentional) at the PES.

mitigation. A feature that reduces, limits, or controls the consequences of an AE reaction.

module. See barricaded open storage module.

<u>MPPEH</u>. Material that, prior to determination of its explosives safety status, potentially contains explosives or munitions (e.g., munitions containers and packaging material; munitions debris remaining after munitions use, demilitarization, or disposal; and range-related debris); or potentially contains a high enough concentration of explosives such that the material presents an explosive hazard (e.g., equipment, drainage systems, holding tanks, piping, or ventilation ducts

that were associated with munitions production, demilitarization or disposal operations). Excluded from MPPEH are munitions within the DoD established munitions management system and other hazardous items that may present explosion hazards (e.g., gasoline cans, compressed gas cylinders) that are not munitions and are not intended for use as munitions.

munition with the greatest fragmentation distance. The munition with the greatest fragment distance that is reasonably expected (based on research or characterization) to be encountered in any particular area.

munitions and explosives of concern (MEC). A term distinguishing specific categories of military munitions that may pose unique explosives safety risks:

UXO, as defined in section 101(e)(5) of Reference (e).

DMM, as defined in section 2710(e)(2) of Reference (e); or

munitions consituent (e.g., TNT, cyclotrimethylenetrinitramine (RDX)), as defined in section 2710(e)(3) of Reference (e), present in high enough concentrations to pose an explosive hazard.

<u>munitions constituent (MC)</u>. See section 2710(e)(3) of Reference (e). Generally, any materials originating from UXO, DMM, or other military munitions, including explosive and nonexplosive materials, and emission, degradation, or breakdown elements of such ordnance or munitions.

<u>munitions debris</u>. Remnants of munitions (e.g., fragments, penetrators, projectiles, shell casings, links, fins) remaining after munitions use, demilitarization, or disposal.

<u>munitions response</u>. Response actions, including investigation, removal actions, and remedial actions to address the explosives safety, human health, or environmental risks presented by UXO, DMM, or MC, or to support a determination that no removal or remedial action is required.

munitions response area (MRA). Any area on a defense site that is known or suspected to contain UXO, DMM, or MC. Examples include former ranges and munitions burial areas. A munitions response area is comprised of one or more munitions response sites.

<u>munitions response site</u>. A discrete location within an MRA that is known to require a munitions response.

<u>navigable streams</u>. Those parts of streams, channels, or canals capable of being used in their ordinary or maintained condition as highways of commerce over which trade and travel are, or may be, conducted in the customary modes. Streams that are not capable of navigation by barges, tugboats, and other large vessels are not included, unless they are used extensively and regularly for the operation of pleasure boats.

net explosive quantity (NEQ). NEW expressed in kg.

<u>NEW</u>. The total weight of all explosives substances (i.e., high explosive weight (HEW), propellant weight, and pyrotechnic weight) in the AE, expressed in lbs. NEW is used for transportation purposes.

<u>NEWQD</u>. The total weight, expressed in lbs [kg], of all explosive substances (HEW, propellant weight, and pyrotechnic weight) in the AE, unless testing has been conducted to support an approved different value due to the contribution of HEs, propellants, or pyrotechnics. For all HD 1.3 or 1.4 (other than CG S) AE, NEWQD is equal to NEW. NEWQD is used when applying QD and other criteria in this document.

<u>nitrogen padding (or blanket)</u>. The nitrogen filled void or ullage of a closed container used to prevent oxidation or to avoid formation of a flammable mixture, or a nitrogen atmosphere in or around an operation or piece of equipment.

<u>non-combustible construction</u>. Construction that uses materials that do not readily ignite and burn when exposed to fire (e.g., concrete, masonry, and metal structures).

<u>non-DoD entity</u>. An entity (government, private, or corporate) that is not part of a DoD Component.

<u>non-DoD explosives operations and storage</u>. Explosives operations or storage conducted on DoD property, but not under DoD oversight. (See DoD explosives operations and storage.)

<u>non-essential personnel</u>. Individuals, as identified by the DoD Component, not associated with an AE operation.

non-robust munitions

For purposes of determining SG, non-robust munitions are those HD 1.1 and HD 1.2 military munitions that are not categorized as SG 1, SG 3, SG 4, or SG 5. Examples of such munitions include torpedoes and underwater mines. (See also "SG.")

For purposes of determining case fragment distances for intentional detonations, non-robust munitions are those military munitions that do not meet the second definition (definition 2) of robust munitions. (See also "robust munitions.")

<u>on-call construction support</u>. Construction support provided, on an as-needed basis, where the probability of encountering UXO, other munitions that may have experienced abnormal environments (e.g., DMM), MC in high enough concentrations to pose an explosive hazard, or CA, regardless of configuration, has been determined to be low. This support can respond from offsite when called, or be onsite and available to provide required construction support.

one percent lethality distance. A distance calculated from a given CA MCE and meteorological conditions (temperature, wind speed, Pasquill stability factor) and established as the distance at which dosage from that MCE agent release would be 150 milligrams per minute (mg-min)/m³ for H and HD agents, 75 mg-min/m³ for HT agent, 150 mg-min/m³ for L, 10 mg-min/m³ for

isopropyl methylphosphonofluoridate (GB) agent, 4.3 mg-min/m³ for 0-ethyl S-[2-(diisopropylamino) ethyl] methylphosphonothioate (VX) vapor, and 0.1 mg-min/m³ for inhalation and deposition of liquid VX.

onsite construction support. Dedicated construction support, where the probability of encountering UXO, other munitions that may have experienced abnormal environments (e.g., DMM), MC in high enough concentrations to pose an explosive hazard, or CA, regardless of configuration, has been determined to be moderate to high.

<u>on-the-surface</u>. A situation in which UXO, DMM, or CA, regardless of configuration, are either entirely or partially exposed above the ground surface (i.e., the top of the soil layer), or entirely or partially exposed above the surface of a water body (e.g., because of tidal activity).

<u>open burn</u>. An open-air combustion process by which excess, unserviceable, or obsolete munitions are destroyed to eliminate their inherent explosive hazards.

<u>open detonation</u>. An open-air process used for the treatment of excess, unserviceable, or obsolete munitions whereby an explosive donor charge initiates the munitions being treated.

<u>operating building or location</u>. Any *site, facility, or* structure, except a magazine, in which operations associated with AE are conducted (e.g., manufacturing, processing, handling, loading, or assembling).

<u>operating line</u>. A group of buildings, facilities, or related workstations so arranged as to permit performance of the consecutive steps of operations associated with AE (e.g., manufacture, loading, assembly, modification, or maintenance).

<u>operational range</u>. See section 101(e)(3) of Reference (e). Also includes "military range," "active range," and "inactive range" as those terms are defined in part 266.201 of Reference (d).

<u>operational shield</u>. A barrier constructed at a particular location or around a particular machine or operating station to protect personnel, material, or equipment from the effects of a localized fire or explosion.

<u>ordnance</u>. Explosives, chemicals, pyrotechnics, and similar stores (e.g., bombs, guns and ammunition, flares, smoke, or napalm). (See military munitions.)

<u>packaging, inner and outer</u>. Material used to surround and protect substances and articles during transportation and storage. They are generally made of lightweight materials such as fiberboard or fiberglass.

passenger railroad. Any steam, diesel, electric, or other railroad that carries passengers for hire.

<u>PES</u>. The location of a quantity of AE that will create a blast, fragment, thermal, or debris hazard in the event of an accidental explosion of its contents.

<u>pier</u>. A landing place or platform built into the water, perpendicular or oblique to the shore, for the berthing of vessels.

<u>portal barricade</u>. A barricade placed in front of an entrance into an underground storage facility. Its function is to reflect that portion of the shock wave moving directly outward from the entrance, thereby, reducing the pressures along the extended tunnel axis and increasing the pressures in the opposite direction. The result is a more circular IBD area centered at the portal.

<u>primary explosives</u>. Highly sensitive compounds that are typically used in detonators and primers. A reaction is easily triggered by heat, spark, impact, or friction. Examples of primary explosives are lead azide and mercury fulminate.

primary fragment. A fragment from material in intimate contact with reacting AE.

<u>prohibited area</u>. A designated area at airfields, seadromes, or heliports where AE facilities are prohibited.

propagation. Transfer of a reaction between AE.

<u>public access exclusion distance (PAED)</u>. The longest distance of the hazardous fragment distance (HFD), IBD for overpressure, or the one percent lethality distance. For siting purposes, the PAED is analogous to the IBD for explosives; therefore, personnel not directly associated with the chemical operations are not to be allowed within the PAED.

<u>public exclusion distance</u>. The calculated distance from the toxic chemical agent source at which no more than 10.0, 4.3, and 150 mg-min/m³ is present for GB, VX, and mustard, respectively, or the explosives safety IBD, whichever is greater.

<u>public traffic route (PTR)</u>. Any public street, road, highway, navigable stream, or passenger railroad, including roads on a military reservation used routinely by the general public for through traffic.

<u>public traffic route distance (PTRD)</u>. Distance to be maintained between a PES and a PTR exposure.

pyrotechnic material. Common name for a magnesium incendiary mixture with an agent symbol of "PT."

<u>QD</u>. The quantity of explosive material and distance separation relationships that provide defined levels of protection. The relationships are based on levels of risk considered acceptable for specific exposures and are tabulated in applicable QD tables. These separation distances do not provide absolute safety or protection. Greater distances than those in the QD tables should be used if practical.

<u>qualified receiver</u>. Individuals or entities that have personnel who are trained and experienced in the identification and safe handling of used and unused military munitions, and any known or

potential explosive hazards that may be associated with the MPPEH they receive; and are licensed and permitted or otherwise qualified to receive, manage, and process MPPEH.

<u>quantitative risk assessment</u>. Estimating the probability of fatality (individual risk) and the expected number of fatalities (group risk) based on the product of the probability of the event, the probability of fatality given the event, and the exposure, and comparing those risks with approved criteria.

range. Defined in section 101(e)(1) of Reference (e).

<u>range activities</u>. Defined in section 101(e)(2) of Reference (e).

range clearance. The destruction or removal and proper disposition of used military munitions (e.g., UXO and munitions debris) and other range-related debris (e.g., target debris, military munitions packaging and crating material) to maintain or enhance operational range safety or prevent the accumulation of such material from impairing or preventing operational range use. Does not include removal, treatment, or remediation of chemical residues or munitions constituents from environmental media, or actions to address discarded military munitions (e.g., burial pits) on operational ranges.

<u>range-related debris</u>. Debris, other than munitions debris, collected from operational ranges or from former ranges (e.g., target debris, military munitions packaging and crating material).

<u>RCWM</u>. CWM used for its intended purpose or previously disposed of as waste, which has been discovered during a CWM response or by chance (e.g., accidental discovery by a member of the public), that the Department of Defense has either secured in place or placed under DoD control, normally in a DDESB-approved storage location or interim holding facility, pending final disposition.

ready ammunition storage. A location where AE is stored for near-term tactical or training use.

<u>real property</u>. Lands, buildings, structures, utilities systems, improvements, and appurtenances thereto. Includes equipment attached to and made part of buildings and structures (such as heating systems) but not moveable equipment (such as plant equipment).

reduced QD magazine. A containment structure that through full-scale testing has demonstrated its ability to contain or significantly control explosion effects (i.e., fragmentation, overpressure, thermal) associated with an internal explosion involving 125 percent of the magazine's rated NEWQD capacity, and has been approved by the DDESB for application of reduced QD.

<u>risk</u>. The product of the probability or frequency that an accident will occur within a certain time and the accident's consequences to people, property or the environment.

<u>risk-based evaluation distance</u>. The distance from a PES where probability of fatality (P_f) (individual risk) is equal to $1x10^{-8}$ for an individual present 24/7/365 in the open or IBD,

whichever is greater (i.e., the distance from a PES within which all exposures [ES group] must be evaluated for a risk-based site plan). (See ES group.)

robust munitions

For purposes of determining SG, robust munitions are those HD 1.1 and HD 1.2 military munitions that meet two of the following criteria:

Have a ratio of the explosive weight to empty case weight less than 1.

Have a nominal wall thickness of at least 0.4 inches [10 mm].

Have a case thickness/NEW^{1/3} greater than 0.05 inches/lb^{1/3} [0.165 cm/kg^{1/3}]. Examples of robust munitions include 20-mm, 25-mm, and 30-mm cartridges, general purpose bombs, artillery projectiles, and penetrator warheads. (See also "SG.")

For purposes of determining case fragment distances for intentional detonations, robust munitions are those that meet the definition above or meet the definition of fragmenting military munitions. (See also extremely heavy case munitions and fragmenting military munitions.)

<u>rock strength</u>. Designations (e.g., strong, moderately strong, or weak rock) providing a general classification of rock types.

<u>roll-on/roll-off (RORO)</u>. An AE movement that is essentially an extension of the basic transportation process involving the movement, without lifting, of AE-laden wheeled conveyances into or from a transporter (e.g., a barge), such that the conveyances remain in a continuous transportation mode through a transshipment point.

<u>RSP</u>. The portion of EOD procedures that involves the application of special disposal methods or tools to interrupt the functioning or otherwise defeat the firing train of UXO from triggering an unacceptable detonation.

<u>runway</u>. Any surface on land designated for aircraft takeoff and landing operations, or a designated lane of water for takeoff and landing operations of seaplanes.

<u>secondary explosives</u>. For the purposes of this document, secondary explosives are generally less sensitive to initiation than primary explosives and are typically used in booster and main charge applications. A severe shock is usually required to trigger a reaction. Examples are TNT, RDX or cyclonite, cyclotetramethylene-tetranitramine (HMX) (also known as octogen), and tetryl.

<u>secondary fragment</u>. Fragments produced by the impact of primary fragments or airblast into surrounding structures, AE, or earth.

<u>Secretarial exemptions or certifications</u>. A written authorization granted by the Secretary of a Military Department for strategic or other compelling reasons that permits long-term noncompliance with a mandatory requirement of DoD explosives safety criteria.

<u>secure explosives holding area</u>. Defined in chapter 205 of Defense Transportation Regulation 4500.9-R (Reference (i)).

secure nonexplosives holding area. Defined in chapter 205 of Reference (i).

service magazine. A building of an operating line used for the intermediate storage of AE.

SG

A category used to describe the susceptibility of HD 1.1 and HD 1.2 military munitions to sympathetic detonation (SD) for the purpose of storage within a high performance magazine (HPM), or where ARMCO, Inc., revetments or substantial dividing walls are used to reduce MCE. Each HD 1.1 and HD 1.2 military munition is designated, based on its physical attributes, into one of five SGs, which can be found in the JHCS; directed energy weapons are further identified by assigning the suffix "D" following the SG designation. The SGs are:

- SG 1 robust munitions. (See robust munitions.)
- SG 2 non-robust munitions. (See non-robust munitions.)
- <u>SG 3 fragmenting military munitions</u>. (See fragmenting military munitions.)
- <u>SG 4 CBU weapons</u>. (See CBU military munitions.)
- $\underline{SG\ 5} \underline{SD\ sensitive\ military\ munitions}}$. Munitions for which HPM non-propagation walls are not effective. Military munitions are assigned to SG 5 when either very sensitive to propagation or the sensitivity has not been determined.

For purposes of determining case fragment distances for intentional detonations, SG 1 items will be either robust or extremely heavy case munitions; SG 3 items are considered robust munitions; and SG 2, SG 4, and SG 5 military munitions are considered non-robust munitions.

shared launch facility. Any space or orbital launch facility supporting both DoD and non-DoD launch services and operations, as determined by the DoD Component involved or by mutual agreement when multiple DoD Components are involved.

ship or barge units. Combination of AE ships (including submarines at berth), barges, or piers or wharves not separated by required IMD.

<u>sideflash</u>. The phenomenon where lightning current will are through a non-conductive medium in order to attach to other objects. An electrical spark caused by differences of potential that

occurs between conductive metal bodies or between such metal bodies and a component of the LPS or earth electrode system.

<u>single-chamber storage site</u>. An excavated chamber with its own access to the natural ground surface that is not connected to any other storage chamber.

<u>small arms ammunition</u>. Ammunition, without projectiles that contain explosives (other than tracers), that is .50 caliber or smaller, or for shotguns.

source emission limits. The amount of toxic chemical agent that may be released at a particular point that allows for natural dilution, ventilation, and meteorological conditions.

<u>spall</u>. The material broken loose from any surface of an acceptor chamber or cell by a shock wave transmitted through the wall. Spall is also used to describe this process.

<u>standoff distance</u>. Minimum separation required between a wall or barrier and the edge of a stack of AE.

<u>static missile battery</u>. Deployed ground-based missiles meant to be employed in a non-mobile mission for offensive or defensive purposes.

<u>static test stand</u>. Locations where liquid energetic engines or solid propellant motors are tested in place.

<u>strike termination device or system</u>. A component or feature of an LPS intended to intercept lightning strikes. They may include overhead wires or grids, air terminals, or a building's grounded structural elements.

<u>support facilities</u>. Facilities that support AE operations (e.g., field offices, AE support equipment maintenance, forklift charging stations, dunnage storage, or inert storage buildings).

<u>surge suppression or protection</u>. The attenuation, suppression, or diversion of lightning-induced electrical energy to ground.

<u>suspect truck and railcar holding areas</u>. A designated location for placing motor vehicles or railcars either containing AE that are suspected of being in a hazardous condition or motor vehicles or railcars that may be in a condition that is hazardous to the AE.

sympathetic detonation (SD). The detonation of AE produced by the detonation of adjacent AE.

<u>tactical facilities</u>. Prepared locations with an assigned combat mission (e.g., missile launch facilities, alert aircraft parking areas, or fixed gun positions).

<u>taxiway</u>. Any surface designated as such in the basic airfield clearance criteria specified by a DoD Component publication or Federal Aviation Regulation.

<u>team separation distance</u>. The distance that munitions response teams must be separated from each other during munitions response activities involving intrusive operations.

technology-aided surface removal. A removal of UXO, DMM, or CWM on the surface (i.e., the top of the soil layer) only, in which the detection process is primarily performed visually, but is augmented by technology aids (e.g., hand-held magnetometers or metal detectors) because vegetation, the weathering of UXO, DMM, or CWM, or other factors make visual detection difficult.

<u>time critical removal action</u>. Generally, removal actions where, based on the site evaluation, a determination is made that a removal is appropriate, and that fewer than 6 months exists before onsite removal activity must begin.

TNT equivalence. See equivalent explosive weight.

toxic chemical agent. A substance intended for military use with lethal or incapacitating effects on personnel through its chemical properties. Excluded from toxic chemical agents for purposes of this document are riot control agents, chemical herbicides, smoke- and flame-producing items, and individual dissociated components of toxic chemical agent munitions.

toxic chemical agent accident. Any unintentional or uncontrolled release of a toxic chemical agent when:

Reportable damage occurs to property from contamination, or costs are incurred for decontamination.

Individuals exhibit physiological symptoms of toxic chemical agent exposure.

The toxic chemical agent quantity released to the atmosphere is such that a serious potential for exposure is created by exceeding the applicable AEL for unprotected workers or the general public or property.

toxic chemical agent MCE. The hypothesized maximum quantity of toxic chemical agent that could be accidentally released from AE without explosive contribution, bulk container, or process as a result of a single unintended, unplanned, or accidental occurrence. It must be realistic with a reasonable probability of occurrence.

toxic chemical munitions. Defined in section 266.201 of Reference (d) and section 1521(j)(1) of title 50, U.S.C. (Reference (j)).

<u>Ufer ground</u>. An earth electrode system that consists of solid conductors encased along the bottom of a concrete foundation footing or floor and is in direct contact with earth.

<u>underground storage facility</u>. May consist of a single chamber or a series of connected chambers and other protective construction features. The chambers may be either excavated or natural geological cavities.

<u>United States</u>. The 50 States, the District of Columbia, the Commonwealth of Puerto Rico, the U.S. Virgin Islands, Guam, American Samoa, and the Commonwealth of the Northern Mariana Islands, Johnston Atoll, Kingman Reef, Midway Island, Nassau Island, Palmyra Island, Wake Island, and any other territory or possession over which the United States has jurisdiction, and associated navigable waters, contiguous zones, and ocean waters of which the natural resources are under the exclusive management authority of the United States.

<u>UXO</u>. Defined in section 101(e)(5) of Reference (e).

<u>UXO-qualified personnel</u>. Personnel who have performed successfully in military EOD positions, or are qualified to perform in the following Department of Labor, Service Contract Act, Directory of Occupations, contractor positions: UXO Technician II, UXO Technician III, UXO Safety Officer, UXO Quality Control Specialist, or Senior UXO Supervisor.

<u>UXO technicians</u>. Personnel who are qualified for and filling Department of Labor, Service Contract Act, Directory of Occupations, contractor positions of UXO Technician I, UXO Technician II, and UXO Technician III.

<u>vent</u>. Expose any internal cavities of MPPEH, to include training or practice munitions (e.g., concrete bombs), using DDESB or DoD Component-approved procedures, to confirm that an explosive hazard is not present.

<u>vulnerable construction</u>. Buildings of vulnerable construction (e.g., schools, high-rise buildings, restaurants, large warehouse-type retail stores) of which there are three main types:

Buildings of curtain wall construction that have four stories or more and are constructed with external non-load bearing panels on a separate sub-frame that are supported off the structural frame or floors for the full height of the building.

Buildings of largely glass construction that have four stories or more and have at least 50 percent of their wall areas glazed.

Any large building that employs non-load-bearing cladding panels.

<u>waiver</u>. A written authorization granted by the proper authority within a DoD Component for strategic or other compelling reasons that permits a temporary deviation from a mandatory requirement of DoD explosives safety criteria.

waste military munition. Defined in part 266.202 of Reference (d).

wharf. A landing place or platform built into the water or along the shore for the berthing of vessels.

wharf yard. An AE area close to a pier or wharf where railcars or trucks are temporarily held in support of pier or wharf operations.

wholly inert. Those munitions (e.g., dummy) or munitions components (e.g., ogive, rotating band, adapter, lifting plugs) that have never contained reactive materials (i.e., explosives, chemical agents, or chemicals, such as pyrophoric chemicals). Once an inert item is employed as a component of a military munition, it may no longer be considered wholly inert.

<u>wingwall</u>. A wall located on either side of an ECM's headwall. It may slope to the ground or may join a wingwall from an adjacent ECM. It may be monolithic (of single construction) or separated by expansion joints from the headwall. The purpose of a wingwall is to retain the earth fill along the side slope of an ECM.

<u>with its means of initiation</u>. An AE item with its normal initiating device, such as a detonator or detonating fuze, assembled to it or packed with it, and this device is considered to present a significant risk during storage and transport, but not one great enough to be unacceptable.

without means of initiation. An AE item without its normal initiating device assembled to it or packed with it. The term also applies to an AE item packed with its initiating device, provided the device is packed so as to eliminate the risk of causing detonation of the AE item in the event of accidental functioning of the initiating device. In addition, the term applies to an AE item assembled with its initiating device, provided there are protective features such that the initiating device is very unlikely to cause detonation of the AE item under conditions that are associated with storage and transport. For hazard classification purposes, a means of initiation that possesses two independent effective protective features is not considered to present a significant risk of causing the detonation of an AE item under conditions associated with storage and transport.

zone of protection. The space beneath the LPS that is substantially immune to direct lightning.